ᓄᓇᕗᑦ

ᐊᖏᖅᑲᑎᒌᖕᓂᒃᑯᑦ ᐱᓕᕆᑎᑦᑎᓂᐅᔪᓄᑦ ᖃᓄᐃᓕᐅᕐᓂᖏᓐᓂᑦ ᐅᓂᒃᑳᖅ

ᐊᕐᑭᒃᓱᖅᑕᐅᔪᖅ
ᓄᓇᕗᒻᒥ ᓴᕿᒻᒪᒃᑯᓐᓂᒃ ᐱᔭᕇᓯᕋᖅᑎᒃᑯᑦ
Nunalingni Kavamatkunnilu Pivikhaqautikkut
Department of Community and Government Services
Ministère des Services communautaires et gouvernementaux

ᑮᓇᐅᔭᓕᕆᓂᒃᑯᑦ ᐅᑭᐅᖅ 2014/15

ᐃᓗᓕᖕᒋᑦ

ᐱᔾᔪᑎᖓ 3
ᑕᒪᐃᖕᓂᑦ ᕿᒥᕐᕈᓂᖅ 3
ᐊᑐᖅᑕᐅᖕᒋᑦᑐᑦ 5
ᐊᑕᐅᓯᑐᐊᖅ ᐱᑖᕐᕕᐅᔪᓐᓇᕐᑐᑦ ᐊᖏᖃᑎᒌᖕᓂᒃᑯᑦ ᐱᓕᕆᑎᑕᐅᖃᑦᑕᕐᓂᖏᓐᓂ ᕿᒥᕐᕈᓂᖅ 5
ᐱᔪᒪᔭᐅᓯᒪᔪᑦ 6
ᐱᒋᐊᕈᑎ 6
ᐅᓂᒃᑳᓕᐊᓂᑦ ᕿᒥᕐᕈᐊᕐᓂᖅ 6
ᓇᐃᓈᖅᓯᒪᔪᑦ ᐅᓂᒃᑳᑦ 8
1. ᑕᒪᐃᑕ ᐊᖏᖃᑎᒌᖕᓂᒃᑯᑦ ᐱᓕᕆᑎᑎᓂᐅᔪᑦ 8
2. ᖃᓄᐃᑦᑑᓂᖏᑦ ᐊᖏᖃᑎᒌᖕᓂᒃᑯᑦ ᐱᓕᕆᑎᑦᑎᓂᐅᔪᑦ 14
3. ᐊᖏᖃᑎᒌᖕᓂᒃᑯᑦ ᐱᓕᕆᑎᑦᑎᔾᔪᑎᑦ 31
4. ᐊᖏᖃᑎᒌᖕᓂᒃᑯᑦ ᐱᓕᕆᑎᑦᑎᓂᖅ ᓇᖕᒥᓂᕆᔭᐅᔪᓂ ᓄᓇᓕᖕᓂ 45
5. ᐆᒃᑐᕈᑎᒋᔭᐅᓯᒪᔪᑦ 49
6. ᐃᓄᖕᓂᑦ ᓴᓇᑎᑦᑎᓂᖅ 51
7. ᓄᓇᕗᒻᒥ ᓇᖕᒥᓂᖃᖅᑐᓂᑦ ᐃᑲᔫᑎᒃᑯᑦ ᐋᕿᒋᐊᕐᓂᐅᔪᑦ 52
8. ᐊᕐᕌᒍ ᖄᖏᖅᑐᒧᑦ ᐊᔾᔨᒌᖕᓂᖏᓐᓂᖏᑦ ᖃᐅᔨᓴᕐᓂᖅ 54

ᐃᓕᔭᐅᓯᒪᔪᖅ 1: ᑕᐃᒍᓲᑦ ᐊᒻᒪ ᐅᖃᐅᓯᑦ ᑐᑭᖏᑦ 56

ᐱᔪᑎᖓ

ᑖᓐᓇ ᑎᑎᖅᑲᖅ ᐱᔪᑎᖅᑲᖅᑐᖅ ᐃᑲᔪᖅᑐᕐᓂᕐᒥ ᐅᐊᕐᓇᕐᓂᖓᓂᑦ ᐊᒻᒪ ᑕᑯᒃᓴᐅᑦᑎᐊᕐᓂᖓᓂ ᓄᓇᕗᑦ ᒐᕙᒪᖕᒐᑕ ᐊᖏᑦᑎᑦᑎᓂᕐᒥ ᐊᒻᒪ ᑎᒍᓯᓂᕐᒥ ᐊᑐᕐᓂᓇᑦᑕᖏᓐᓂᑦ ᐊᕐᕌᒍᑕᒦᑦ ᐅᓂᒃᑳᓕᐅᕐᓂᒃᑯᑦ.

ᑕᒪᐃᓐᓂ ᕿᒥᕐᕈᓂᖅ

ᒪᑯᐊ ᐅᔾᔨᕐᓇᕐᓂᐅᔪᑦ ᐅᓂᒃᑳᕋᓛᑦ ᑲᑎᖅᓯᖅᑕᐅᓯᒪᔪᓂᑦ ᓇᓗᓇᐃᔭᐃᔾᔪᑎᑦ ᖃᐅᔨᓴᕐᓂᐅᔪᒧᑦ ᑮᓇᐅᔭᓕᓇᓂᒃᑯ ᐊᕐᕌᒍᒧ 2014/2015.

- ᓇᓗᓇᐃᔭᐅᑎᑎᒍᑦ ᐊᕐᕌᒍᓂ 10-ᓂ ᑲᑎᕐᓯᐃᒐᕐᓂ ᐱᓯᒪᓕᕐᐳᒍ ᖃᐅᔨᓴᕈᑕᐅᔪᓐᓇᖅᑐᓂ ᑲᑎᖅᓯᖅᓯᒪᔭᕐᑎᓐᓂᑦ ᐊᔾᔨᐅᔪᓂᑦ ᓇᓗᓇᐃᔭᐅᑎᓂ.
- ᑲᑎᕐᓗᒋᑦ ᐊᑭᖓ ᐊᖏᖅᑲᑎᑦᑎᓂᒃᑯ ᐱᓕᕆᑎᑦᑎᓂᐅᔪᑦ ᑐᓂᔭᐅᓚᐅᕐᑐᑦ ᓄᓇᕗᑦ ᒐᕙᒪᒃᑯᓐᓂ ᒥᒃᓵᒋᐊᖅᐸᕐᓕᖅᓯᒪᓚᐅᕐᐳᑦ 18%-ᒥᑦ 2013/14-ᒥ 2014/15-ᒧ. ᖃᔅᓯᐅᓂᖏ ᐱᓕᕆᑎᑦᑎᓂᐅᔪᑦ ᑐᓂᔭᐅᓯᒪᔪᑦ ᓄᓇᕗᒻᒥ ᓇᖏᓂᐅᔪᓄᑦ ᒥᒃᓵᒋᐊᖅᐳᖅ 10%-ᒥᑦ 4% -ᒧᑦ ᑲᑎᓯᒪᓕᒫᖅᓗᑎ ᐊᑭᖏᑦᑎᒍᑦ ᐊᒻᒪ ᐱᓕᕆᑎᑦᑎᓂᐅᔪᑦ ᑐᓂᔭᐅᓂᑯ ᐃᓄᐃᑦ ᓇᖏᓂᖏᓐ ᒥᒃᓵᒋᐊᕐᐳᖅ 8%ᒥ. ᐊᖏᖅᑲᑎᑦᑎᓂᒃᑯᑦ ᐱᓕᕆᑎᑦᑎᓂᐅᔪᑦ ᐊᓯᖏᓐ ᐱᓕᕆᕝᕕᖕ ᐊᖏᓕᒋᐊᕐᐳᑦ 14%-ᒥ.

- ᐊᖏᖅᑲᑎᑦᑎᓂᒃᑯ ᐱᓕᕆᑎᑦᑎᓂᐅᔪᑦ ᐊᑭᖏᑦᑎᒍᑦ ᐃᓄᖕᓂ ᓇᒥᓂᓇᔭᐅᔪᓄᑦ ᒥᒃᓵᒋᐊᓚᐅᕐᐳᑦ 34%ᒥ, ᐊᑭᖏᑦᑎᒍᑦ ᓄᓇᕗᑦᒥ ᓇᖏᓂᓇᔭᐅᔪᑦ ᒥᒃᓵᒋᐊᓚᐅᕐᐳᑦ 68%ᒥ ᐊᒻᒪᓗ ᐊᑭᖏᑦᑎᒍᑦ ᐊᓯᖏᓐ ᐊᖏᓕᒋᐊᖅᓗᓂ 5%ᒥ.
- ᐅᓄᕐᓂᖏᑦᑎᒍᑦ ᐊᖏᖅᑲᑎᑦᑎᓂᒃᑯ ᐱᓕᕆᑎᑦᑎᓂᐅᔪᑦ ᑐᓐᓂᕐᒍᑎᐅᓯᒪᔪᑦ ᖁᕝᕙᕆᐊᕐᐳᑦ 4.9%ᒥ 2013/14-ᒥ 2014/15-ᒧ.
- ᐅᔾᔨᓇᓴᐊᖃᖅᐳᓯ ᐊᒥᓱᑦ ᐱᓕᕆᕝᕕᐅᔪᑦ ᑕᒪᐃᓐᓂ ᓇᓗᓇᐃᕐᓯᒪᖕᒪᑕ ᐃᓄᖕᓄ ᓇᒥᓂᓇᔭᐅᓂᕐᖅᓗᑎᒃ ᐊᒻᒪ ᓄᓇᕗᒻᒥ ᐱᓕᕆᕝᕕᐅᓂᕐᖅᓗᑎᒃ. ᑕᐃᒪᐃᓐᓂᖓᓄᑦ ᐆᒧᖓ ᐅᓂᒃᑳᕐᒧ, ᑲᒻᐸᓂᐅᔪᑦ ᓇᓗᓇᐃᕐᓯᒪᔪᑦ ᑕᒪᐃᓐᓂ ᓇᓗᓇᐃᖅᑕᐅᓯᒪᖕᑦ ᐃᓄᖕᓄᑦ ᐱᒋᔭᐅᓂᕐᖅᓗᒋᑦ.
- ᖃᔅᓯᐅᓂᖏᑦᑎᒍᑦ ᐱᓕᕆᑎᑦᑎᓂᐅᔪᑦ ᑐᓂᔭᐅᔪᑦ ᐃᓄᐃᑦ ᓇᒥᓂᓇᔭᖏᓐᓄᑦ ᐊᖏᓕᒋᐊᕐᑐᖅ 1%ᒥ, ᐊᒻᒪᓗ ᖃᔅᓯᐅᓂᖏᑦᑎᒍᑦ ᑐᓂᔭᐅᔪᑦ ᓄᓇᕗᑦᒥ ᓇᒥᓂᓇᔭᐅᔪᓄ ᐊᖏᓕᒋᐊᖅᐳᖅ 12%ᒥ ᐊᒻᒪ ᑲᑎᓯᒪᓕᒫᖅᑎᒃ ᖃᔅᓯᐅᓂᖏᑦᑎᒍᑦ ᑐᓂᔭᐅᔪᑦ ᐊᓯᖏᓐ ᐊᖏᓕᒋᐊᖅᓗᓂ 6.4%ᒥ.
- ᐊᖏᓂᓇᔭᐅᓂᖏᑦᑎᒍᑦ ᐱᓕᕆᑎᑦᑎᓂᐅᔪᑦ ᐊᖏᕈᑎᑎᒍᑦ ᐊᖏᓕᒋᐊᕐᐳ 4.9%ᒥ, ᑕᒪᓐᓇᓕ ᐅᔾᔨᓇᕐᑐᖅ ᐃᒪᓐᓇ, ᐊᖏᓂᖏᑦᑎᒍᑦ ᐱᓕᕆᑎᑦᑎᓂᐅᔪᑦ ᑐᓂᔭᐅᔪᑦ ᐊᓯᖏᓐᓄᑦ ᐱᕈᖅᐹᓕᕋᓗᐊᖅᓗᓂ 6.4%ᒥ. ᐊᖏᓂᖏᑦᑎᒍᑦ ᑲᑎᓯᒪᓕᒫᑎᒃ ᐃᓄᐃᑦ ᐊᒻᒪ ᓄᓇᕗᑦ ᓇᒥᓂᖏ ᐊᖏᓕᒋᐊᕐᐳᑦ 1.8%ᒥ.
- ᐊᕐᕌᒍᓕᕐᑐᓂ 8-ᓂ, ᐅᓄᕐᓂᐅᔪᖅ ᐊᖏᖅᑲᑎᑦᑎᓂᒃᑯ ᐱᓕᕆᑎᑦᑎᓂᐅᔪᑦ ᑐᓂᔭᐅᓂᑯ ᐊᓯᖏᑦ ᐱᓕᕆᕝᕕᖕ ᑲᔪᓯᖅ ᐊᖏᓕᒋᐊᖏᕐᖅᓗᓂ. ᐊᕐᕌᒍ 8-ᓂ, ᐱᒋᐊᖅᓗᓂ 2007/08, ᐊᖏᓂᐅᔪᖅ ᐊᖏᖅᑲᑎᑦᑎᓂᒃᑯ ᐱᓕᕆᑎᑦᑎᓂᐅᔪᑦ ᐊᖏᓕᒋᐊᓚᐅᕐᐳᑦ 39%ᒥ ᐅᑯᐊᓕ ᐊᖏᓂᖓᒍ ᑐᓂᔭᐅᔪᑦ "ᐊᓯᖏᓐᓄ ᐊᖏᓕᒋᐊᕐᐳᑦ 72%ᒥ. ᐊᖏᓂᖓᒍ ᐃᓄᐃᑦ ᓇᒥᓂᖏᓐ ᐊᖏᓕᒋᐊᖅᐳᑦ 6%ᒥ ᐊᒻᒪ ᓄᓇᕗᑦ ᒥᒃᓵᒋᐊᖅᓗᓂ 42%ᒥ.
- ᐊᕐᕌᒍ 7-ᓂ, ᐱᒋᐊᖅᓗᓂ 2007/08-ᒥ, ᐊᑭᖏᑦᑎᒍᑦ ᐱᓕᕆᑎᑦᑎᓂᐅᔪᑦ ᐊᖏᓕᒋᐊᖅᓯᒪᔪᑦ 49%ᒥ ᐅᓇᓕ ᐊᑭᖏᑦᑎᒍᑦ ᑐᓂᔭᐅᔪᑦ "ᐊᓯᖏᓐᓄ" ᐊᖏᓕᒋᐊᖅᓗᓂ 57%ᒥ. ᐊᑭᖏᑦᑎᒍᑦ ᑐᓂᔭᐅᔪᑦ "ᐃᓄᐃᑦ ᓇᒥᓂᖏᓐ" ᐊᖏᓕᒋᐊᕐᓯᒪᔪᖅ 56%ᒥ. ᐃᓄᐃᑦ ᓇᒥᓂᖏ ᐃᓗᓕᐅᕐᓂᕐᒧ ᓄᓇᕗᒻᒥ ᐱᕈᖅᐸᓕᐊᒻᒪᓇᒃᐳ 60% ᐅᖓᑖᓂ ᐃᓗᓕᐅᕐᓂᕐᒧ ᐱᓕᕆᑎᑦᑎᓂᐅᔪᓂ ᑐᓂᔭᓯᒪᔪᑎᒃ. ᐱᕈᖅᐸᓕᐊᓂᖏᓐᓄᑦ ᐊᒻᒪ ᓴᖏᓂᖏᓐᓄ ᐃᓄᐃᑦ ᓇᒥᓂᖅ ᐃᓗᓕᐅᕐᓂᕐᒧ ᐱᓕᕆᕝᕕᖏ ᐱᕈᖅᐸᓕᐊᒍᑎᒋᒻᒪᓇᒃᐸᖓ ᐊᑭᖏᑦᑎᒍᑦ ᐱᓕᕆᑎᑦᑎᓂᐅᔪᓂᑦ ᐃᓄᐃᑦ ᓇᒥᓂᖅ ᐱᓕᕆᕝᕕᖏᓐᓂᑦ.
- ᐊᕐᕌᒍᓂ 7-ᓂ ᐃᖏᕐᕋᓂᐅᔪᖅ (2007/08ᒥᑦ 2013/14ᒧᑦ) ᓴᕿᔭᖅᑎᑦᑎᕗᖅ ᐃᓄᐃᑦ ᐊᒻᒪ ᓄᓇᕗᑦᒥ ᓇᒥᓂᓇᔭᐅᔪ ᑲᑎᓯᒪᔪᑎ ᓵᓚᒃᓴᕐᓯᒪᔪᑦ ᒫᓂ 40%ᓂ ᐊᖏᓂᖏᑦᑎᒍ ᐊᒻᒪ 46%ᒥ ᐊᑭᖏᑦᑎᒍ ᑕᒪᐃᓐᓂ ᐱᓕᕆᑎᑦᑎᓂᐅᔪᑦᑎᒍᑦ ᑮᓇᐅᔭᐃᑦ ᐊᒻᒪ ᐊᓯᖏ ᓵᓚᒃᓴᖅᓯᒪᔪᑎ 60%ᒥ ᐊᖏᓂᖏᑦᑎᒍᑦ ᐊᒻᒪ 54%ᒥ ᐊᑭᖏᑦᑎᒍᑦ. ᑭᓯᐊᓂ 2014/15ᒥᑦ ᓇᐃᓴᐅᑏᑦ ᓴᕿᑎᑦᑎᓯᒪᔪᑦ ᑕᒪᓐᓇ ᐃᖏᕐᕋᓂᐅᔪᖅ ᐊᓯᖑᕐᓂᖓᓂᑦ. 2014/15ᒥ, ᐃᓄᐃᑦ ᐊᒻᒪ ᓄᓇᕗᑦᒥ ᓇᒥᓂᓇᔭᐅᔪᑦ ᑲᑎᓗᑎᒃ ᓵᓚᖅᓯᒪᓂᖏᓐᓂᑦ 31%ᒥ ᐊᖏᓂᖏᑦᑎᒍᑦ ᐊᒻᒪ 36%ᒥ ᐊᑭᖏᑦᑎᒍᑦ ᐱᓕᕆᑎᑦᑎᓂᒃᑯᑦ ᐊᒻᒪ ᐊᓯᖏᑦ ᓵᓚᖅᓯᒪᓕᒫᑎᒃ 68%ᒥ ᐊᖏᓂᖏᑦᑎᒍᑦ ᐊᒻᒪ 64% ᐊᑭᖏᑦᑎᒍᑦ.
- ᐅᓄᕐᓂᓴᐅᔪᑦ ᐊᑭᖏᑦᑎᒍᑦ ᐊᒻᒪ ᐊᖏᓂᖏᑦᑎᒍ ᐱᓕᕆᑎᑦᑎᓂᐅᔪᓂ ᐊᕕᒃᑐᕐᓯᒪᓂᒃᑯ ᒪᐅᓇ ᑎᑎᕋᐅᔭᕐᓂᖅ/ᓴᓇᓴᐊᓕᓕᓇᓂᖅ, ᖃᐅᔨᓴᕐᓂᕐᒥ ᐱᔨᑦᑎᕋᐅᑎᓕᓇᓂᖅ ᐊᒻᒪ ᐱᔨᑦᑎᕋᐅᑎᓄ ᐱᓕᕆᑎᑦᑎᓂᐅᔪᑦ ᑐᓂᔭᐅᓯᒪᔪᑦ ᐊᓯᖏᓐ (ᐃᓄᐃᑦ ᓄᓇᕗᑦᓗ ᐱᒋᖕᒋᑕᖏ) ᐱᓕᕆᕝᕕᐅᔪᑦ. ᐃᓄᐃᑦ ᐊᒻᒪ ᓄᓇᕗᑦ ᓇᒥᓂᖏ ᑐᓂᔭᐅᓂᕐᓴᐅᖃᑦᑕᖅᐳᑦ ᒪᑯᓂᖓ ᐊᖏᔪᓂ ᐊᒻᒪ ᒥᑦᑐᓂ ᐃᓗᓕᓇᓂᐅᔪᓂᑦ, ᖃᖓᑕᓲᓕᓇᓂᒃᑯ ᐊᒻᒪ ᓂᐅᕕᒋᓐᓇᐅᑎᓕᓇᓂᒃᑯᑦ.
- ᐃᓄᐃᑦ ᐊᒻᒪ ᓄᓇᕗᑦᒥ ᓇᒥᓂᓇᔭᐅᔪᑦ ᑲᑎᓯᒪᔪᑎᒃ (ᐊᕐᕌᒍᓄᑦ 8-ᓄ) ᓵᓚᖅᓯᒪᖃᑦᑕᖅᐳᑦ ᐊᖏᓂᖏᑦᑎᒍᑦ ᐱᓕᕆᑎᑦᑎᓂᐅᔪᓂ ᐅᑑᓇ ᒥᑦᑐᓂ ᐃᓗᓕᓇᓂᐅᔪᓂᑦ ᐊᒻᒪ ᓱᕋᓯᒪᑎᑦᑕᐃᓕᓂᕐᒧ ᐱᔨᑦᑎᕋᐅᑎᓂᒃ, ᖃᖓᑕᓲᓂ ᐊᑐᖅᑐᐊᕐᓂᒃᑯᑦ ᐊᒻᒪ ᐃᓗᓕᐅᕐᓂᐅᔪᑦ; ᐊᒻᒪᓗ ᒥᑭᓂᕐᓴᓂ ᐊᖏᓂᖏᑦᑎᒍᑦ ᐅᑯᓇᓂ ᑎᑎᕋᐅᔭᕐᓂᖅ/ᓴᓇᓴᐊᓕᓕᓇᓂᕐᒧ, ᐱᔨᑦᑎᕋᐅᑎᓕᓇᓂᕐᒧ ᐊᒻᒪ ᖃᐅᔨᓴᕐᓂᕐᒥ ᐱᔨᑦᑎᕋᐅᑎᓕᓇᓂᕐᒥ.

- ᑲᑎᑭᒻᒥᑎ ᐃᓄᐃᑦ ᐊᒻᒪ ᓄᓇᕗᑦ ᓇᒥᓂᕆᔭᖏ ᓵᑦᖃᕐᓂᕐᓴᐅᖃᑦᑕᖅᐳᑦ ᐱᓕᕆᑎᑦᑎᓂᕐᒥ ᐊᑭᖃᖅᑐᓂ $25,000 ᑐᖓᓃᑦᑐᓂᒃ. ᐊᑭᖏᑦᑎᒍᑦ ᐱᓕᕆᑎᑦᑎᓂᐅᔪᑦ ᐊᖏᒡᓕᒋᐊᖅᐸᓪᓕᐊᑎᓪᓗᒋᑦ ᐅᓄᕐᓂᖏᑦᑎᒍᑦ ᐱᓕᕆᑎᑦᑎᓂᐅᔪᑦ ᐅᑯᓄᖓ ᐃᓄᐃᑦ ᐊᒻᒪ ᓄᓇᕗᕐᒥ ᓇᒥᓂᕆᔭᐅᔪᓂ ᓵᑦᖃᕐᓂᖏ ᒥᒃᓵᕐᓕᐊᕗᑦ. ᐅᓇ ᐃᖏᕐᕋᕐᓕᐊᓂᖅ ᐊᔾᔨᒌᖃᑦᑕᐃᓐᓇᖅᐳᖅ ᐊᕐᕌᒍᓂ 8-ᓂ.
- ᑐᓂᔭᐅᖃᑦᑕᕐᓂᐅᔪᖅ ᐊᖏᓂᖏᑦᑎᒍᑦ ᐱᓕᕆᑎᑦᑎᓂᐅᔪᑦ ᓵᑦᔭᕈᑕᐅᓯᒪᔪᑦ ᐊᑭᖏᑦᑎᒎᖓᔪᓂ ᐊᔾᔨᒌᖏᓐᓇᐸᓪᓕᖅᐳᖅ ᐊᕐᕌᒍ ᑎᓴᒪᓂᑦ.

ᐸ= $25,000	50%
>$25,000-ᒥ ᐸ= $100,000	30%
>$100,000	20%

- 2014/15-ᒥ ᓇᓗᓇᐃᔭᑯᑎᐅᔪᑦ ᑲᔪᓰᓐᓇᕐᐳᑦ ᓴᕿᔭᖅᑎᑦᑎᓪᓗᑎᒃ ᐃᓄᐃᑦ ᐊᒻᒪ ᓄᓇᕗᑦ ᓇᒥᓂᕆᔨᖏᑦ ᐊᓂᒍᐃᑦᑎᐊᕐᓂᖅᓴᐅᖃᑦᑕᕐᓂᖏᓐᓂ ᓵᑦᖃᕐᓂᒃᑯ ᐱᓕᕆᑎᑦᑎᔾᔪᑎᐅᔪᓂ ᐊᑭᖃᖅᑐᓂᑦ $25,000 ᐃᓱᓕᖕᓂᑦ. ᐊᑭᖏᑦᑎᒍᑦ ᐱᓕᕆᑎᑦᑎᓂᐅᔪᑦ ᐊᖏᒡᓕᒋᐊᕐᐸᓪᓕᐊᑎᓪᓗᒋ, ᐃᓄᐃᑦ ᐊᒻᒪ ᓄᓇᕗᑦ ᓇᒥᓂᕆᔭᖏ ᒥᑭᓐᓂᕐᓴᐅᖃᑦᑕᖅᑐᑦ ᐳᓴᑦᑎᑎᒍᑦ ᐱᓕᕆᑎᑦᑎᓂᐅᔪᓂᑦ. ᐅᓇ ᑕᐃᒪᐃᔾᔪᑎᖃᓗᐊᕐᑐᖅ ᑐᓂᓯᓂᕐᒧᑦ ᐊᑐᐊᒐᖏᑦ ᓄᓇᕗᑦ ᒐᕙᒪᒃᑯ ᓇᓗᓇᐃᕐᓯᒪᓪᓕᕆᖓᒪᑕ ᒪᑯᐊ ᐱᕐᑯᑎᓄᑦ ᐊᒻᒪ ᐱᔾᔪᑎᕐᑐᐅᑎᓄᑦ ᓂᐅᕕᕈᑎᐅᔪᑦ ᐊᑭᖃᖅᑐᑦ $25,000 ᑐᖓᓂ ᓄᓇᓕᖕᓃᑦᑐᓄ ᑐᓂᔭᐅᖃᑦᑕᕐᓗᑎᒃ, ᓄᓇᕗᒻᒥᑦᑐᓂ, ᐱᖓᓱᓂ ᐅᖓᑖᓂᓪᓗᓐᓂ ᐱᑖᕐᕕᐅᔪᓐᓇᕐᑐᓂ ᐊᑭᑦᑐᕐᕋᐅᑎᔪᖃᕈᓐᓇᕈᓂ ᐊᒻᒪ ᐱᔭᐅᔪᒪᔪᓂ ᐱᕐᑯᑎᓂᒃ ᐱᔾᔪᑎᕐᑐᐅᑎᓂᒡᓗᓐᓂ ᐱᓕᕆᔪᓐᓇᕐᓗᑎᒃ.
- ᐃᓄᐃᑦ ᐊᒻᒪ ᓄᓇᕗᑦ ᓇᒥᓂᕆᔭᖏ ᓵᑦᖃᕐᓂᕐᓴᐅᖃᑦᑕᖅᐳᑦ ᖃᖓᑕᓲᑰᕈᑎᓄᑦ ᐊᒻᒪ ᒥᑭᑦᑐᓂ ᐃᒡᓗᓕᕆᓂᐅᔪᓂ ᒫᓂᑦᑐᓂᒃ ᐳ$25,000 ᐊᒻᒪ ᐸ$100,000 ᐊᑯᓐᓂᖓᓂᑦᑐᓂᑦ. ᑕᐃᒪᐃᖏᓐᓇᕐᖅ ᐊᕐᕌᒍ 8-ᓂ.
- ᐃᓄᐃᑦ ᐊᒻᒪ ᓄᓇᕗᑦ ᓇᒥᓂᕆᔭᖏ ᓵᑦᖃᕐᓂᕐᓴᐅᖃᑦᑕᖅᐳᑦ ᐊᑭᖏᔪᓂᑦ ᐊᒻᒪ ᒥᑭᑦᑐᓂᑦ ᐃᒡᓗᓕᐅᕐᓂᐅᔪᓂᑦ ᐅᑯᓂᖓᐅᖏᓐᓂᕐᓴᖅ ᖃᐅᔨᒋᐊᕐᓂᕐᒥᑦ ᐱᔾᔪᑎᕋᐅᑎᓄᑦ ᐊᒻᒪ ᑎᑎᕋᐅᔭᕐᓂᖅ/ᓴᓇᔭᕆᐊᓕᕆᓂᕐᓂᑦ ᐊᑭᖃᖅᑐᓂᑦ $100,000 ᐅᖓᑖᓂᑦᑐᓄᑦ. ᐅᓇ ᐊᕐᕌᒍᓂ 8-ᓂ ᑕᐃᒪᐃᖏᓐᓇᖅᑐᖅ.
- ᐊᑕᐅᓯᕐᒥ ᐱᑖᕐᕕᐅᕙᓂᒃᑯ ᐱᓕᕆᑎᑦᑎᓂᐅᔪᑦ ᐊᑭᑐᓂᕐᓴᐃᑦ ᑐᓂᔭᐅᖃᑦᑕᖅᐳᑦ ᐊᓯᖏᓐᓂᑦ (ᐃᓄᐃᑦ ᐊᒻᒪ ᓄᓇᕗᑦ ᐱᕐᑯᑎᖏᑦᑕᖏᓐᓂᑦ) ᐱᓕᕆᕈᕐᕕᐅᔪᓄᑦ. ᑕᒪᓐᓇᑦᑕᐅᖅ ᐊᕐᕌᒍ 8-ᓂ ᑕᐃᒪᐃᖏᓐᓇᕐᖅᑐᖅ.
- ᐅᓄᕐᓂᐅᔪᑦ ᐊᑭᑦᑐᕋᐅᑎᒍᑎᑦ ᐃᓄᐃᑦ ᐱᓕᕆᕈᖏᓐᓂᑦ (ᐃᓚᐅᖏᓗᓂ ᐱᕐᑯᑎᓂ ᑎᑭᓴᐃᓂᖅ) ᐊᖏᒡᓕᒋᐊᖅᓯᒪᔾᑦ 52%ᒥ 2008/09-ᒥ 2009/2010-ᒧ. 2010/11-ᒥ, ᐃᓄᐃᑦ ᓇᒥᓂᕆᔭᐅᓂ ᐃᓚᐅᓯᒪᓂᖅᓴᐅᖃᖏᓐᓂᕐᐳᑦ 11%ᒥ. 2011/12-ᒥ ᑕᑯᓯᒪᔾᔪᑦ ᐊᖏᒡᓕᒋᐊᖅᓯᒪᒻᒪᓇᒃᑐᒥ 35%ᒥ ᐱᔾᔪᑎᐅᓚᓱᒃᓯᒪᔪᓂ ᐃᓄᐃᑦ ᓇᒥᓂᕆᔭᖏᓐᓂᑦ. 2009/10-ᒥ 2011/12-ᒧ ᑕᑯᓯᒪᔾᔪᑦ 50%ᒥ ᐊᖏᒡᓕᒋᐊᖅᓯᒪᔪᓂ ᐃᓄᐃᑦ ᓇᒥᓂᕆᔭᖏᓐᓂᑦ ᐱᔾᔪᑎᐅᓚᓱᖕᓂᑯᓂᑦ. ᑭᓯᐊᓂᓕ, ᐅᓂᕐᓂᐅᔪᑦ ᐱᔾᔪᑎᐅᓚᓱᒃᑐᑦ ᐃᓄᐃᑦ ᓇᒥᓂᕆᔭᖏᓐᓂ 2012/13-ᒥ ᒥᒃᓵᕐᒋᐊᖅᓯᒪᓚᐅᕐᐳᖅ 36%ᒥ. ᑕᒪᓐᓇ ᐅᔾᔨᕐᓇᓗᐊᕐᑐᖅ ᑕᐅᑐᒃᓗᒋ ᐊᔾᔨᒌᖏᓐᓂᐅᔪᓂᑦ ᐊᕐᕌᒍᓂᑦ ᐱᖓᓱᓂᑦ. 2013/14-ᒥ ᐃᓄᐃᑦ ᓇᒥᓂᕆᔭᖏᑦᑕ ᐱᔾᔪᑎᒋᓚᓱᒃᑕᖏ ᐊᖏᒡᓕᒋᐊᓚᐅᕐᑐᑦ 34%ᒥ ᐅᑭᓂ 2012/13 ᐊᕐᕌᒍᒥ ᑭᓯᐊᓂᓕ ᒥᑭᓐᓂᕐᓴᐅᓪᓗᑎᒃ ᓱᓕ 14%ᒥ 2011/12-ᖑᓚᐅᕐᑐᒥᑦ. 2013/14-ᒥ 2014/15-ᒧ, ᐃᓄᐃᑦ ᓇᒥᓂᕆᔭᖏᑦ ᑐᓂᓯᖃᑦᑕᕐᓂᖏᑦ ᖁᑭᕆᐊᖃᖅᑐᖅᐳᑦ 7.7%-ᒥ.
- ᐃᓄᐃᑦ ᐊᒻᒪ ᓄᓇᕗᑦ ᓇᒥᓂᕆᔭᖏᑦ (ᐱᓗᐊᕐᑐᒥ ᐃᓄᐃᑦ ᓇᒥᓂᕆᔭᖏ) ᓵᑦᖃᕐᓂᕐᓴᐅᓯᒪᔾᑦ ᐳᓴᑦᑎᑎᒍᑦ ᐱᓕᕆᑎᑦᑎᓂᐅᔪᑦ ᐱᕐᑯᑏᑦ ᐃᓚᐅᔭᕋᖓᒥ ᐱᓕᕆᑎᑦᑎᓂᕐᒧᑦ ᓇᓗᓇᐃᔭᑯᑎᓂ. ᐃᓄᐃᑦ ᐊᒻᒪ ᓄᓇᕗᑦ ᓇᒥᓂᕆᔭᖏ ᐱᒡᔪᓴᐅᑎᓂᖅᓴᐅᔪᓐᓇᕐᒪᑕ ᐱᕐᑯᑎᓂᑦ ᐱᓕᕆᑎᑦᑎᓂᒃᑯ ᒪᑯᑎᒎᓇᐅᖏᓐᓂᕐᓴᖅ ᐱᔾᔪᑎᕋᐅᑎᓂ ᐱᓕᕆᑎᑦᑎᓂᐅᔪᓄᑦ. ᐊᕐᕌᒍ 8-ᓄ ᑕᐃᒪᐃᖏᓐᓇᖅᑐᖅ. ᐅᓇ ᐅᓂᒃᑳᖅ ᖃᐅᔨᓇᓱᒍᑎᐅᖏᑦᑐᖅ ᐊᑭᖏᑦᑎᒎᖓᔪᓂ ᐱᓕᕆᑎᑦᑎᓂᒥ ᑐᓂᔭᐅᓯᒪᔪᓂ ᐃᓄᐃᑦ ᓇᒥᓂᕆᔭᖏᓐᓂᑦ, ᓄᓇᕗᑦ ᐊᒻᒪ ᐊᓯᖏᓐᓂᑦ. ᑕᐅᑐᒃᓯᒪᑐᐃᓐᓇᕐᒪᑦ ᐊᖏᓂᖏᑦᑎᒎᖓᔪᓂ.
- ᐅᓄᕐᓂᐅᔪᑦ ᐃᓄᐃᑦ ᓇᒥᓂᕆᔭᖏ ᑭᐅᖃᑦᑕᖅᑐᑦ ᐊᑭᑦᑐᕋᐅᑎᒍᑎᓂ ᒪᑯᓂᖓ ᐃᓚᐅᓂᕆᓂᕐᒧᑦ (ᑮᓇᐅᔭᖅᑐᔪᓂ ᐱᓕᕆᐊᓄᑦ) ᓱᓕ ᖁᕐᕋᓯᒃᑐᒦᑉᐳᖅ 2014/15-ᒥ. ᐅᓇ ᓇᓗᓇᐃᕐᓯᒪᔪᖅ ᓇᓕᒧᑏᖏᓐᓇᕐᓂᕐᒥ ᐃᓄᐃᑦ ᓇᒥᓂᕆᔭᖏᑦ ᐱᓇᓱᐊᖃᑕᐅᕙᓂᖏᓐᓂ ᑕᒪᐅᓈᖓᔪᓂᑦ. ᐊᑭᑦᑐᕋᐅᑎᐅᔪᑦ ᐃᓄᐃᑦ ᓇᒥᓂᕆᔭᖏᓐᓂ ᒥᑭᑦᑐᓄᑦ ᐃᓚᓗᓕᕆᓂᕐᒧᖓᔪᓄᑦ ᐊᒻᒪ ᓱᕋᒃᓯᒪᔪᓕᕆᓂᕐᒧ ᐱᔾᔪᑎᕋᐅᑎᓄᑦ ᓱᓕ ᖁᑦᑎᒃᑐᒦᑉᐳᖅ.

ᓄᓇᕗᒻᒥ ᓇᒥᓂᖅᑐᓂᒃ ᐃᑲᔫᑎ ᐊᑐᐊᖓᕐᒥ ᖃᐅᔨᕐᓂᖅ:

- ᐅᓄᕐᓂᐅᔪᑦ ᐱᓕᕆᑎᑦᑎᓂᐅᔪᑦ ᑐᓐᓂᕐᑯᑕᐅᓯᒪᔪᑦ ᐅᓇ ᐱᔾᔪᑎᐅᓪᓗᓂ ᓄᓇᕗᒻᒥ ᓇᒥᓂᖅᑐᓂᒃ ᐃᑲᔫᑎᑎᒍᑦ ᐊᑭᑦᑐᕋᐅᑎᓂᕐᒧ ᐋᕿᒋᐊᕈᑎᐅᔪᑦ ᓱᓕ ᐊᑦᑎᒃᑐᕐᒦᑉᐳ.
- ᕿᒥᕐᕈᐊᖅᓗᒋᑦ ᐱᓕᕆᑎᑦᑎᓂᐅᔪᑦ ᐃᓚᐅᓪᓗᑎᒃ ᐱᕐᑯᑎᓄᑦ ᐊᒻᒪ ᐱᓕᕆᑎᑦᑎᓂᐅᔪᑦ ᐱᔾᔪᑎᐅᓪᓗᓂ ᓄᓇᕗᒻᒥ ᓇᒥᓂᖅᑐᓂᒃ ᐃᑲᔫᑎᑦ ᐊᑐᐊᖓᖅᑎᒍᑦ ᓇᓗᓇᐃᕐᓯᒪᔾᖅ ᐃᒻᒪᓐᓇ:

ᐊᕐᕌᒍᒧ	ᐅᓄᕐᓂᖏ ᐱᓕᕆᑎᑦᑎᓂᐅᔪᑦ	% ᑲᑎᑭᒻᒥᑎᒃ	ᐊᑭᖏᑦᑎᒍᑦ ᐱᓕᕆᓂᐅᔪᑦ	ᐊᑭᓕᐅᑎᐅᒃᑲᓐᓂᕆᐊᓖ ᓄᓇᕗᑦ ᒐᕙᒪᒃᑯᓐᓂᑦ
2014/15	55	2.8%	$ 6,832,142	$ 183,438
2013/14	41	2.1%	$ 2,302,040	$ 76,958
2012/13	41	2.3%	$ 2,180,163	$ 89,505
2011/12	68	3.6%	$22,919,133	$ 616,615
2010/11	57	3.1%	$11,028,315	$ 166,108
2009/10	59	3.3%	$23,976,383	$2,055,354

ᐊᑭᖃᕐᓂᐅᔪᖅ ᐊᑐᓕᖅᑎᑦᑎᓂᕐᒥ ᐆᒥᖓ ᓄᓇᕗᒻᒥ ᓇᒥᓂᖃᖅᑐᓂᒃ ᐃᑲᔫᑎ ᐊᑐᐊᒐᕐᒥ

ᓇᓗᓇᐃᒃᑯᑎᐅᔪᖅ ᖁᓛᓂ ᓇᓗᓇᐃᕐᓯᓯᒪᕗᖅ ᐊᕐᕌᒍ 2014/15-ᒥ, 55-ᖓᓚᐅᕐᓂᖏᓐᓂᑦ ᐱᓕᕆᑦᑎᓂᐅᔪᑦ ᐊᒃᑐᖅᑕᐅᓯᒪᓂᑯᑦ ᓄᓇᕗᒻᒥ ᓇᒥᓂᖃᖅᑐᓂᒃ ᐃᑲᔫᑎᑦ ᐊᑐᐊᒐᕐᒧ. ᑐᑭᖃᖅᐳ 55 ᐱᓕᕆᑦᑎᓂᐅᔪᑦ ᑐᓂᖅᑯᑕᐅᒐᔭᓚᐅᕐᑐᑦ ᐊᓯᖏᓐᓂᑦ ᐱᓕᕆᖃᖅᐸᒃᑐᓄᑦ ᓄᓇᕗᒻᒥ ᓇᒥᓂᖃᖅᑐᓂᒃ ᐃᑲᔫᑎᑦ ᐊᑐᐊᒐᖅ ᐊᑐᓚᐅᖏᒃᑯᓂ. ᐊᑭᓕᐅᑎᐅᒃᑲᖕᓂᕆᐊᖃᖅᓂᑯ ᐊᑐᐊᒐᕐᒧ ᓄᓇᕗᑦ ᒐᕙᒪᖕᓇ 2014/15-ᒥ $183,438-ᖓᓚᐅᕐᑐᖅ. ᐊᑭᓕᐅᑎᐅᒃᑲᖕᓂᕆᐊᖃᖅᑐᖅ ᓇᓗᓇᐃᕐᓯᓯᒪᕗᖅ ᐊᑭᓕᐅᑎᐅᒃᑲᖕᓂᕆᐊᖃᖅᑐᖅ ᓄᓇᕗᑦ ᒐᕙᒪᖕᓇ ᑕᒪᒃᑯᐊ ᐱᓕᕆᑦᑎᓂᐅᔪᑦ ᑐᓂᔭᐅᓯᒪᖕᒋᑐᐊᕈᑎᒃ ᐊᑭᑭᓛᒥ ᐱᓇᓱᒃᑐᒧᑦ ᑭᓯᐊᓂ ᐊᑭᑭᓛᒥ ᐱᓇᓱᒃᑐᒧ ᐊᑭᖓ ᐋᕿᒋᐊᖅᑕᐅᓚᐅᕐᑎᓪᓗᒍ ᐊᒻᒪ ᐊᓯᖏ ᓄᓇᕗᒻᒥ ᓇᒥᓂᖃᖅᑐᓂᒃ ᐃᑲᔫᑎ ᐊᑐᐊᒐᕐᒥᑦᑐᓂ. (2009/10-ᒥ ᐊᖏᔪᐊᓗᖕᒥ ᐃᓪᓗᓕᐅᕐᓂᕐᒨᖓᔪᒥ ᐱᓕᕆᑦᑎᓂᕐᒥ ᑕᒪᐅᓈᖅᑐᖃᓚᐅᕐᑐᖅ. ᑖᓐᓇ ᐱᓕᕆᑦᑎᓂᐅᔪᖅ ᐱᑕᖃᓚᐅᖏᒃᑯᓂ ᐊᑭᓛᑦᑎᓂᐅᔪᖅ ᓄᓇᕗᑦ ᒐᕙᒪᖕᓇ 2009/10-ᒥ ᒫᓃᑐᐃᓐᖃᕐᓚᐅᕐᑐᖅ $146,354.00).

ᐊᕐᕌᒍᓄ 6-ᓂᑦ ᖃᐅᔨᓴᕈᑎᐅᔪᓄ ᖁᓛᒍ, ᐱᓕᕆᑦᑎᓂᐅᔪᑦ ᓵᓚᒃᓴᕈᑎᐅᔪᑦ ᐱᔾᔪᑎᖃᖅᓗᑎᒃ ᐊᑐᕐᓂᕐᒥ ᓄᓇᕗᒻᒥ ᓇᒥᓂᖃᕐᓂᕐᒧ ᐃᑲᔫᑎᒥ, ᐊᖏᔪᒻᒪᕆᐅᕐᑦ (83-96%) ᓂᐅᕕᕈᓐᓇᐅᑎᑦ - ᐱᖁᑎᓄᑦ. ᑭᓯᐊᓂᓕ, ᓂᐅᕕᕈᓐᓇᐅᑎᐅᔪᑦ ᐃᓚᐅᑎᑕᐅᖏᑦᑐᑦ ᓇᓗᓇᐃᔭᕈᑎᓂ ᐃᓚᖓ 7-ᒥ ᓄᓇᕗᒻᒥ ᓇᒥᓂᖃᖅᑐᓂᑦ ᐃᑲᔫᑎᓄᑦ ᐋᕿᒋᐊᕈᑎᑦ.

ᐊᑐᖅᑕᐅᙱᑦᑐᑦ

- ᖃᐅᔨᒪᒋᑦᑎ: ᓇᓗᓇᐃᔭᐃᒍᑎᓂ ᓇᐃᓴᐅᑏ ᐅᑦᓂ ᐅᓂᒃᑳᒥ ᐃᓚᖃᖏᑦᑐᑦ ᑎᓴᒪᓂᒃ (4) ᐊᖏᔪᓂ ᐱᓕᕆᑦᑎᔾᔪᑎᐅᑦᑐᓂᑦ. ᐅᑯᐊᖓᑐᑦ:

	2014/2015	2013/2014	2012/2013
ᐋᓐᓂᐊᕕᓕᐊᕐᓂᕐᒧᑦ	$37 ᒥᓕᔭᓐ (ᐃᒻᒪᕐᑳ)	$34 ᒥᓕᔭᓐ (ᐃᒻᒪᕐᑳ)	$29 ᒥᓕᔭᓐ (ᐃᒻᒪᕐᑳ)
ᐅᖅᓯᐊᓗᓕᓇᓂᖅ (PPD)	$199 ᒥᓕᔭᓐ (ᐃᒻᒪᕐᑳ)	$192 ᒥᓕᔭᓐ (ᐃᒻᒪᕐᑳ)	$174 ᒥᓕᔭᓐ (ᐃᒻᒪᕐᑳ)
ᐸᓖᓯᒃᑯ ᐊᒻᒪ ᖃᐅᔨᓴᕐᕕᖕᒥ ᐱᔨᑦᑎᕋᐅᑎᓄᑦ	$35 ᒥᓕᔭᓐ (ᐃᒻᒪᕐᑳ)	$34 ᒥᓕᔭᓐ (ᐃᒻᒪᕐᑳ)	$34 ᒥᓕᔭᓐ (ᐃᒻᒪᕐᑳ)
ᐋᓐᓂᐊᓯᐅᕐᑎᑦ ᐱᔨᑦᑎᕋᐅᑎᖏᓐᓄᑦ	$21 ᒥᓕᔭᓐ (ᐃᒻᒪᕐᑳ)	$18 ᒥᓕᔭᓐ (ᐃᒻᒪᕐᑳ)	$23 ᒥᓕᔭᓐ (ᐃᒻᒪᕐᑳ)

ᐊᑕᐅᓯᑐᐊᖅ ᐱᑖᕐᕕᐅᔪᓐᓇᕐᑐᑦ ᐊᖏᕐᖃᑎᒌᖕᓂᒃᑯᑦ ᐱᓕᕆᑎᑕᐅᖃᑦᑕᕐᓂᖏᓐᓂ ᕿᒥᕐᕈᓂᖅ

- ᐊᑕᐅᓯᑐᐊᖅ ᐱᑖᕐᕕᐅᔪᓐᓇᕐᑐᓂ ᐊᖏᕈᑎᑎᒍᑦ ᐱᓕᕆᓕᖅᑎᑦᑎᓂᕐᒧ ᐱᓕᕆᓂᐅᔪᑦ ᖃᐅᔨᓴᖅᑕᐅᑎᐊᖃᑦᑕᖅᐳᑦ. ᓄᓇᕗᑦ ᒐᕙᒪᖕᒐ ᐅᒃᐱᕈᓯᒃᐳᖅ ᐱᐅᓛᒃᑯ ᑮᓇᐅᔭᐃᑦ ᐊᑐᖅᑕᐅᖃᑦᑕᕐᓂᖏᓐᓂᑦ ᐱᒡᒍᓴᐅᑎᑎᑦᑎᖃᑦᑕᕐᓂᒃᑯᑦ. ᐃᓚᖓ 3 ᐅᑦᓂ ᐅᓂᒃᑳᒥ ᐅᖃᐅᓯᖃᖅᐳᖅ ᒪᓕᒃᑕᐅᖃᑦᑕᖅᑐᓂ ᐊᑕᐅᓯᑐᐊᑦ ᐱᑖᕐᕕᐅᔪᓐᓇᕐᑐᑦ ᐱᓕᕆᑎᒐᔭᕆᐊᖏᓐᓂᑦ.
- ᓄᓇᕗᑦ ᒐᕙᒪᖕᒐ ᑲᔪᓯᓐᓇᕐᐳᖅ ᕿᒥᕐᕈᐊᖅᐸᒃᓗᑎᒃ ᖃᓄᐃᓕᑑᔪᑦ ᐱᓕᕆᑦᑎᓂᐅᔪᑦ ᑐᓂᔭᐅᓯᒪᖕᒪᖃᑦᑕᕐᒪᖔ. ᑲᔪᓯᓐᓇᕐᓂᐊᕐᐳᒍ ᒥᒃᓵᒋᐊᖅᑎᑦᑎᒐᓯᓐᓂᕐᒥ ᐊᑐᖅᑕᐅᕙᒃᑐᒥ ᐱᓕᕆᓕᖅᑎᑦᑎᓂᕐᒧᑦ.
- ᖃᐅᔨᒪᒋᑦᑎ ᐅᓇ ᐅᓂᒃᑳᓕᐊᖓᔪᖅ ᐃᓱᒪᒋᔭᖃᖅᑐᖅ ᐊᑕᐅᓯᑐᐊᕐᒥ ᐱᑖᕐᕕᐅᔪᓐᓇᖅᑐᓂ ᐱᓕᕆᑦᑎᓂᕐᒥ ᐊᑭᖃᖅᑐᓂᒃ $25,000 ᐅᖓᑖᓐᓗ. ᐅᓂᒃᑳᖓᔪᑦ ᑕᐃᔭᐅᔪᑦ ᑐᓂᓯᓂᕐᒥ ᐱᓕᕆᑦᑎᓂᕐᒧ ᖃᓄᐃᓕᐅᖅᐸᓪᓕᐊᓂᕐᒧᑦ ᐅᓂᒃᑳᑦ (Procurement Activity Report (PAR)) ᖃᐅᔨᓴᕈᑎᐅᕐᖅ ᑕᒪᐃᓐᓂ ᐊᑕᐅᓯᑐᐊᕐᒥ ᐱᑖᕐᕕᐅᔪᓐᓇᖅᑐᓂ ᐱᓕᕆᑦᑎᓂᐅᔪᓄᑦ $5,000 ᐅᖓᑖᓂ. ᐊᖏᓂᖏᑦᑎᒍᑦ ᐱᓕᕆᑦᑎᓂᕐᒧ ᐊᑕᐅᓯᑐᐊᕐᒥ ᐱᑖᕐᕕᐅᔪᓐᓇᖅᑐᓂ ($25,000 ᐅᖓᑖᓂ) 8.5%-ᖓᕐᕗᖅ ᑕᒪᐃᓐᓂ ᐱᓕᕆᑦᑎᓂᐅᔪᑦ ᑐᓂᖅᑯᑕᐅᓂᑯ ᐊᕐᕌᒍᒧ 2014/15. ᐅᓇ ᓇᓗᓇᐃᒃᑯᑎᐅᔪᖅ ᐊᑦᑎᒃᓯᑯᑦᓕᐊᖏᓐᓇᕐᐳᖅ ᐊᕐᕌᒍᓂ 7-ᓂ.
- ᖃᐅᔨᒪᒋᑦᑎ 8.5% ᐊᕐᕌᒍᓄ 7-ᓂ ᐊᑦᑎᓛᖓᕐᕗᖅ. ᐊᖏᓂᖏᑦᑎᒍ ᐊᑕᐅᓯᑐᐊᕐᒥ ᐱᑖᕐᕕᐅᔪᓐᓇᖅᑐᓂ ᐱᓕᕆᑦᑎᓂᐅᔪᖅ ᒥᒃᓵᒋᐊᕐᓯᒪᕐᑦ 36%ᒥ ᐊᕐᕌᒍᒥ 2013/14-ᒥ 2014/15-ᒧ. ᐅᓇ ᓴᕿᒻᒪᕐᑎᑦᑎᓯᒪᔪᖅ 37%-ᖕ ᒥᒃᓵᒋᐊᕐᓂᕐᒥᑦ ᐊᕿᖏᑦᑎᒍᑦ.
- ᐊᕐᕌᒍᓂ 7-ᓂ ᖃᐅᔨᓂᐅᔪᓂ ᓴᕿᒻᒪᖅᑎᑦᑎᕗᑦ ᐊᖏᓂᖏᑦᑎᒍᑦ ᐊᑕᐅᓯᑐᐊᕐᒥ ᐱᑖᕐᕕᐅᔪᓐᓇᖅᑐᓂ ᐱᓕᕆᑦᑎᓂᐅᔪᖅ ᒫᓐᓂᓐᓂᕐᓴᐅᕐᖅ ᐊᕿᖏᑦᑎᒍᑦ ᐳ$25,000-ᒥ ᐸ=$100,000. ᐊᒥᓱᓂᕐᓴᐃᑦ ᐊᑕᐅᓯᑐᐊᕐᒥ ᐱᑖᕐᕕᐅᔪᓐᓇᖅᑐᑦ ᐱᓕᕆᑦᑎᓂᐅᔪᑦ ᐱᔨᑦᑎᕋᕐᓂᕐᒧᑦ ᐱᓕᕆᑦᑎᓂᐅᕐᑦ. ᐅᑯᐊ ᐊᑕᐅᓯᑐᐊᕐᒥ ᐱᑖᕐᕕᐅᔪᓐᓇᖅᑐᓂ ᐱᔨᑦᑎᕋᕐᓂᕐᒧ ᐱᓕᕆᑦᑎᓂᐅᔪᑦ ᐊᖏᓂᕐᓴᒻᒪᕆᐅᕐᑦ ᑐᓂᔭᐅᓯᒪᔪᑦ ᐊᓯᖏᓐᓂᑦ (ᐃᓄᐃᑦ ᓄᓇᕗᓪᓗ ᓇᒥᓂᕆᑦᒋᑦᑕᖏ) ᐱᓕᕆᕝᕕᖕᓄ. ᒪᑯᐊ ᐱᔨᑦᑎᕋᐅᑎᐅᖏᓐᓇᕐᐸᖏᑦᑐᑦ ᐊᑐᐃᓐᓇᐅᖃᑦᑕᖏᒻᒪᑕ ᓄᓇᕗᒻᒥ. 2014/15-ᒥ, 67% ᐊᑕᐅᓯᑐᐊᕐᒥ ᐱᑖᕐᕕᐅᔪᓐᓇᖅᑐ ᒫᓐᓂᕐᓴᐅᑲᑕᓚᐅᕐᑐᑦ ᐳ$25,000-ᒥ ᐸ=$100,000.

ᐱᔪᒪᔭᐅᓯᒪᔪᑦ

ᓄᓇᕗᑦ ᒐᕙᒪᖔ ᐱᓇᓱᐊᒐᖅᖢᑦ ᑭᐅᔾᐅᔪᓐᓇᕐᓗᑎ ᐊᒻᒪ ᑕᑯᒃᓴᐅᑦᑎᐊᕐᓂᕐᓴᐅᓂᒃᑯ ᐱᓕᕆᕝᓗᑎᒃ, ᐊᒻᒪ ᓈᒪᓈᕐᓯᒪᓈᒃᑯ ᐱᓕᕆᑎᑦᑎᓂᕐᒥ ᐱᓕᕆᒃᓴᓂᑦ. ᐱᓇᓱᐊᒐᖅᖢᒍᑦ ᐊᔾᔨᒌᒃᑎᑦᑎᓂᒃᑯᑦ ᐊᒻᒪ ᓈᒪᓈᕐᓯᒪᔪᓂᑦ ᑲᒪᒋᔭᑦᑎᓐᓂᑦ. ᒪᓕᒋᐊᓖᑦ ᐊᑐᖅᑎᑕᐅᕙᒃᖢᑦ ᐊᑑᑎᓕᒃᑯᑦ ᐱᕐᑯᔭᑎᒍᑦ, ᓈᒻᒪᓈᕐᓯᒪᔪᓂ ᐊᑐᐊᒐᑎᒍᑦ ᐊᒻᒪ ᐱᓕᕆᔨᓯᒃᑯᑦ, ᐃᓕᓐᓂᐊᖅᑎᑦᑎᖃᑦᑕᐃᓐᓇᕐᒥ ᐊᒻᒪ ᐱᕙᓪᓕᐊᑎᑦᑎᓂᕐᒥ ᓄᓇᕗᑦ ᒐᕙᒪᒃᑯ ᐃᖃᓄᐃᔭᕐᑎᖏᓐᓂ, ᐊᒻᒪᓗ ᒪᓕᒃᓯᒪᓪᓗᑎᒃ ᐱᓕᕆᕐᒥ ᒪᓕᒃᑕᐅᓂᕐᓴᐅᕙᒃᑐᓂᑦ. ᓄᓇᕗᑦ ᒐᕙᒪᖔ ᐋᖅᑭᒃᓯᐃᔪᒪᔪᑦ ᐱᓕᕆᕐᓂ ᐱᑭᖅᐸᓪᓕᐊᔪᓂ ᐱᓕᕆᕐᑎᑐ ᐃᒃᐱᖕᓇᕐᓂᕐᓴᐅᑎᑦᑎᔪᒪᓪᓗᑎᒃ, ᐊᒻᒪ ᐃᖃᓄᐃᔾᔭᕐᖅᑕᖃᐅᕐᓂᕐᓴᐅᓪᓗᓂ ᓄᓇᕗᒥ ᐊᒻᒪ ᐊᖏᓪᓕᒋᐊᖅᑎᑦᑎᓗᑎᒃ ᑮᓇᐅᔭᓕᐅᕈᑕᐅᔪᓐᓇᖅᑐᓂᑦ. ᑭᐅᔾᐅᔪᓐᓂᐅᕗᖅ ᓄᓇᕗᒥᐅᓄ ᐃᒪᓐᓇ ᐱᓕᕆᖃᕈᑎᒃ:

- ᐊᑲᐅᓛᒃᑯ ᐱᓕᕆᖃᕐᓗᑎᒃ ᓄᓇᕗᒥᐅᑕᓕᒫᓄᑦ;
- ᐋᖅᑭᒃᓯᓗᑎᒃ ᐊᔾᔨᒌᒃᑎᑦᑎᓂᕐᒥ, ᒪᑐᐃᖓᔪᓂᑦ ᐊᒻᒪ ᓴᖅᑮᔭᓂᒃᑯᑦ ᐱᓕᕆᓕᖅᑎᑦᑎᓕᕈᑎᖃᕐᓗᑎᒃ ᓂᐅᕐᕈᑎᖃᖅᐸᒃᑐᓄᑦ ᐱᓕᕆᐊᓂᒃ;
- ᐋᖅᑭᒃᓯᓯᒪᓗᑎᒃ ᓄᑖᙵᖅᑎᓯᒪᔪᓂᑦ ᐊᒻᒪ ᑕᒻᒪᖅᓯᒪᙱᑦᑐᓂᑦ ᑐᑭᓯᑦᑎᖅᑭᒃᓴᓂᑦ; ᐊᒻᒪ
- ᐊᑑᑎᖃᖅᑐᓂ ᐊᑐᖅᐸᓪᓗᑎᒃ ᓄᓇᕗᑦ ᒐᕙᒪᖔ ᐱᔭᕇᖅᑕᖏᓐᓄᑦ.

ᐱᒋᐊᕈᑎ

ᐅᓇ ᐅᓂᒃᑳᖅ ᓴᖅᑭᑦᑎᓯᒪᔪᖅ ᖃᑎᕐᓯᒐᕐᓂᑦ ᓇᓗᓇᐃᔭᐅᑎᓂᒃ ᑐᑭᓯᒋᐊᕈᑎᒃᓴᓂᑦ ᐊᖏᖃᑎᒌᖕᓂᒃᑯᑦ ᐱᓕᕆᑎᑦᑎᓂᐅᑉ ᒥᒃᓴᓄᑦ ᐃᓕᔭᐅᕙᒃᑐᑦ ᓄᓇᕗᑦ ᒐᕙᒪᒃᑯ ᐱᓕᕆᕐᖏᓐᓄᑦ ᐅᓂᒃᑳᓕᐊᓇᔭᐅᕙᒃᓗᑎᒃ ᓄᓇᓕᖕᓂᑦ ᒐᕙᒪᒃᑯᓐᓂᓗ ᐱᔾᔪᕐᓴᖅᑎᒃᑯᓐᓄᑦ ᐊᒻᒪ, ᐊᓇᓕᖅᑎᑦᑎᓂᕐᒧ ᐊᒻᒪ ᐊᖏᕈᑎᑎᒍᑦ ᐱᓕᕆᑎᑦᑎᓂᕐᒧ ᐃᑲᔪᖅᑎᓄᑦ (ᐅᑯᐊ ᐃᓚᐅᖏᓗᑎᒃ ᓇᒥᓂᖅ ᓄᓇᒋᔭᒧ ᐊᑐᖅᑐᐊᕐᓂᕐᒥ ᐊᖏᕈᑎᑎᒍᑦ ᑖᒃᑯᐊᓕ ᐃᓛᒃᑰᖕᒐᒪᑕ ᐅᓂᒃᑳᓂ). ᐋᖅᑭᒃᓯᖅᑕᐅᓯᒪᓂᖕᒐ ᐅᓇ ᐅᓂᒃᑳᖅ ᒪᓕᒃᓯᒪᔪᖅ ᐃᓚᖕᒐ 16-ᒥ ᓄᓇᕗᑦ ᒐᕙᒪᒃᑯ ᐊᖏᖃᑎᒌᒍᑎᒃᑯᑦ ᐱᓕᕆᑎᑦᑎᓂᐅᔪᓄᑦ ᒪᓕᒋᐊᓖᓂ. ᐅᑯᓂ ᐅᓂᒃᑳᓂᑦᑐᑦ ᓄᓇᕗᑦ ᒐᕙᒪᒃᑯ ᐱᓕᕆᑎᑦᑎᓂᕐᒧ ᐱᓕᕆᖏ ᐊᕐᕌᒍᒧ 2014/15-ᒥ ᐃᓚᖃᖅᓗᑎᒃ ᐃᓄᐃᑦ ᐃᖃᓄᐃᔭᕆᖃᖅᑕᖏᓐᓄ ᒪᓕᒃᑕᐅᔭᕆᖃᖅᐸᒃᑐᓂ ᐃᓪᓗᓕᐅᕐᓂᕐᒧ ᐱᓕᕆᑎᑦᑎᓂᕐᒥ ᑐᓂᓯᔭᕐᖓᒪᑕ ᐊᕐᕌᓂᐅᓚᐅᕐᑐᒥ.

ᒐᕙᒪᑐᖃᒃᑯ ᑯᐊᐳᕇᖏᑦ ᐊᒻᒪ ᑎᒥᕐᑯᑎᖏ, ᑲᑎᒪᔨᖏᑦ, ᐊᒻᒪ ᒪᓕᒐᓕᐅᕕᐅᑉ ᐱᓕᕆᑎᑦᑎᓂᕐᒧ ᖃᓄᐃᓕᐅᕈᓯᖏ ᐅᓂᒃᑲᐅᓯᐅᖃᑦᑕᖏᑦᑐᑦ ᐅᑯᓄᖓ ᓄᓇᓕᖕᓂ ᒐᕙᒪᒃᑯᓐᓂᓗ ᐱᔾᔪᕐᓴᖅᑎᒃᑯᓐᓄᑦ ᐊᒻᒪ, ᑕᐃᒪᐃᓐᓂᖓᓄ ᐃᓚᐅᑎᑕᐅᖏᑦᑐᑦ ᑕᑯᓐᓂ ᐅᓂᒃᑳᓕᐊᒥᑦ.

ᓄᓇᕗᖕᓂ ᒐᕙᒪᒃᑯᓐᓂᓗ ᐃᔾᔪᕐᓴᖅᑎᒃᑯᑦ ᐅᖃᕈᓐᓇᖏᑦᑐᑦ ᐱᐊᓂᒃᓯᒪᓪᓚᓇᖕᓂᖓᓂ ᐅᑭᑦᓗᓐᓂ ᑕᒻᒪᕐᓯᒪᙱᑦᑎᐊᓇᐊᒃᓴᖏᓐᓂ ᑐᓴᒐᒃᓴᐅᑎᑕᐅᔪᑦ ᐱᓕᕆᕐᖏᓐᓂᑦ, ᑭᓯᐊᓂᓕ, ᐊᒃᓯᕈᖅᓗᑕ ᓇᓗᓇᐃᔭᐅᓇᓱᖃᑦᑕᖅᐳᒍᑦ ᐅᓂᒃᑳᓕᐊᓂᑦ ᐱᓕᕆᕐᖏᓐ ᐊᒻᒪ ᑖᒃᑯᐊ ᖃᐅᔨᒪᑎᒐᓱᒃᓗᑎᒍᑦ ᖃᓄᖅ ᐅᓂᒃᑳᓕᐅᖃᑦᑕᓇᐊᖃᖅᑐᖏᓐᓂᑦ ᐱᔭᕇᖅᑕᐅᔪᓂᑦ ᓇᓗᓇᐃᖅᑕᐅᓯᒪᔪᓂ ᓄᓇᕗᒥ ᓇᒥᓂᖃᖅᑐᓂᑦ ᐃᑲᔫᑎ ᐊᑐᐊᒐᕐᒥ ᐊᒻᒪ ᓄᓇᕗᑦ ᒐᕙᒪᒃᑯ ᐊᖏᖃᑎᒌᒍᑎᒃᑯᑦ ᐱᓕᕆᑎᑦᑎᓂᕐᒧ ᒪᓕᒋᐊᓖᖕᒐᓂᑦ.

ᐅᓂᒃᑳᓕᐊᕐᓂ ᕿᒥᕐᕈᐊᕐᓂᖅ

ᐊᒥᓱᓂ ᐱᔾᔪᑎᐅᔪᓂᒃ ᐊᒃᑐᐃᔪᖃᕈᓐᓇᖅᑐᖅ ᖃᐅᔨᓴᖅᑕᐅᔪᓐᓇᕐᓂᖏᑦᑕ ᓇᓗᓇᐃᔭᐅᑎᓄᑦ. ᕐᑯᑦᑎᒃᑐᒥᓗᐊᕐᑐᑦ ᐅᑭᑦᓗᓐᓂ ᐊᑦᑎᓗᐊᕐᑐᑦ ᐊᑭᖏᑦᑎᒍ ᐅᓂᒃᑳᓂ ᓇᓗᓇᐃᔭᐅᑎᓄ ᐱᔾᔪᑎᖃᕈᓐᓇᖅᑐᑦ ᐊᒥᓱᓂ ᓱᓚᑖᓂ ᐱᔾᔪᑎᓄᑦ ᐅᔾᔨᕐᓇᓗᐊᖏᑦᑐᓂ ᐅᖃᓚᒫᖅᑎᓄ ᐃᓚᐅᓪᓗᑎᒃ ᒪᓇᐊ ᐅᔾᔨᕐᓇᖅᑐᑦ ᐊᕐᕋᒍᑕᒦᓐ ᐊᔾᔨᒌᖏᔾᔪᑎᐅᑉᐳᑦ ᐅᑯᓇᓂ ᐊᐅᓪᓚᔪᑎᒃᓴᓂᑦ ᐅᑭᑦᓗᓐᓂ ᐊᑭᔫᑎᓄᑦ ᐊᐅᓚᔪᑎᒃᓴᓂᑦ, ᐊᑐᐊᒐᕐᓂ ᐋᕿᒋᐊᕈᑎᓂᒃ ᐊᒻᒪ ᐊᑕᐅᓯᖅᓗᑎᒃ ᐊᑐᖅᑕᐅᓂᑯᓂᑦ. ᐅᖃᓚᒫᖅᑎᐅᔪᖅ ᑐᓴᓇᐊᒃᑲᖕᓂᓇᖅᑐᑦ ᑭᓯᓂ ᐊᒃᑐᐃᒍᑎᖃᓇᐊᒃᓴᖏᓐᓂᑦ ᐊᑲᐅᒃᓴᖏᓐᓇᓱᓚᐅᖏᓐᓂᖓᓂᑦ ᐊᒻᒪᓗ ᐃᓱᒪᒋᔭᖃᕐᓂᐊᖏᓚᑦ ᑐᖓᕐᓂᖃᕐᓗᑎᒃ ᑎᑎᕋᐅᔭᖅᓯᒪᔪᑐᐊᓂᑦ ᓇᓗᓇᐃᒃᑯᑎᒋᔭᐅᔪᓂᒃᓗ ᑕᑯᓐᓂ ᐅᓂᒃᑳᒥᑦ. ᐅᖃᓚᒫᖅᑐᑦ ᐃᓱᒪᒋᐊᖃᕐᒥᔪᑦ ᐊᓯᖏᓐᓂ ᐊᒥᓱᓂ ᐅᓂᒃᑳᓕᐊᖑᓯᒪᔪᓂᒃ ᐊᒻᒪ ᐅᖃᓚᒫᓕᐊᖑᓯᒪᔪᓂ ᐊᑐᐃᓐᓇᐅᑎᑕᐅᔪᓂᒃ ᓄᓇᕗᑦ ᒐᕙᒪᑯᓐᓂᑦ.

ᐅᓇ ᐅᓂᒃᑳᓕᐊᖅ ᑲᒪᒋᔭᖃᓗᐊᖅᑐᖅ ᑐᓂᔭᐅᓯᒪᓂᐅᔪᓂᑦ ᐊᖏᖃᑎᒌᒍᑎᒃᑯᑦ ᐱᓕᕆᑎᑦᑎᓂᕐᒧ, ᑭᓇᑐᐃᓐᓇᒧᑦ ᐅᑭᑦᓗᓐᓂ ᑎᒥᐅᔪᓄᑦ ᐃᓗᐊᓂᑦ ᐱᖓᓱᓂ ᖃᓄᐃᑦᑑᓂᖏᑦᑕ ᓇᓗᓇᐃᔭᐅᑎᖏᓐᓂᑦ:

1. ᐃᓄᐃᑦ - ᑎᑎᕋᖅᑕᐅᓯᒪᔪᑦ ᓄᓇᕗᑦ ᑐᙵᕕᖕᒃᑯ ᐃᓄᐃᑦ ᓇᒥᓂᖏᓐᓂᑦ ᑎᑎᕋᖅᓯᒪᔪᕐᑯᑎᖏᓐᓂᑦ.
2. ᓄᓇᕗᑦ - ᑎᑎᕋᖅᑕᐅᓯᒪᔪᑦ ᓄᓇᕗᑦ ᒐᕙᒪᒃᑯᑦ ᓄᓇᕗᒥ ᓇᒥᓂᓇᔭᐅᔪᓂᑦ ᑎᑎᕋᖅᓯᒪᔪᕐᑯᑎᖏᓐᓂᑦ (ᐃᓚᐅᖏᓗᑎᒃ ᓄᓇᕗᑦ ᑐᙵᕕᖕᒃᑯᑦ ᑎᑎᕋᖅᓯᒪᔪᕐᑯᑎᖏᑦ).
3. ᐊᓯᖏᑦ - ᑎᑎᕋᓯᒪᔪᕐᑯᑎᒋᔭᐅᖏᑦᑐᑦ ᐅᑯᓇᓂ ᐃᓄᐃᑦ ᐅᑭᑦᓗᓐᓂ ᓄᓇᕗᒥ ᓇᒥᓂᓇᔭᐅᔪᓂᑦ.

ᐅᓂᒃᑳᓕᐊᖑᔪᑦ ᖃᐅᔨᓴᖅᓯᒪᖕᒥᔪᖅ ᐃᓚᐅᓂᖏᓐᓂ ᐃᓄᐃᑦ ᓇᒥᓂᖏ ᐊᑭᑦᑐᕋᐅᑎᖃᑕᐅᔭᑦᑐᑦ ᓄᓇᕗᑦ ᒐᕙᒪᒃᑯ ᐊᖏᖃᑎᒌᒍᑎᒃᑯ ᐱᓕᕆᑎᑦᑎᓂᖏᓐᓂᑦ, ᐊᒻᒪ ᐃᓄᐃᑦ ᐃᖃᓄᐃᔭᖅᑎᑕᐅᓂᖏ ᓄᓇᕗᑦ ᒐᕙᒪᒃᑯ ᓴᓇᓂᕐᒧ ᐊᒻᒪ ᐋᖅᑭᒃᓯᒪᑎᑦᑎᓂᕐᒧ ᐱᓕᕆᑎᑦᑎᓂᐅᔪᓂᑦ. ᓇᓗᓇᐃᔭᐅᑎᑦ ᐊᒻᒪ ᑎᑎᖅᑐᒐᐃ ᐊᑐᖅᑕᐅᔪᑦ ᓇᓗᓇᐃᖅᑕᐅᓯᒪᔪ ᓇᓕᖃᕐᖏᑐᐃᓐᓇᐊᖃᖅᑐᑦ 100%-ᒧᓪᓚᒃ.

ᓇᒥᓂᕆᔭᐅᔪᑦ ᖃᓄᐃᑦᑑᓂᖏᑦ

ᑖᔅᓯᒧᖕᒐ ᐅᓂᒃᑳᓕᐊᒧᑦ, ᓇᒥᓂᕆᔭᐅᔪᑦ ᐊᑎᓕᐅᖅᑕᐅᓯᒪᓚᐅᕐᑐᑦ ᑕᒪᐃᓐᓂ ᓄᓇᕗᑦ ᑐᙵᕕᒃᑯᓐᓂᑦ ᐊᒻᒪ ᓄᓇᕗᑦ ᒐᕙᒪᖕᒐᓂᑦ ᐃᓚᐅᑎᑕᐅᔪᑦ ᐅᑯᓇᓂ **'ᐃᓄᐃᑦ'** ᓇᓗᓇᐃᔭᐅᑎᖕᒐᓂ ᐃᓚᐅᑎᑕᐅᖏᕐᓗᑎᒃ **'ᓄᓇᕗᑦ'** ᓇᓗᓇᐃᔭᐅᑎᖕᒐᓂ.

'ᐊᓯᖏᑦ' ᐃᓚᖃᖅᑐᑦ ᐄᐊᒻᒪᑯᖕᓂᑦ, ᓄᓇᓕᖕᓂ ᐃᒡᓗᓕᕆᔨᓂᑦ, ᐊᒻᒪ ᐃᓄᐃᑦ ᑲᑐᔾᔨᖃᑎᒌᖏᖕᓂᑦ, ᐊᒻᒪᓗ ᓄᓇᕗᑦ ᓯᓚᑦᑐᖅᓴᖅᑕᒥ, ᐃᓚᐅᖃᑕᐅᓪᓗᑎᒃ ᑭᒃᑯᑐᐃᓐᓇᐃᑦ ᐊᒻᒪ/ᐅᑯᑦᓱᖕᓂ ᓇᒥᓂᕆᔭᐅᔪᑦ ᐊᑎᓕᐅᖅᓯᒪᖕᒋᑦᑐᑦ ᐃᓄᐃᑦ ᐅᑯᑦᓱᖕᓂᑦ ᓄᓇᕗᒻᒥᐅᑦ ᓇᒥᓂᖏᖕᓂᑦ; ᐊᓯᖏᑦ ᐃᓚᖃᒥᔪᖅ ᓇᒥᓂᕆᔭᐅᔪᓂ ᐊᓯᖏᖕᓂ ᓄᓇᕗᑦ ᓯᓚᑎᐊᓂᑦᑐᓂ ᑲᓇᑕᒥ.

ᑕᒪᐃᖕᓂ ᐱᓕᕆᑦᑎᓂᐅᔪᑦ, ᐃᓚᖃᖅᑐᑦ ᖃᓄᐃᑦᑐᓕᒫᑦ ᓇᓗᓇᐃᔭᐅᑎᑦ ᐊᒻᒪ ᐊᑭᖏᑦ ᐱᓕᕆᑦᑎᓂᐅᔪᑦ ᐅᓂᒃᑳᓂ. ᖃᔅᓯᐅᓂᖏᑦ ᐊᒻᒪ ᐊᑭᖏᑦ ᐱᓕᕆᑦᑎᓂᐅᔪᑦ ᐃᓄᐃᑦ ᐊᒻᒪ ᓄᓇᕗᒻᒥ ᓇᒥᓂᕆᔭᐅᔪᓄ ᑕᒪᐃᖕᓂ ᐱᓕᕆᑦᑎᓂᐅᔪᑦ ᑐᓂᔭᐅᓯᒪᔪᑦ. ᐊᐃᒃᑐᖅᓯᒪᔪᑦ ᖃᔅᓯᐅᓂᖏᑦᑎᒍᑦ ᐊᒻᒪ ᐊᑭᖏᑦᑎᒍᑦ ᐱᓕᕆᑦᑎᓂᐅᔪ ᐱᖁᑎᓄᑦ, ᐊᒻᒪᓗ ᑕᒪᐃᖕᓄ ᐊᓯᖏᖕᓂ ᐱᓕᕆᑦᑎᓂᐅᔪᑦ ᖃᓄᐃᑦᑑᓂᖏᖕᓂ ᐃᓚᐅᑎᑕᐅᕐᑐᑦ.

ᐱᓕᕆᑦᑎᓂᐅᔪᑦ ᖃᓄᐃᑦᑑᓂᖏᑦ ᐃᒪᐃᑦᑑᕐᑐᑦ: ᖃᖓᑕᓱᒃᑯᖅᑎᑦᑎᓂᖅ, ᐃᒡᓗᔪᐊᓂ ᑎᑎᕋᐅᔭᕐᓂᖅ/ᓴᓇᔭᕆᐊᓕᕆᓂᖅ, ᖃᐅᔨᒋᐊᕐᓂᕐᒧ ᐱᔨᑦᑎᕋᐅᑎᑦ, ᐊᖏᔪᑦ ᐊᒻᒪ ᒥᑭᑦᑐᑦ ᓴᓇᓂᐅᔪᑦ ᐊᒻᒪ ᓱᕋᒃᓯᒪᔪᓕᕆᓂᕐᒧᑦ ᐱᔨᑦᑎᕋᐅᑎᓂᑦ, ᓂᐅᕕᒋᓇᐅᑎᓂᒃ ᐊᒻᒪ ᐱᔨᑦᑎᕋᕐᓂᕐᒧ ᐱᓕᕆᑦᑎᓂᐅᔪᓂᑦ. ᖃᔅᓯᐅᓂᖏᑦ ᐊᒻᒪ ᐊᑭᖏᑦ ᐱᓕᕆᑦᑎᓂᐅᔪᑦ ᑕᒪᐃᖕᓄᑦ ᖃᓄᐃᑦᑑᓂᖏᑦᑎᒍᑦ ᑐᓂᔭᐅᓯᒪᔪᑦ ᐊᒻᒪ ᑎᑎᖅᑐᒐᕐᓂ ᐊᒻᒪ ᓇᐃᓈᖅᓯᒪᔪᓂᑦ ᓇᓗᓇᐃᒃᑯᑎᓂᑦ ᓇᐃᓴᐅᑎᓄᑦ. ᖃᐅᔨᓴᕐᓂᖃᕐᑯᓪᓗᒍ, ᐱᓕᕆᑦᑎᓂᐅᔪᑦ ᖃᐅᔨᓴᖅᑕᐅᖃᑦᑕᖅᐳᑦ ᑮᓇᐅᔭᑎᒍᑦ ᐃᒪᓐᓂ:

ᐱᓕᕆᑦᑎᓂᐅᔪᑦ >$5,000-ᒥᑦ <=$25,000

ᐱᓕᕆᑦᑎᓂᐅᔪᑦ >$25,000-ᒥᑦ <=$100,000

ᐱᓕᕆᑦᑎᓂᐅᔪᑦ >$100,000.

ᐊᖏᖃᑎᒌᖕᓂᒃᑯᑦ ᐱᓕᕆᑦᑎᐅᔪᓯᑦ ᐃᓚᖃᖅᑐᖅ ᐱᓕᕆᑦᑎᓂᐅᔪᑦ ᑐᓂᔭᐅᓯᒪᔪᑦ ᑭᒃᑯᓕᒫᓄᑦ, ᑐᒃᓯᕋᕐᓂᒃᑯᑦ ᐊᒻᒪ ᐊᑕᐅᓯᕐᒧᑦ ᑐᓂᔭᐅᖃᑦᑕᕐᓂᒃᑯᑦ. ᐱᓕᕆᑦᑎᓂᐅᔪᑦ ᖃᐅᑦᑑᓂᖏᑦ ᖃᐅᔨᓴᖅᑕᐅᕙᒥᔪᑦ ᐃᓗᐊᓂᑦ ᐊᔾᔨᖓᓂ ᑮᓇᐅᔭᑎᒍ ᐊᑭᑐᓂᖏᑦᑎᒍᑦ ᐅᓂᒃᑳᐅᑕᐅᔪᓂ ᐱᓕᕆᑦᑎᓂᐅᔪᑦ ᖃᓄᐃᑦᑑᓂᖏᖕᓂᑦ. ᖃᔅᓯᐅᓂᖏᑦ ᐊᒻᒪ ᐊᑭᖏᑦ ᐱᓕᕆᑦᑎᓂᐅᔪᑦ ᑕᒪᐃᖕᓄᑦ ᖃᓄᐃᑦᑑᓂᖏᑦᑎᒍᑦ ᑐᓂᔭᐅᓯᒪᔾᑦ ᐊᒻᒪ ᑎᑎᖅᑐᒐᖅ ᐊᒻᒪ ᓇᐃᓈᖅᓯᒪᔪᓂᑦ ᓇᓗᓇᐃᒃᑯᑎᓂᑦ ᓇᐃᓴᐅᑎᓄᑦ. ᖃᐅᔨᓴᖅᑕᐅᖃᑦᑕᖅᐳᑦ ᑮᓇᐅᔭᑎᒍᑦ ᐃᒪᓐᓂ ᐱᓕᕆᑦᑎᓂᐅᔪᑦ ᖃᐅᔨᓴᖅᑕᐅᖃᑦᑕᖅᐳᑦ ᑮᓇᐅᔭᑎᒍᑦ ᐃᒪᓐᓂ.

ᐊᖏᖃᑎᒌᖕᓂᒃᑯᑦ ᐱᓕᕆᑦᑎᖕᔪᓯᑦ ᐃᓚᖃᖅᑐᖅ ᐱᓕᕆᑦᑎᓂᐅᔪᑦ ᑐᓂᔭᐅᓯᒪᔪᑦ ᑭᒃᑯᓕᒫᓄᑦ, ᑐᒃᓯᕋᕐᓂᒃᑯᑦ ᐊᒻᒪ ᐊᑕᐅᓯᕐᒧᑦ ᑐᓂᔭᐅᖃᑦᑕᕐᓂᒃᑯᑦ. ᐱᓕᕆᑦᑎᓂᐅᔪᑦ ᖃᐅᑦᑑᓂᖏᑦ ᖃᐅᔨᓴᖅᑕᐅᕙᒥᔪᑦ ᐃᓗᐊᓂᑦ ᐊᔾᔨᖓᓂ ᑮᓇᐅᔭᑎᒍ ᐊᑭᑐᓂᖏᑦᑎᒍᑦ ᐅᓂᒃᑳᐅᑕᐅᔪᓂ ᐱᓕᕆᑦᑎᓂᐅᔪᑦ ᖃᓄᐃᑦᑑᓂᖏᖕᓂᑦ. ᖃᔅᓯᐅᓂᖏᑦ ᐊᒻᒪ ᐊᑭᖏᑦ ᐱᓕᕆᑦᑎᓂᐅᔪᑦ ᑕᒪᐃᖕᓄᑦ ᖃᓄᐃᑦᑑᓂᖏᑦᑎᒍᑦ ᑐᓂᔭᐅᓯᒪᔪᓂᑦ ᐊᓯᖏᖕᓄ (ᓇᓗᓇᐃᑦᑕᐅᓯᒪᖏᑦᑐᑦ).

ᐊᖏᖃᑎᒌᖕᓂᒃᑯᑦ ᐱᓕᕆᑦᑎᓂᖅ ᓇᒥᓂᕆᔭᐅᔪᓂ ᓄᓇᓕᖕᓂᑦ ᓇᓗᓇᐃᔭᕈᑎᐅᕐᑐᑦ ᐅᓄᕐᓂᖏᖕᓂ ᐊᒻᒪ ᐊᑭᖏᑦᑎᒍᑦ ᐱᓕᕆᑦᑎᓂᐅᔪᑦ ᑐᓂᔭᐅᓯᒪᔪᓂᑦ ᐃᓄᐃᑦ ᓇᒥᓂᖏᖕᓄᑦ ᐊᒻᒪ ᓄᓇᕗᑦᒥ ᐱᓕᕆᖕᒐᔪᓂ ᓄᓇᓕᖕᓂᑦᑐᓂᒃ ᐱᖁᑎᑖᕆᔭᐅᔭᕆᖅᑐᑦ, ᓴᓇᓂᕐᒧ ᐱᖁᑎᒃᓴᑦ, ᐊᒻᒪ/ᐅᑯᑦᓱᖕᓂ ᐱᔨᑦᑎᕋᐅᑏᑦ ᓄᓇᓕᖕᓂ ᐱᔭᐅᔪᖕᓇᕈᑎᒃ. ᖃᔅᓯᐅᓂᖏᑦ ᐊᒻᒪ ᐊᑭᖏᑦ ᐱᓕᕆᑦᑎᓂᐅᔪᓄ ᓄᓇᓕᖕᓂ ᓇᓗᓇᐃᔭᖅᑕᐅᓯᒪᔾᑦ ᑎᑎᖅᑐᒐᖅᑎᒍ ᓇᓗᓇᐃᔭᕈᑎᐅᔪᓂᒃᓗ.

ᐆᒃᑑᑎᒋᔭᐅᓯᒪᔪᑦ ᓇᓗᓇᐃᒃᑯᑎᐅᕐᑐᑦ ᖃᔅᓯᐅᓂᖏᖕᓂ ᐊᒻᒪ ᖃᓄᐃᑦᑑᓂᖏᖕᓂ ᐱᓕᕆᑦᑎᓂᒃᑯ ᐱᓇᓱᐊᕐᑐᑦ - ᐃᓚᐅᖏᕐᓗᑎ ᐱᖁᑎᓄ ᐊᒻᒪ ᐊᑕᐅᓯᑐᐊᕐᒥ ᐱᑖᖅᑲᐅᔪᖕᓇᖅᑐᒥ ᑐᓂᔭᐅᓯᒪᔪᑦ. ᖃᔅᓯᐅᓂᖏᑦ ᐊᑭᑦᑐᕋᐅᑎᐅᔪᑦ ᐊᒻᒪ ᖃᔅᓯᐅᓂᖏᑦ ᐊᑭᑦᑐᕋᐅᑎᑦ ᐃᓄᐃᑦ ᓇᒥᓂᖏᖕᓂ ᓇᓗᓇᐃᑦᑕᐅᓯᒪᔪᑦ ᖃᓄᐃᑦᑑᓂᖏᑦᑎᒍᑦ ᐱᓕᕆᑦᑎᓂᐅᔪᓂ ᐊᒻᒪᓗ ᓇᓗᓇᐃᖅᑕᐅᓯᒪᓪᓗᑎᒃ ᑎᑎᖅᑐᒐᖅ ᐊᒻᒪ ᑕᑕᑎᕆᐊᓕᖕᓂ.

ᐃᓄᖕᓂ ᓴᓇᑎᑦᑎᓂᖅ ᓇᓗᓇᐃᑦᓯᓯᒪᕐᖅ ᐃᓄᐃᑦ ᓴᓇᑎᑕᐅᔪᓂ ᑐᓴᐅᒪᓂᕐᒧ ᒪᑯᓄᖓ ᒥᑭᑦᑐᓄ ᓴᓇᔭᕆᐊᓕᖕᓂ ᐊᒻᒪ ᓱᕋᒃᓯᒪᔪᓕᕆᓂᕐᒧ ᐊᒻᒪ ᐊᖏᔪᓄ ᓴᓇᔭᕆᐊᓕᖕᓄᑦ ᐱᓕᕆᑦᑎᓂᕐᒧᑦ.

ᓄᓇᕗᒻᒥ ᓇᒥᓂᖅᑐᓂ ᐃᑲᔫᑎᓄᑦ ᐋᕿᒋᐊᕈᑎᑦ ᑖᓐᓇ ᐃᓚᖓ ᑐᑭᓯᒋᐊᕈᑎᐅᔪᖅ ᒪᑯᓂᖓ ᐱᓕᕆᑦᑎᓂᐅᔪᓂ ᓄᓇᕗᒻᒥ ᓇᒥᓂᖅᑐᓂ ᐃᑲᔫᑎᓄ ᐋᕿᒋᐊᕈᑎᓂ ᑖᓐᓇ ᐱᓕᕆᑦᑎᓂᐅᔪᖅ ᐱᓕᕆᖅᑕᖅ ᑐᓂᔭᐅᓂᖓᓄᑦ, ᑖᓐᓇᓗ ᐱᓕᕆᖅᑕᖅ ᓵᓚᖃᕈᓐᓇᕋᔭᖕᓂᕐᓗᓂ ᐋᕿᒋᐊᕈᑎ ᐃᓚᐅᑎᑕᐅᖏᖅᑯᑎᒃ. ᖃᔅᓯᐅᓂᖏᑦ ᐊᒻᒪ ᑮᓇᔭᑎᒍ ᐊᑭᒋᔭᐅᔪᑦ ᐱᓕᕆᑦᑎᖕᔪᑎᓄ ᑐᓂᔭᐅᓯᒪᔪᑦ ᐱᔾᔪᑎᐅᓪᓗᓄ ᓄᓇᕗᒻᒥ ᓇᒥᓂᖅᑐᓂ ᐃᑲᔫᑎᓄ ᐋᕿᒋᐊᕈᑎ ᐃᓄᐃᑦ ᐊᒻᒪ ᓄᓇᕗᒻᒥ ᓇᒥᓂᕆᔭᐅᔪᓄᑦ.

ᖃᐅᔨᓴᕐᓂᖅ ᐊᔾᔨᒌᖕᒋᖕᓂᖏᑦ ᐊᕐᕌᓂ ᐊᑐᓚᐅᕐᑐᓂᑦ ᑖᓐᓇ ᐃᓚᖓ ᑕᑯᓯᒪᔪᖅ ᖃᔅᓯᐅᓂᖏᑦ ᐊᒻᒪ ᖃᔅᓯᑐᕐᓂᖏᖕᓂ ᐱᓕᕆᑦᑎᓂᐅᔪᓂ ᐃᓄᐃᑦ, ᓄᓇᕗᑦ ᐊᒻᒪ ᐊᓯᖏᑦ ᐱᓕᕆᖕᒐᓄᑦ, ᑐᓂᔭᐅᓯᒪᔪᑦ ᑕᒪᐃᖕᓂ ᒐᕙᒪᒃᑯ ᐱᓕᕆᖕᒐᖏᖕᓂᑦ ᒪᓕᒃᓯᒪᓪᓗᑎᒃ ᐋᕿᒋᐊᖅᑕᐅᓯᒪᔪᑦ ᓄᓇᕗᒻᒥ ᓇᒥᓂᖅᑐᓂ ᐃᑲᔫᑎᓄ ᐊᑐᐊᒐᕐᒥ ᑖᓐᓇᓗ ᐊᑐᓕᐅᖅᓱᓂ ᐃᔾᔨᑦ 1, 2004-ᒥ. ᐅᓇ ᐊᑐᐊᒐᖅ ᐋᕿᒋᐊᖅᑕᐅᓯᒪᔪᖅ ᐃᔾᔨᑦ 20, 2006-ᒥ ᑕᒪᑯᐊ ᐃᓄᐃᑦ ᓄᓇᕗᒻᒥᓪᓗ ᓇᒥᓂᕆᔭᐅᖏᑦᑐᑦ ᐊᒥᑦᑐᕋᐅᑎᒍᑎᖏᑦ ᐋᕿᒋᐊᖅᑕᐅᔪᓐᓇᕐᓪᓗᒋ ᓄᓇᓕᖕᓂ ᐊᒥᑦᑐᕋᐅᑎᔪᖕᖏᒃᑯᓂ.

ᓇᐃᓈᖅᓯᒪᔪᑦ ᐅᓂᒃᑳᑦ

1. ᑕᒪᕐᒥ ᐊᖏᖃᑎᒌᖕᓂᒃᑯ ᐱᓕᕆᑦᑎᓂᐅᔪᑦ

ᑎᑎᖅᑐᒐᖅ ᐊᑖᓃᑦᑐᖅ *"ᓄᓇᕗᑦ ᒐᕙᒪᖔᑦ ᑐᓂᔭᐅᓯᒪᔪᑦ ᑕᒪᐃᓐᓂ ᐊᖏᖃᑎᒌᖕᓂᒃᑯᑦ ᐱᓕᕆᑦᑎᓂᐅᔪᑦ ᓇᓗᓇᐃᔭᐅᑎᑎᒍᑦ - ᐊᑭᖔᑎᒍᑦ"* ᑲᑎᑦᓯᒪᔪᓂ ᑕᒪᐃᓐᓂᑦ ᐱᓕᕆᑦᑎᓂᐅᔪᓂᑦ ᐊᑭᖔᑎᒍᑦ ᐊᒻᒪ ᓇᓗᓇᐃᔭᐅᑎᑎᒍᑦ.

"ᑕᒪᐃᓐᓂᑦ ᐱᓕᕆᑦᑎᓂᐅᔪᑦ" ᐃᓚᖃᖅᑐᑦ ᑕᒪᐃᓐᓂ ᐱᓕᕆᑦᑎᓂᐅᔪᓂ $5,000 ᐅᖔᑖᓂ. ᓴᕿᑎᑦᑎᓂᖅ $5,000 ᑭᒡᓕᖃᖅᑐᓂ ᐅᓂᒃᑳᓕᐅᕐᓂᕐᒧ ᐊᑐᖅᑕᐅᕐᑦ ᐊᑐᓕᕐᔭᐅᓯᒪᔪᓂ ᒪᓕᒐᓕᐅᖅᑎᓄᑦ. ᑖᓐᓇ ᐃᓚᖔ ᖃᐅᔨᓴᖅᑐᖅ ᐊᑭᖏᓐᓂ ᐊᒻᒪ ᐊᖏᑎᒋᓂᖏᓂ ᑕᒪᕐᒥ ᐱᓕᕆᑦᑎᓂᐅᔪᑦ ᑐᓂᔭᐅᓯᒪᔪᓂ ᐃᓄᐃᑦ, ᓄᓇᕗᑦ ᐊᒻᒪ ᐊᓯᖏᓐᓄᑦ.

ᓄᓇᕗᑦ ᒐᕙᒪᖔ
ᑐᓂᓯᖃᑦᑕᕐᓂᖅ ᑕᒪᐃᓐᓂ ᐱᓕᕆᑦᑎᓂᐅᔪᑦ ᖃᓄᐃᑦᑑᓂᖏᑦᑎᒍᑦ
ᐊᑭᖏᑦᑎᒍᑦ
2014/2015

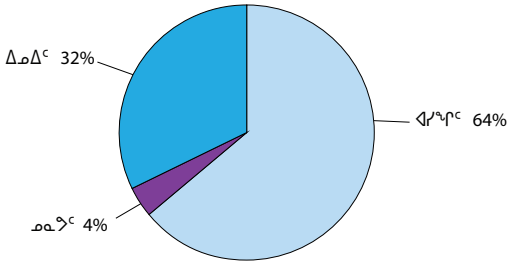

ᐅᓇ ᑎᑎᖅᑐᒐ ᖁᓛᓂ ᐊᒻᒪ ᐊᑖᓂ ᓇᓗᓇᐃᒃᑯᑎ ᓴᕿᑎᑦᑎᓯᒪᕐᑦ ᐊᑭᖏᓐᓂ ᐱᓕᕆᑦᑎᓂᐅᔪᑦ ᑐᓂᔭᐅᓯᒪᔪᓂ ᐃᓄᐃᑦ, ᓄᓇᕗᑦ ᐊᒻᒪ ᐊᓯᖏᑦ ᓇᒥᓂᓇᔭᖏᓐᓄᑦ.

2014/15-ᒥ ᑲᑎᕝᕙᒃ ᐊᑭᖏᑦᑎᒍᑦ ᑕᒪᐃᓐᓂ ᐱᓕᕆᑦᑎᓂᐅᔪᑦ ᐃᒪᓇᐅᓚᐅᕐᔪᖅ, $288,944,000 (ᑕᐅᓴᓐᓄ ᖃᓐᓂᑉᓈᖔᔪᑦ). $92,682,000 ᑐᓐᖓᑕᐅᓚᐅᕐᑐᖅ ᐃᓄᐃᑦ ᓇᒥᓂᖏᓐᓄᑦ (32%), $11,487,000 ᓄᓇᕗᑦ ᓇᒥᓂᖏᓐᓄᑦ (4%) ᐊᒻᒪ $184,775,000 ᐊᓯᖏᑦ ᓇᒥᓂᖏᓐᓄ (64%). ᐅᑭᓂ ᐅᓂᒃᑳᒥ, ᓇᒥᓂᓇᔭᐅᔪᑦ ᓇᓗᓇᐃᑦᑕᐅᓯᒪᔪᑦ ᐃᓄᐃᑦ ᐊᒻᒪ ᓄᓇᕗᑦ ᓇᒥᓂᓇᓂᖏᓐᓂᑦ ᐃᓚᐅᑎᑕᐅᕐᑦ ᐃᓄᐃᑦ ᓇᒥᓂᖏᓐᓂᑦ.

ᑐᓂᔭᐅᓯᒪᔪᑦ ᑕᒪᐃᓐᓂ ᐊᖏᖃᑎᒌᖕᓂᒃᑯᑦ ᐱᓕᕆᑦᑎᓂᐅᔪᑦ ᓇᓗᓇᐃᔭᐅᑎᑎᒍᑦ - ᐊᑭᖏᑦᑎᒍᑦ (ᑕᐅᓴᖏᓐᓂᑦ)

ᐅᑭᐅᖅ	ᑐᓂᔭᐅᓯᒪᔪᑦ		ᐃᓄᐃᑦ		ᓄᓇᕗᑦ		ᐊᓯᖏᑦ	
2014/15	$288,944	100%	$92,682	32%	$11,487	4%	$184,775	64%
2013/14	$351,989	100%	$140,119	40%	$36,187	10%	$175,683	50%
2012/13	$352,624	100%	$154,235	44%	$34,435	10%	$163,954	46%

ᐅᔾᔨᓇᓴᐊᖅᑲᖅᐳᓯ ᓇᓗᓇᐃᒃᑯᑎ ᐊᓯᖏ ᐅᑭᓂ ᐅᓂᒃᑳᒥ ᐃᓚᖃᖅᑐᖅ ᑲᒪᒋᔭᖃᑎᐊᕐᓂᕐᒧ ᐱᓕᕆᑦᑎᓂᐅᔪᓂ ᑐᓂᔭᐅᓯᒪᔪᓂ ᐋᓐᓂᐊᖃᕐᓇᖏᑦᑐᓕᕆᔨᒃᑯᓐᓂ ᐃᓄᓕᕆᔨᒃᑯᓐᓂᓗ, ᒥᑦᑕᕐᕕᖕᓂ ᑲᒪᒋᔭᖃᕐᓂᕐᒧ ᐊᒻᒪ CARS-ᑯᑦ ᐱᓕᕆᑦᑎᓂᕐᒧ ᑐᓂᔭᐅᓯᒪᔪᑦ ᐃᑯᓐᓕᐊᔪᓕᕆᔨᒃᑯᑦ ᐃᑎᑦᕋᔪᑎᓕᕆᔨᒃᑯᓐᓂᓗ ᐊᔾᔨᑦᑎᑦᑐᓄᑦ ᓄᓇᓕᖕᓂ ᐄᑦᒪᓚᐅᔪᓂ (ᓄᓇᓖᑦ ᒐᕙᒪᒋᔭᖏᓐᓄ ᑯᐊᐳᕇᕐᑯ) ᐊᒻᒪ ᑐᓴᐅᒪᔪᑎᓕᕆᓂᕐᒧ ᐱᓕᕆᑦᑎᓂᐅᔪᑦ ᓄᓇᕗᖕᓄ ᒐᕙᒪᒃᑯᓐᓂᓗ ᐱᔾᔪᑦᓯᕐᖅᑎᑯᓐᓂᑦ. ᐊᓯᖏᑦᑎᒍᑦ ᓇᓗᓇᐃᕐᑕᐅᓯᒪᔪᑦ ᐊᓯᖏᓐᓂ ᐱᓕᕆᓂᐅᔪᓂ ᐱᔾᔪᑎᖃᐅᖅᓱᑎ ᐅᑯᓇᓂ ᓇᓗᓇᐃᕐᑕᐅᓯᒪᖏᑦᑐᓂ ᐃᓄᐃᑦ ᐊᒻᒪ ᓄᓇᕗᑦ ᓇᒥᓂᖏᑦᑎᒍᑦ; ᑕᐃᒪᐃᓐᒥᔪᐃᑦ ᐊᒥᓱᑦ ᐱᓕᕆᑦᑎᔾᔪᑎᐅᔪᑦ ᑐᓂᔭᐅᓯᒪᔪᑦ ᓄᓇᕗᒻᒥᐅᑕᓄᑦ ᐱᓕᕐᕕᐅᔪᓄᑦᓗ.

ᐃᓚᐅᑎᖏᒃᑯᑦᑎᒍᑦ ᐱᓕᕆᑎᑦᑎᓂᐅᔪᑦ ᐊᑕᐅᓯᑐᐊᕐᒥ ᐱᑖᕐᕕᐅᖃᑦᑕᖅᑐᓂ/ᐃᒻᒥᒃᑰᖕᒐᔪᓄᑦᑐ, ᐊᖏᑦᕋᓇᔭᒥ ᑲᒪᒋᔭᕐᖃᕐᓂᖅ ᐊᒻᒪ ᒪᒥᔅᕐᕕᒋᔪᐃᑦ ᐋᓐᓂᐊᖅᑐᓂᒡᑐ ᐱᔾᑦᑎᕋᖅᑎᐅᔪᑦ, ᐄᐊᒻᒪᓚᐅᔪᑦ, ᓄᓇᓕᖕᓂ ᑯᐊᐳᕇᕐᐅᔪᑦ, ᐊᒻᒪ ᐊᔾᔨᖏᓐᓂ ᐱᓕᕆᖕᒐᔪᑦ ᐅᑯᑎᑐᓇᖅ QEC, ᖃᐅᔨᓯᒪᔭᒍᑦ ᐱᓕᕆᑎᑦᑎᓂᐅᔪᑦ ᐱᓕᕆᕐᕕᖕᓂ ᐅᑯᓇᓂ ᓇᓗᓇᐃᒃᑯᑎᒦᑦᑐᓂ ᐊᓯᖏ ᓴᕿᔭᖅᑎᑦᑎᓯᒪᔭᖅ ᓇᒥᓂᖅ ᐱᓕᕆᕐᕕᐅᔪᓂ ᓄᓇᕗᒻᒥ ᐱᒡᒍᓴᐅᑎᓂᒃᑯ ᐱᕕᖃᕈᓐᓇᖏᑦᑐᑦ, ᐅᕝᕙᓘᓐ ᐱᓕᕆᕐᕕᖕᒍᓪᓚᓇᒃᓯᒪᖏᒪᑕᓘᓐ. ᐃᓚᖏᑦᑎᒍᑦ ᑕᑯᓯᒪᔭᒍᑦ ᓄᓇᕗᑦᒥ ᑮᓇᐅᔭᓕᐅᕈᑎᐅᔪᑦ ᒥᑭᓐᓂᖏᓐ ᐊᖏᓪᓕᒋᐊᕈᓐᓇᖏᑦᑐᐃ ᐊᒻᒪ ᐊᓂᒍᐃᑦᑎᐊᖅᓯᒪᔪᓐᓇᐊᖏᑦᑐ ᐱᓕᕆᕐᕕᖃᓂᒃᑯᑦ ᓴᓇᕐᕕᐅᔪᓂᑦᓘᓐᓂᑦ. ᐊᒃᓯᕈᕐᓇᖅᑐᑦ ᐊᓂᒍᐃᑦᑎᐊᕐᓂᐊᕐᓗᓂᓗ ᐱᕈᖅᐸᓕᐊᓂᐊᕐᓗᓂᓗ ᐃᓚᖏᓐᓂ ᐱᓕᕆᐊᓂ ᐃᓚᖃᖅᐳᖅ ᓄᓇᕗᓐᓂ ᐱᓕᕆᕐᕕᖕᒍᔪᓐᓇᖅᑐᓂ ᓄᓇᕗᒻᒥ ᒥᑭᓐᓂᖏᓐᓄᑦ ᐊᒻᒪ ᐃᓄᖏ ᐅᖓᓯᒋᒃᑑᑎᐅᓪᓗᑎᒃ, ᖃᖓᑕᓲᑦᑎᑦᑎᓪᓗᓂᓗ ᐊᑭᑐᓗᐊᖅᓗᓂ ᑕᒫᓂ ᓄᓇᒃᓪᓘᓗᒥ, ᐃᖃᓇᐃᔭᓄᓪᓗ ᐊᔪᓗᐊᕐᑐᑦ, ᒪᑯᓄᖓ ᐃᖃᓇᐃᔭᒃᓴᓪᓚᓇᐅᕙᒃᑐᓂ ᐊᒻᒪ ᐱᔪᖕᓇᖅᓯᓯᒪᒻᒪᓇᒃᑐᓂᑦ ᐊᒻᒪ ᐱᓕᕆᕐᕕᒃᓴᓂᑦ, ᓴᕿᔭᓕᖅᑎᑦᑎᓂᕐᒥ ᐊᒻᒪ/ᐅᕝᕙᓘᓐ ᓂᐅᕐᕈᑎᖃᑦᑎᐊᕐᓂᕐᒥ, ᐊᒻᒪᓗ ᐱᓕᕆᐊᒥ ᐱᒋᐊᕐᓯᒃᑐᓂ ᑮᓇᐅᔭᖃᓪᓚᖕᓂ ᐊᑐᓇᐊᖃᕐᓇᖅᑐᓂ ᐊᐅᓚᑦᑎᓂᐊᕐᓗᓂ ᓇᒥᓂᖅ ᐱᓕᕆᐊᒥᑦ. ᑕᐃᒪᐃᖕᓂᖓᓄᑦ ᐊᐅᓚᑎᓂᐅᔪᖅ ᐊᒻᒪ ᓂᐅᕐᕈᑎᖃᕐᓯᖕᓂᐅᔪᖅ ᐃᓛᖕᓂᒃᑯᑦ, ᐃᓚᖏᖕᓂ ᐱᓕᕆᐊᓂᑦ, ᐊᒃᓯᕈᕐᓇᖅᑐᓂ ᐱᓕᕆᕈᓘᔭᕐᓇᖅᐳᖅ ᓄᓇᕗᒻᒥ ᐱᓇᓱᐊᕈᓘᔭᖅᐸᒃᑐᓄᑦ.

ᐊᓯᖏ ᐱᓕᕆᕐᕕᐅᕙᒃᑐ ᐊᒻᒪ ᑕᐅᑐᒃᑕᐅᔪᓐᓇᕐᒥᖓᑕ ᐋᕿᒃᓯᒪᓂᖏᓗᐊᕐᑐᓂ ᓂᐅᕐᕈᑎᖃᕐᓯᖕᓂᕐᒥ ᓄᓇᕗᒻᒥ ᒪᑯᓂᖓ ᓄᓇᕗᒻᒥ ᐱᓇᓱᐊᕈᓘᔭᖅᐸᒃᑐᓄᑦ ᐱᓗᐊᕐᑐᒥ ᐊᔪᖏᓪᓚᖕᓂᕐᒧ ᐱᔾᑦᑎᕋᐅᑎᓂ ᐊᒻᒪ ᐋᓂᐊᖃᖅᑕᐃᓕᓂᕐᒥ. ᐃᓚᖏ ᒪᑯᐊ ᐱᕐᑯᑏᑦ ᐱᔾᑦᑎᕋᐅᑏᑦᑐᑦ ᒐᕙᒪᒃᑯᖕᓂ ᐊᓯᖏᑦ ᐃᓗᐊᓃᖃᑕᐅᔪᑦ ᐅᑯᓂᖓ ᐃᓚᖃᖅᐳᖅ: ᑐᓴᐅᒪᔪᑎᓕᔪᑎᑦ, ᖃᕋᓴᐅᔭᓄ ᐃᓚᒃᓴᑦ, ᐃᓚᖕᓂᐊᕈᑎᒃᓴᑦ ᐅᖃᓕᒫᒐᐃᑦ, ᐃᓚᖕᓂᐊᖅᑎᑦᑎᓂᕐᒧ ᐃᒃᓗᔪᐊᒃᓴᓂ ᑎᑎᕋᐅᔭᕐᓂᖅᒧ ᐊᒻᒪ ᓴᓇᔪᑎᒃᓴᓂ ᐱᔾᑦᑎᕋᕐᖃᖅᑐᑦ ᐊᒻᒪ ᐊᔪᕈᖕᓂᖅᓴᖅᑎᑦᑎᓂᕐᒧ ᐊᒻᒪ ᖃᐅᔨᓯᖕᓂᕐᒧᑦ. ᓄᓇᕗᖕᓂ ᐱᔭᐅᔪᒪᔪᓂ ᐱᑕᖃᖏᓗᐊᕐᓂᖏᓐᓄᑦ, ᑕᒪᒃᑯᐊᓕ ᑕᐃᔭᐅᕙᒃᑐᑦ ᐊᑕᐅᓯᑐᐊᖅ ᐱᑖᕐᕕᐅᔪᖕᖅᑐᖅ. ᓇᓗᓇᐃᔭᕐᓯᒪᔪᑦ ᐊᖏᖅᑲᑎᖏᖕᓂᒃᑯ ᐱᓕᕆᑎᑦᑎᓂᐅᔪ ᑐᓂᔭᐅᔪᕕᓐ ᓄᓇᕗᑦ ᒐᕙᒪᖕᒐᓄ ᐅᓂᒃᑲᐅᓯᐅᖃᑦᑕᖅᐳᑦ ᐊᕐᕌᒍᑕᒫ ᑕᐃᔭᐅᔪᖅ **ᐱᓕᕆᖅᑎᑦᑎᓂᕐᒧ ᖃᓄᐃᓕᐅᕐᐸᓕᐊᓂᕐᒧ ᐅᓂᒃᑳᑦ.**

ᐊᑖᓂ ᑎᑎᖅᑐᒐᖅ *“ᓄᓇᕗᑦ ᒐᕙᒪᒃᑯ ᑐᓂᓯᖃᑦᑕᕐᓂᖏᑦ ᑕᒪᐃᓐᓂ ᐱᓕᕆᑎᑦᑎᓂᐅᔪᓂ ᖃᓄᐃᑦᑑᓂᖏᑦᑎᒍᑦ - ᐊᖏᓂᖏᑦᑎᒍᑦ”* ᑲᑎᓯᒪᓪᓗᑎᒃ ᑕᒪᐃᓐᓂ ᐱᓕᕆᑎᑦᑎᓂᐅᔪᑦ ᐊᖏᓂᖏᑦᑎᒍᑦ ᖃᓄᐃᑦᑑᓂᖏᑦᑎᒍᓪᓗ.

ᓄᓇᕗᑦ ᒐᕙᒪᖓ
ᑐᓂᓯᖃᑦᑕᕐᓂᖅ ᐱᓕᕆᑎᑦᑎᔪᑎᓂᑦ ᑐᓂᔭᐅᔪᓂ ᖃᓄᐃᑦᑑᓂᖏᑦᑎᒍᑦ
ᐊᖏᓂᖏᑦᑎᒍᑦ
2014-2015

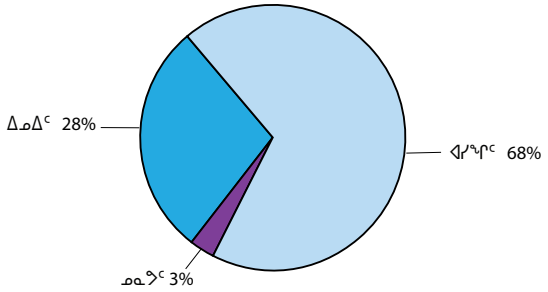

ᑐᓂᓯᖃᑦᑕᕐᓂᐅᔪᑦ ᑕᒪᐃᓐᓂ ᐱᓕᕆᑎᑦᑎᓂᐅᔪᓂ ᑐᓂᔭᐅᓂᑯᑦ ᖃᓄᐃᑦᑑᓂᖏᑦᑎᒍᑦ - ᐊᖏᓂᖏᑦᑎᒍᑦ

ᐅᑭᐅᖅ	ᑐᓂᔭᐅᔪᑦ		ᐃᓄᐃᑦ		ᓄᓇᕗᑦ		ᐊᓯᖏᑦ	
2014/15	2,002	100%	567	28%	65	3%	1,370	68%
2013/14	1,909	100	563	29	58	3	1,288	67
2012/13	1,814	100	533	29	72	4	1,209	67

ᐅᓇ ᑎᑎᖅᑐᒐᖅ ᐊᒻᒪ ᓇᓗᓇᐃᒃᑯᑎ ᖁᓛᓂ ᓴᕿᑎᑦᑎᓯᒪᔪᑦ ᐊᖏᓂᖏᑦᑎᒍ (ᐅᕝᕙᖏᑦᑎᒍᑦ) ᐱᓕᕆᑎᑦᑎᓂᐅᔪᑦ ᑐᓂᔭᐅᓯᒪᔪᓂ ᐃᓄᐃᑦ, ᓄᓇᕗᑦ ᐊᒻᒪ ᐊᓯᖏᑦ ᓇᒥᓂᓇᔭᖏᓐᓄᑦ.

ᑲᑎᓕᒫᖅᓗᑎᒃ ᖃᔅᓯᐅᓂᖏᑦᑎᒍ ᑕᒪᐃᓐᓂ ᐱᓕᕆᑎᑦᑎᓂᐅᔪᑦ 2,002-ᖕᒍᓚᐅᕐᑐᑦ. ᐃᓄᐃᑦ ᑐᓂᔭᐅᓪᓗᑎᒃ 567 ᐅᕝᕙᓘᓐ 28%, ᓄᓇᕗᑦ ᑐᓂᔭᐅᓪᓗᑎᒃ 65-ᓂ (3%) ᐊᒻᒪ 1,370 ᑐᓂᔭᐅᓪᓗᑎᒃ ᐊᓯᖏᓐᓄ (68%). ᐅᑯᐊ ᓇᓗᓇᐃᒍᑎᐅᔪᑦ 4.8%-ᒥ ᐱᕈᖅᐸᓕᕐᓂᖏᓐᓂ ᐱᓕᕆᑎᑦᑎᓂᐅᔪᑦ ᑐᓂᔭᐅᓂᑯᑦ. ᐊᖏᓂᖏᑦᑎᒍ ᑐᓂᔭᐅᔪᑦ “ᐊᓯᖏᑦ”ᓄ ᐊᖏᓪᓕᒋᐊᖅᓯᒪᔭᖅ 6.3%-ᒥ.

ᐊᑖᓂ ᑎᑎᖅᑐᒐᖅ "ᓄᓇᕗᑦ ᒐᕙᒪᒃᑯ ᑐᓂᓯᖃᑦᑕᕐᓂᖏᑦ ᑕᒪᐃᓐᓂ ᐱᓕᕆᑎᑦᑎᓂᐅᔪᓂ ᖃᓄᐃᑦᑑᓂᖏᑦᑎᒍᑦ - ᐊᑭᖏᑦᑎᒍᑦ" ᓇᐃᓈᕐᓯᒪᔪᒃᑯ ᓴᕿᑎᑦᑎᓯᒪᕗᖅ ᑐᓂᓯᓂᐅᖃᑦᑕᖅᑐᓂ ᐱᓕᕆᑎᑦᑎᓂᕐᒥ ᖃᓄᐃᑦᑑᓂᖏᑦᑎᒍᑦ ᑐᓂᔭᐅᔪᑦ ᐅᑯᓄᖓ ᐃᓄᐃᑦ, ᓄᓇᕗᑦ, ᐊᒻᒪ ᐊᓯᖏᑦ ᐊᑭᖏᑦᑎᒍᑦ.

ᓄᓇᕗᑦ ᒐᕙᒪᖓ
ᑐᓂᓯᖃᑦᑕᕐᓂᖅ ᐱᓕᕆᑎᑦᑎᔾᔪᑎᓂᑦ ᑐᓂᔭᐅᔪᓂ ᖃᓄᐃᑦᑑᓂᖏᑦᑎᒍᑦ
ᐊᑭᖏᑦᑎᒍᑦ
2014/2015

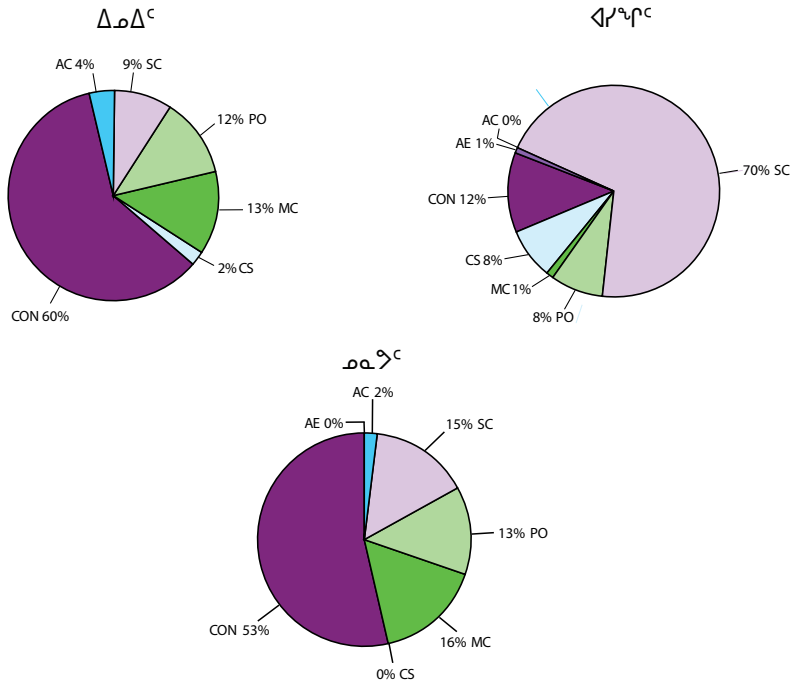

ᑐᓂᓯᓂᐅᖃᑦᑕᖅᑐᑦ ᐱᓕᕆᑎᑦᑎᓂᕐᓂᑦ ᑐᓂᔭᐅᔪᓂ ᖃᓄᐃᑦᑑᓂᖏᑦᑎᒍᑦ - ᐊᑭᖏᑦᑎᒍᑦ 2014/15 (ᑕᐅᔾᖏᓐᓂ)

ᖃᓄᐃᑦᑑᓂᖓ	ᑐᓂᔭᐅᔪᑦ		ᐃᓄᐃᑦ		ᓄᓇᕗᑦ		ᐊᓯᖏᑦ	
ᖃᖓᑕᓲᒃᑯᖅᑎᑦᑎᓂᖅ (AC)	$ 4,323	1%	$ 3,602	4%	$ 276	2%	$ 445	-%
ᑎᑎᕋᐅᔭᕐᓂᖅ/ᓴᓇᔭᕆᐊᓕᓕᕆᓂᖅ (AE)	2,740	1	-	-	39	-	2,701	1
ᓴᓇᓂᖅ (CON)	83,353	29	55,655	60	6,067	53	21,631	12
ᖃᐅᔨᒋᐊᕐᓂᕐᒥᑦ ᐱᔨᑦᑎᕋᐅᑎᑦ (CS)	17,047	6	2,018	2	27	-	15,002	8
ᒥᑭᑦᑐᑦ ᓴᓇᓂᐅᔪᑦ ᐅᑭᕙᓘᓐᓂᑦ ᐊᑲᒃᓯᒪᓂᕐᒧᑦ ᐱᔨᑦᑎᕋᐅᑎᑦ (MC)	15,867	5	12,286	13	1,872	16	1,709	1
ᓂᐅᕕᕈᓐᓇᐅᑎᑦ (PO)	26,311	9	10,684	12	1,481	13	14,146	8
ᐱᔨᑦᑎᕋᐅᑎᓄᑦ ᐱᓕᕆᑎᑦᑎᓂᐅᔪᑦ (SC)	139,304	48	8,437	9	1,726	15	129,141	70
ᑲᑎᕈᑎᒃ	$288,945	100%	$ 92,682	100%	$11,488	100%	$184,775	100%

2013/14
(ᑕᐅᔾᖏᓐᓂ)

ᖃᓄᐃᑦᑑᓂᖓ	ᑐᓂᔭᐅᔪᑦ		ᐃᓄᐃᑦ		ᓄᓇᕗᑦ		ᐊᓯᖏᑦ	
ᖃᖓᑕᓲᒃᑯᖅᑎᑦᑎᓂᖅ (AC)	$ 33,407	9%	$ 3,526	11%	$ 163	-%	$ 29,718	89%
ᑎᑎᕋᐅᔭᓂᖅ/ᓴᓇᔭᕆᐊᓕᕆᓂᖅ (AE)	7,801	2	-	-	40	1	7,761	99
ᓴᓇᓂᖅ (CON)	171,158	49	105,793	62	29,736	17	35,629	21
ᖃᐅᔨᒋᐊᕐᓂᕐᒥᑦ ᐱᔨᑦᑎᕋᐅᑎᑦ (CS)	10,712	3	1,888	18	141	1	8,683	81
ᒥᑭᑦᑐᑦ ᓴᓇᓂᐅᔪᑦ ᐅᑯᑦᓱᓐᓂᑦ ᐋᕿᒃᓯᒪᓂᕐᒧᑦ ᐱᔨᑦᑎᕋᐅᑎᑦ (MC)	16,202	5	10,523	65	3,737	23	1,942	12
ᓂᐅᕕᕈᓐᓇᐅᑎᑦ (PO)	20,051	6	9,031	45	22	-	10,998	55
ᐱᔨᑦᑎᕋᐅᑎᓄᑦ ᐱᓕᕆᑦᑎᓂᐅᔪᑦ (SC)	92,659	26	9,358	10	2,348	3	80,953	87
ᑲᑎᕝᕕᒃ	$ 351,990	100%	$ 140,119	40%	$36,187	10%	$175,684	50%

2012/13
(ᑕᐅᔾᖏᓐᓂ)

ᖃᓄᐃᑦᑑᓂᖓ	ᑐᓂᔭᐅᔪᑦ		ᐃᓄᐃᑦ		ᓄᓇᕗᑦ		ᐊᓯᖏᑦ	
ᖃᖓᑕᓲᒃᑯᖅᑎᑦᑎᓂᖅ (AC)	$ 4,277	1%	$ 2,738	64%	$ -	-%	$ 1,539	36%
ᑎᑎᕋᐅᔭᓂᖅ/ᓴᓇᔭᕆᐊᓕᕆᓂᖅ (AE)	7,411	2	7	-	692	9	6,712	91
ᓴᓇᓂᖅ (CON)	85,715	24	55,545	65	29,480	34	690	1
ᖃᐅᔨᒋᐊᕐᓂᕐᒥᑦ ᐱᔨᑦᑎᕋᐅᑎᑦ (CS)	32,615	9	1,304	4	1,507	5	29,804	91
ᒥᑭᑦᑐᑦ ᓴᓇᓂᐅᔪᑦ ᐅᑯᑦᓱᓐᓂᑦ ᐋᕿᒃᓯᒪᓂᕐᒧᑦ ᐱᔨᑦᑎᕋᐅᑎᑦ (MC)	10,595	3	6,945	66	1,480	14	2,170	20
ᓂᐅᕕᕈᓐᓇᐅᑎᑦ (PO)	19,884	6	10,560	53	99	-	9,225	46
ᐱᔨᑦᑎᕋᐅᑎᓄᑦ ᐱᓕᕆᑦᑎᓂᐅᔪᑦ (SC)	192,128	54	77,137	40	1,177	1	113,814	59
ᑲᑎᕝᕕᒃ	$ 352,625	100%	$ 154,236	44%	$34,435	10%	$163,954	46%

ᐅᓇ ᐃᓚᒋᔭᐅᒃᑲᓐᓂᕐᒧᖅ ᖃᐅᔨᓴᖅᓯᒪᔪᖅ ᖃᓄᖅ ᑐᓂᓯᖃᑦᑕᕆᐊᒃᓴᖏᓐᓂ ᐅᑯᓂᖓ 7-ᓂ ᐊᑐᖅᑕᐅᓂᖅᓴᐅᕙᒃᑐᓂᑦ ᐊᖏᕈᑎᑎᒍᑦ ᐱᓕᕆᑦᑎᓂᕐᒧ ᓄᓇᕗᑦ ᒐᕙᒪᒃᑯᓐᓂᑦ, ᐊᑭᖏᑦᑎᒍᑦ ᐅᑯᓂᖓ ᐃᓄᐃᑦ, ᓄᓇᕗᑦ ᐊᒻᒪ ᐊᓯᖏᓐᓂ. ᓇᓗᓇᐃᔭᐅᑎᓂ ᓴᕿᑎᑦᑎᓯᒪᔪᖅ ᐊᑭᖏᓐᓂ ᐱᓕᕆᑦᑎᓂᐅᔪᑦ ᖃᓄᐃᑦᑑᓂᖏᑦᑎᒍᑦ. ᑎᑎᖅᑐᒐᖅ ᓯᕗᓪᓕᐅᓴᕐᑐᒥ ᓇᓗᓇᐃᔭᐅᑎᓂ ᓴᕿᔭᖅᑎᑦᑎᔪᖅ ᑐᓂᓯᖃᑦᑕᕐᓂᕐᒥ ᐱᓕᕆᐊᒃᓴᓂ ᑮᓇᐅᔭᑎᒍᑦ ᐅᑯᓂᖓ ᐃᓄᐃᑦ, ᓄᓇᕗᑦ ᐊᒻᒪ ᐊᓯᖏᓐᓄ ᑕᒪᐃᓐᓄ ᐊᖏᕈᑎᑎᒍᑦ ᐱᓕᕆᑦᑎᓂᐅᔪᓄᑦ. ᓲᕐᓗ, 2014/15-ᒥ ᐅᑯᓐᖓ $92,682,000 ᑐᓂᔭᐅᓚᐅᕐᑐᑦ ᐃᓄᐃᑦ ᓇᖏᓂᖏᓐᓄᑦ, 9% ᐱᔨᑦᑎᕋᕐᓂᕐᒧ ᐱᓕᕆᑦᑎᓂᕐᒨᖓᔪᑦ ᐊᒻᒪ 60% ᐊᖏᔪᓄᑦ ᓴᓇᓂᕐᒨᖓᓪᓗᑎᒃ.

ᐃᓄᐃᑦ ᐊᒻᒪ ᓄᓇᕗᑦ ᐱᓕᕆᕐᕕᖏ, ᑐᓂᔭᐅᓂᕐᓴᐅᖃᑦᑕᖅᑐᑦ ᐊᖏᓂᖏᑦᑎᒍᑦ ᐅᓄᕐᓂᕐᓴᒥ ᐅᑯᑎᒎᓇᖅ ᖃᖓᑕᓲᒃᑯᖅᑎᑦᑎᓂᕐᒧ ᐱᓕᕆᑦᑎᓂᕐᒥ (88%); ᐅᓇ ᓴᕿᔭᖅᑎᑦᑎᔪᖅ 83%-ᒥ ᑕᒪᐃᓐᓂ ᖃᖓᑕᓲᒃᑯᖅᑎᑦᑎᓂᕐᒧ ᐊᑭᖏᑦᑎᒍᑦ 2014/15-ᒥ.

ᐃᓄᐃᑦ ᐊᒻᒪ ᓄᓇᕗᑦ ᓇᖏᓂᖏ ᑐᓂᔭᐅᓂᖅᓴᐅᖃᑦᑕᕐᑐᑦ ᐊᖏᓂᖏᑦᑎᒍᑦ ᐅᑯᓂᖓ ᒥᑭᑦᑐᓂᑦ ᐊᒻᒪ ᐊᖏᔪᓂᒃᓗ ᓴᓇᓂᕐᒧᑦ ᐱᓕᕆᑦᑎᔾᔪᑎᓂᒃ.

ᓇᓗᓇᐃᒃᑯᑎᐃᔪᑦ ᖁᓛᓂ ᓇᓗᓇᐃᕐᓯᓯᒪᕐᑐᑦ ᑲᑎᓯᒪᔪᓪᓗᑎᒃ ᐊᑭᖏ ᒥᒃᓱᒋᐊᕐᓯᒪᓂᖏᓐᓂ 18%-ᒥ 2014/15-ᖓᑎᓪᓗᒍ ᑭᓯᐊᓂ, ᐊᑭᖏᑦᑎᒍᑦ ᐊᖏᕈᑎᑎᒍᑦ ᐱᓕᕆᑦᑎᓂᐅᔪᑦ ᐅᑯᓂᖓ ᐊᓯᖏᑦ ᐊᖏᒡᓕᒋᐊᖅᐳᖅ 5%-ᒥ.

ᐊᕐᕌᒍᓂ ᐱᖓᓱᓂ ᐅᓂᒃᑳᓕᐊᓇᓯᒪᔭᑦᑎᓐᓂ, ᑕᑯᓯᒪᔪᒍ ᑲᑎᓯᒪᔪᓪᓗᑎᒃ ᐅᑯᐊ ᐃᓄᐃᑦ ᐊᒻᒪ ᓄᓇᕗᑦ ᓇᖏᓂᓇᔭᖏ ᑐᓂᔭᐅᓯᒪᓂᕐᓴᐅᕐᑐᑦ ᐊᑭᖏᑦᑎᒎᖓᓂᖏᑦᑎᒍᑦ ᐅᑯᐊ ᐊᖏᔪᑦ ᐱᓕᕆᐊᒃᓴᓕᕆᓂᕐᒧᑦ ᐊᒻᒪᓗ ᑐᓂᔭᐅᓂᕐᓴᐅᓪᓗᖏ ᖃᔅᓯᐅᓂᖏᑦᑎᒍᑦ.

ᐊᑖᓂ ᑎᑎᖅᑐᒐᖅ "ᓄᓇᕗᑦ ᒐᕙᒪᒃᑯ ᑐᓂᓯᖃᑦᑕᕐᓂᖏᑦ ᑕᒪᐃᓐᓂ ᐱᓕᕆᑎᑦᑎᓂᐅᔪᓂ ᖃᓄᐃᑦᑑᓂᖏᑦᑎᒍᑦ - ᐊᖏᓂᖏᑦᑎᒍᑦ" ᓇᐃᓈᕐᓯᒪᔪᒃᑯ ᓴᕿᑎᑦᑎᓯᒪᕗᖅ ᑐᓂᓯᓂᐅᖃᑦᑕᖅᑐᓂ ᐱᓕᕆᑎᑦᑎᓂᕐᒥ ᐊᖏᓂᖏᑦᑎᒍ.

ᓄᓇᕗᑦ ᒐᕙᒪᖓ
ᑐᓂᓯᖃᑦᑕᕐᓂᖅ ᐱᓕᕆᑎᑦᑎᔾᔪᑎᓂᑦ ᑐᓂᔭᐅᔪᓂ ᖃᓄᐃᑦᑑᓂᖏᑦᑎᒍᑦ
ᐊᖏᓂᖏᑦᑎᒍᑦ
2014/2015

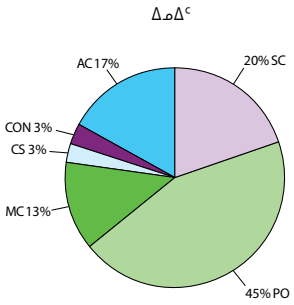

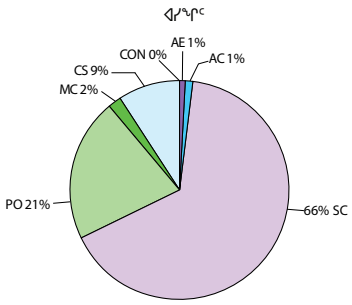

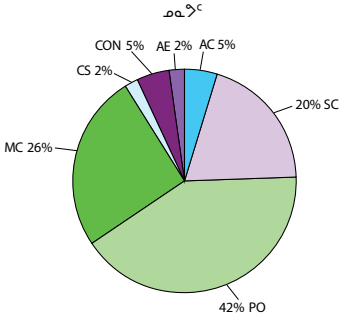

ᑐᓂᓯᓂᐅᖃᑦᑕᖅᑐᑦ ᐱᓕᕆᑎᑦᑎᓂᕐᒥ ᑐᓂᔭᐅᔪᓂ ᖃᓄᐃᑦᑑᓂᖏᑦᑎᒍᑦ - ᐊᖏᓂᖏᑦᑎᒍᑦ

2014/15

ᖃᓄᐃᑦᑑᓂᖓ	ᑐᓂᔭᐅᔪᑦ		ᐃᓄᐃᑦ		ᓄᓇᕗᑦ		ᐊᓯᖏᑦ	
ᖃᖓᑕᓲᒃᑯᕐᑎᑦᑎᓂᖅ (AC)	110	5%	94	17%	3	5%	13	1%
ᑎᑎᕋᐅᔭᕐᓂᖅ/ᓴᓇᔭᕆᐊᓕᓕᕆᓂᖅ (AE)	16	1	-	-	1	2	15	1
ᓴᓇᓂᖅ (CON)	24	1	18	3	3	5	3	-
ᖃᐅᔨᒋᐊᕐᓂᕐᒥᑦ ᐱᔨᑦᑎᕋᐅᑎᑦ (CS)	147	7	17	3	1	2	129	9
ᒥᑭᑦᑐᑦ ᓴᓇᓂᐅᔪᑦ ᐅᓐᖑᓗᓐᓂᑦ ᐋᕿᒃᓯᒪᓂᕐᒧᑦ ᐱᔨᑦᑎᕋᐅᑎᑦ (MC)	110	5	72	13	17	26	21	2
ᓂᐅᕕᒋᓐᓇᐅᑎᑦ (PO)	563	28	254	45	27	42	282	21
ᐱᔨᑦᑎᕋᐅᑎᓄᑦ ᐱᓕᕆᑎᑦᑎᓂᐅᔪᑦ (SC)	1,032	52	112	20	13	20	907	66
ᑲᑎᕈᑎᒃ	2,002	100%	567	100%	65	100%	1,370	100%

2013/14

ᖃᓄᐃᑦᑑᓂᖓ	ᑐᓂᔭᐅᔪᑦ		ᐃᓄᐃᑦ		ᓄᓇᕗᑦ		ᐊᓯᖏᑦ	
ᖃᖓᑕᓲᒃᑯᕐᑎᑦᑎᓂᖅ (AC)	138	7%	101	73%	2	1%	35	25%
ᑎᑎᕋᐅᔭᕐᓂᖅ/ᓴᓇᔭᕆᐊᓕᓕᕆᓂᖅ (AE)	21	1	-	-	1	5	20	95
ᓴᓇᓂᖅ (CON)	28	1	19	68	6	21	3	11
ᖃᐅᔨᒋᐊᕐᓂᕐᒥᑦ ᐱᔨᑦᑎᕋᐅᑎᑦ (CS)	123	6	17	14	1	1	105	85
ᒥᑭᑦᑐᑦ ᓴᓇᓂᐅᔪᑦ ᐅᓐᖑᓗᓐᓂᑦ ᐋᕿᒃᓯᒪᓂᕐᒧᑦ ᐱᔨᑦᑎᕋᐅᑎᑦ (MC)	102	5	69	68	17	17	16	16
ᓂᐅᕕᒋᓐᓇᐅᑎᑦ (PO)	636	33	248	39	3	-	385	61
ᐱᔨᑦᑎᕋᐅᑎᓄᑦ ᐱᓕᕆᑎᑦᑎᓂᐅᔪᑦ (SC)	861	45	109	13	28	3	724	84
ᑲᑎᕈᑎᒃ	1,909	100%	563	29%	58	3%	1,288	67%

2012/13

ᖃᓄᐃᑦᑑᓂᖕᒐ	ᑐᓂᔭᐅᔪᑦ		ᐃᓄᐃᑦ		ᓄᓇᕗᑦ		ᐊᓯᖏᑦ	
ᖃᖓᑕᓲᒃᑯᕐᑎᑦᑎᓂᖅ (AC)	107	6%	67	63%	-	-%	40	37%
ᑎᑎᕋᐅᔭᕐᓂᖅ/ᓴᓇᔭᕆᓕᕆᓂᖅ (AE)	30	2	1	3	3	10	26	87
ᓴᓇᓂᖅ (CON)	16	1	10	63	5	31	1	6
ᖃᐅᔨᒋᐊᕐᓂᕐᒥᑦ ᐱᔨᑦᑎᕋᐅᑎᑦ (CS)	232	13	16	7	16	7	200	86
ᒥᑭᑦᑐᑦ ᓴᓇᓂᐅᔪᑦ ᐅᑭᒋᓐᓂᑦ ᐋᕿᒃᓯᒪᓂᕐᒧᑦ ᐱᔨᑦᑎᕋᐅᑎᑦ (MC)	59	3	36	61	13	22	10	17
ᓂᐅᕕᒋᓐᓇᐅᑎᑦ (PO)	480	26	282	59	6	1	192	40
ᐱᔨᑦᑎᕋᐅᑎᓄᑦ ᐱᓕᕆᑎᑦᑎᓂᐅᔪᑦ (SC)	890	49	121	14	29	3	740	83
ᑲᑎᕈᑎᒃ	1,814	100%	533	29%	72	4%	1,209	67%

ᐅᓇ ᐃᓚᒋᔭᐅᑎᑕᐅᔪᖅ ᖃᐅᔨᓴᕈᑎᐅᕐᖅ ᐊᖏᓂᖏᑦᑎᒍ ᑐᓂᔭᐅᖃᑦᑕᖅᑐᓂ ᐅᑯᑎᒎᓇᖅ 7-ᖓᔪᓂ ᐊᖏᖃᑎᒌᖕᓂᒃᑯ ᐱᓕᕆᑎᑦᑎᓂᐅᔪᑦ ᖃᓄᐃᑦᑑᓂᖏᑦᑎᒍᑦ ᐊᑐᖅᑕᐅᕙᒃᑐᓂ ᓄᓇᕗᑦ ᒐᕙᒪᑯᓐᓂᑦ, ᐊᖏᓂᖏᑦᑎᒍᑦ, ᐅᑯᓄᖓ ᐃᓄᐃᑦ, ᓄᓇᕗᑦ ᐊᒻᒪ ᐊᓯᖏᑦ ᓇᒥᓂᓇᔭᐅᒧᓄᑦ. ᓇᓗᓇᐃᒃᑯᑎ ᖁᓛᓂ ᓇᓗᓇᐃᕐᓯᕗᖅ ᐊᖏᑎᒋᓂᖏᓐ ᐊᑐᓂ ᐱᓕᕆᑎᑦᑎᓂᐅᔪᑦ ᖃᓄᐃᑦᑑᓂᖏᑦᑎᒍᑦ. ᑎᑎᖅᑐᒐᖅ ᓇᓗᓇᐃᕐᓯᕗᖅ ᐊᖏᓂᖏᓐᓂ ᐱᓕᕆᑎᑦᑎᓂᐅᔪᑦ ᑐᓂᔭᐅᓂᑯᑦ ᐅᑯᓄᖓ ᐃᓄᐃᑦ, ᓄᓇᕗᑦ ᐊᒻᒪ ᐊᓯᖏᑦ ᓇᒥᓂᓇᔭᖏᓐᓄ ᖃᓄᐃᑦᑑᓂᖏᑦᑎᒍᑦ ᐱᓕᕆᑎᑦᑎᓂᐅᔪᑦ.

ᐊᕐᕌᒍᓕᑐᓂ 6-ᓂ, ᑲᑎᓯᒪᔪᑎᒃ ᐃᓄᐃᑦ ᐊᒻᒪ ᓄᓇᕗᑦ ᓇᒥᓂᓇᔭᖏᑦ ᐱᓕᕆᑎᐊᖅᓯᒪᓛᖑᕗᑦ ᐅᑯᑎᒎᓇᖅ ᐊᖏᔪᓂ ᓴᓇᔭᐊᓕᖕᓂᑦ, ᒥᑭᑦᑐᓂᒃ ᓴᓇᔭᐊᓕᖕᓂᑦ ᐊᒻᒪ ᓱᕋᒃᓯᒪᔪᓕᕆᓂᕐᒥ ᖃᖓᑕᓲᒃᑯᖅᑎᑦᑎᓂᕐᒧᓪᓗ. 2013/14-ᒥ ᓇᐃᓴᐅᑏ ᓴᕿᑎᑦᑎᓯᒪᔪᑦ ᐅᑯᐊ ᑲᑎᓯᒪᔪᑎᒃ ᐃᓄᐃᑦ ᐊᒻᒪ ᓄᓇᕗᑦ ᓇᒥᓂᓇᔭᖏ ᐱᒡᒍᓴᐅᑎᑦᑎᓂᐊᕐᓂᖅᓴᐅᓚᐅᕐᑐᑦ ᐅᑯᓇᓂ ᒥᑭᑦᑐᓂ ᓴᓇᔭᐊᓕᖕᓂ ᐊᒻᒪ ᓱᕋᒃᓯᒪᔪᓕᕆᓂᕐᒧ ᐱᔨᑦᑎᕋᐅᑎᓂᑦ (85% ᑲᑎᓯᒪᔪᑎ ᐊᖏᓂᖏᑦᑎᒍᑦ), ᖃᖓᑕᓲᒃᑯᖅᑎᑦᑎᓂᖅ (74% ᑲᑎᓯᒪᔪᑎ ᐊᖏᓂᖏᑦᑎᒍᑦ) ᐊᒻᒪ ᓴᓇᔪᓕᕆᓂᖅ (89% ᑲᑎᓯᒪᔪᑎ ᐊᖏᓂᖏᑦᑎᒍᑦ). 2014/15-ᒥ, ᓇᓗᓇᐃᒃᑯᑎᐅᔪᑦ ᓴᕿᑎᑦᑎᓯᒪᔭᑦ ᐃᓄᐃᑦ ᐊᒻᒪ ᓄᓇᕗᑦ ᓇᒥᓂᓇᔭᖏ ᓵᓚᖃᖅᓯᒪᓂᕐᓴᐅᓂᖏᓐᓂ ᒪᑯᓂᖓ ᒥᑭᑦᑐᓂ ᓴᓇᔭᐊᓕᖕᓂ ᐊᒻᒪ ᓱᕋᒃᓯᒪᔪᓕᕆᓂᕐᒧ ᐱᔨᑦᑎᕋᐅᑎᓂᑦ (80%) ᐊᖏᔪᓂ ᓴᓇᔭᐊᓕᖕᓂ (88%).

2014/15-ᒥ, ᑲᑎᓯᒪᔪᑎ ᐃᓄᐃᑦ ᐊᒻᒪ ᓄᓇᕗᑦ ᓇᒥᓂᓇᔭᖏ ᑐᓂᔭᐅᓯᒪᔭᑦ ᐊᑦᑎᖕᓂᖅᐸᓂ ᐱᓕᕆᑎᑦᑎᓂᕐᒥ ᐅᑯᓇᓂ ᑎᑎᕋᐅᔭᕐᓂᕐᒧ ᐊᒻᒪ ᓴᓇᔭᐊᓕᕆᓂᕐᒧᑦ (6%), ᐱᔨᑦᑎᕋᐅᑎᓄ ᐱᓕᕆᑎᑦᑎᓂᐅᔪᓄᑦ (12%) ᐊᒻᒪ ᖃᐅᔨᒋᐊᕐᓂᕐᒥᑦ ᐱᔨᑦᑎᕋᐅᑎᓄ (13%). ᑕᒪᓐᓇᓕ ᑕᐃᒪᐃᖏᓐᓇᓗᒃᑐᖅ ᐊᕐᕌᒍᓂ 8-ᓂ. ᐃᒪᓐᓇᐃᒡᒍᖓᒪ, ᐃᓄᐃᑦ ᐊᒻᒪ ᓄᓇᕗᑦ ᓇᒥᓂᖏ ᐱᒡᒍᓴᐅᑎᓂᒃᑯ ᓵᓚᖃᕐᓂᕐᓴᐅᕐᖃᑕᖅᑐᑦ ᒪᑯᓂᖓ ᖃᖓᑕᓲᒃᑯᕐᑎᑦᑎᓂᒃᑯᑦ, ᓴᓇᔭᐊᓕᖕᓄᑦ, ᒥᑭᑦᑐᓂ ᓴᓇᔭᐊᓕᖕᓄᑦ ᐊᒻᒪ ᓂᐅᕕᒋᓐᓇᐅᑎᓄᑦ ᐱᕐᑯᑎᒃᓴᓂᑦ.

ᐊᕐᕌᒍ 6-ᖓᓕᖅᑐᓂ 2007/08-ᒥ 2012/13-ᒧ, ᑲᑎᓯᒪᔪᑎ ᐃᓄᐃᑦ ᐊᒻᒪ ᓄᓇᕗᑦ ᓇᒥᓂᖏ ᑐᓂᔭᐅᓯᒪᔭᑦ 57 - 62%-ᓂ ᓂᐅᕕᒋᓐᓇᐅᑎᓄ. 2013/14-ᒥ ᑕᑯᔭᒍ ᑕᒪᓐ ᑲᑦᓯᒪᓂᖓᓂ ᐅᔭᖓ 39%-ᒧᑦ. 2014/15-ᒥ ᖁᕝᕙᓇᐊᖃᖕᓂᓯᒪᓕᖅᑐᖅ 50%-ᒧ.

ᐊᕐᕌᒍ 9-ᖓᔪᑦ ᓇᓗᓇᐃᔭᖅᑕᐅᕙᓪᓕᐊᓂᐅᔪᑦ (2006/07-ᒥ 2014/15-ᒧ), ᐊᖏᓂᐅᔪᑦ ᐊᖏᖃᑎᒌᒍᑎᑯᑦ ᐱᓕᕆᑎᑦᑎᓂᐅᔪᑦ ᐅᑯᓄᖓ ᐊᓯᖏᑦ ᓇᒥᓂᖏᓐᓄᑦ ᐅᑯᐊ ᕿᑎᐊᓃᑉᐳᖅ 54-68%. ᑕᐃᒪᐃᑎᓪᓗᒍ ᑕᒪᒃᑯᐊ ᐅᓄᕐᓂᐅᔪᑦ ᐱᓕᕆᑎᑦᑎᓂᐅᔪᑦ ᐱᕈᖅᐸᓪᓕᐊᓪᓗᑎᒃ, ᒪᑯᐊ ᓇᓗᓇᐃᒃᑯᑎᒃᑯ ᐊᓯᖏᑦ ᓇᒥᓂᓇᔭᖏᓐᓄᑦ ᑐᓂᔭᐅᔪᑦ ᐊᒻᒪ ᑲᑎᓯᒪᔪᑎᒃ ᐃᓄᐃᑦ ᐊᒻᒪ ᓄᓇᕗᑦ ᓇᒥᓂᖏᓐ ᑐᓂᔭᐅᔪᑦ 55% ᖁᓛᓂᖏᓐᓇᖅᐳᖅ. ᐅᑭᐅᓂ ᐱᖓᓱᓂᑦ, ᒫᓂᓯᒪᔭᖅ 67-68%.

ᑕᓯᒋᐊᒃᑲᓐᓂᖅᓗᒋ ᑕᒪᒃᑯᐊ ᐊᖏᖃᑎᒌᖕᓂᒃᑯ ᑐᓂᔭᐅᔪᑦ ᐃᓄᐃᑦ ᐊᒻᒪ ᓄᓇᕗᑦ ᓇᒥᓂᖏᑦᑕᖏᓐᓄᑦ ᐅᕝᕙᓘᓐᓂᑦ ᐊᓯᖏᑦ ᓇᒥᓂᖏᓐ ᓇᓗᓇᐃᕐᓯᕗᖅ ᐊᒥᓱᑦ ᐊᑐᖅᑕᐅᖏᓐᓇᖃᑦᑕᖅᑐᓂ ᐱᔨᑦᑎᕋᐅᑎᓅᖏᓐᓂᑦ ᓱᕐᓗ ᐃᒪᐃᑦᑐᓄᑦ ᓱᕈᓯᕐᓂ ᐸᐸᑦᑎᔨᐅᓂᕐᒧ ᐅᑯᑎᒎᓇᖅ ᒪᓕᒐᓕᕆᔨᒃᑯᑦ, ᐃᓅᓯᓕᕆᓂᕐᒧ ᑲᒪᓂᕐᒥ, ᐊᖏᕐᕋᕆᔭᐅᔪᓂᑦ ᑲᒪᒋᔭᖃᕐᓂᕐᒥᑦ, ᑭᒍᑎᓕᕆᓂᕐᒧᑦ, ᐅᑯᓄᖓ ᐋᓐᓂᐊᖃᖅᑕᐃᓕᑎᑦᑎᔨᒃᑯᓐᓄ ᐊᒻᒪ ᐃᓄᓕᕆᔨᒃᑯᓐᓄ ᐊᒻᒪ ᑐᓴᐅᒪᔾᔪᑎᓕᕆᓂᕐᒧᑦ ᐱᔨᑦᑎᕋᐅᑎᓄᑦ ᐅᑯᓄᖓ ᓄᓇᓕᖕᓂ ᒐᕙᒪᒃᑯᓐᓂᕐᓗ ᐱᔨᓯᕋᖅᑎᒃᑯᓐᓄᑦ. ᖃᔅᓯᐅᓂᖏ ᐊᓯᖏᑦ ᓇᒥᓂᖏᓐᓄᖓᔪᑦ ᐃᓚᖃᒃᑯᔪᑦ ᒪᑯᓂᖓ ᐊᖏᖃᑎᒌᖕᓂᒃᑯ ᐱᓕᕆᑎᑦᑎᓂᕐᒥ ᐅᑯᓂᖓ ᐄᐋᒻᒪᓚᑦᑯᓐᓂᑦ ᖃᖓᑕᓲᓕᕆᕝᕕᓕᕆᓂᕐᒧᑦ ᐊᒻᒪ ᒥᑦᑕᕝᕕᖕᒥ ᐊᐅᓚᑦᑎᓂᕐᒧ ᓱᕋᒃᓯᒪᔪᓕᕆᓂᕐᒧᓪᓗ. ᓂᐅᕕᒋᓐᓇᐅᑎᑦ ᐅᑯᓄᖓ “ᐊᓯᖏᑦ” ᓇᒥᓂᓇᔭᖏᓐᓄᑦ ᐃᓚᖃᖅᑐᑦ ᓄᓇᕗᑦ ᐊᕐᕌᒍᑕᒫᑦ ᐃᒥᐊᓇᖅᓂ ᐱᑖᕆᐊᖃᕐᓂᖏᓐᓄᑦ ᐅᒻᒪ ᐅᖅᓱᐊᓇᖅᑖᖅᕕᐅᕙᒃᑐᓄᑦ - ᑕᒪᒃᑯᐊ ᐊᑐᐃᓐᓇᐅᖏᑦᑐᑦ ᓄᓇᕗᒻᒥ.

2. ᖃᓄᐃᑦᑑᓂᖏᑦ ᐊᖏᖃᑎᒌᖕᓂᒃᑯᑦ ᐱᓕᕆᑦᑎᓂᐅᔪᑦ

ᐅᓇ ᐅᖃᐅᓯᖃᖅᑐᖅ ᖃᓄᐃᓕᖓᓂᖏᖕᓂ ᐊᖏᖃᑎᒌᖕᓂᒃᑯ ᐱᓕᕆᑦᑎᓂᐅᔪᑦ ᑐᓂᔭᐅᓯᒪᔪᑦ ᐱᖓᓱᓕᖓᓪᓗᑎᒃ ᐊᑭᖏᑦᑎᒍᑦ:

ᐱᓕᕆᑦᑎᓂᐅᔪᑦ >$5,000-Γ <=$25,000

ᐱᓕᕆᑦᑎᓂᐅᔪᑦ >$25,000Γ <=$100,000

ᐱᓕᕆᑦᑎᓂᐅᔪᑦ >$100,000

ᑕᒪᐃᖕᓂ ᖃᓄᐃᑦᑑᓂᖏ ᖃᐅᔨᓴᖅᑕᐅᖅᑳᖅᑕᖅᑐᑦ ᐊᖏᓂᖏᑦᑎᒍᑦ ᐊᑭᖏᑦᑎᒍᓪᓗ ᐊᒻᒪ ᑭᖑᓂᐊᒍ ᐊᖏᓂᖏᑦᑎᒍᑦ ᐊᑭᖏᑦᑎᒍᓪᓗ ᐅᑯᑎᒎᓐᖅ ᐃᓄᐃᑦ, ᓄᓇᕗᑦ ᐊᒻᒪ ᐊᓯᖏᑦᑎᒍᑦ.

ᐊᑖᓂ ᑎᑎᖅᑐᒐᖅ *"ᓄᓇᕗᑦ ᒐᕙᒪᒃᑯ ᑐᓂᓯᖃᑦᑕᖕᓂᖏ ᑕᒪᐃᖕᓂ ᐱᓕᕆᑦᑎᓂᐅᔪᓂ ᐊᑭᖏᑦᑎᒍᑦ ᑐᓂᔭᐅᔪᑦ - ᐊᖏᓂᖏᑦᑎᒍᑦ - ᐃᓚᐅᓪᓗᓂ ᐱᖑᑎᑖᕈᑎᑦ"* ᓇᐃᓈᖕᓯᒪᔪᒃᑯ ᓴᕿᑎᑦᑎᓯᒪᕗᖅ ᑐᓂᓯᓂᐅᖃᑦᑕᖅᑐᓂ ᐱᓕᕆᑦᑎᓂᖕᒥ ᐊᑭᖏᑦᑎᒍ ᑐᓂᔭᐅᓯᒪᔪᑦ ᐊᖏᓂᖏᑦᑎᒍ ᐃᓚᐅᓪᓗᓂ ᐱᖑᑎᑑᕈᑎᓄᑦ ᐱᓕᕆᑦᑎᓂᐅᔪᑦ.

ᓄᓇᕗᑦ ᒐᕙᒪᖓ
ᑐᓂᓯᖃᑦᑕᖕᓂᖅ ᐱᓕᕆᑦᑎᔾᔪᑎᓂᑦ ᑐᓂᔭᐅᔪᓂ ᐊᖏᓂᖏᑦᑎᒍᑦ
ᐃᓚᐅᓪᓗᑎᒃ ᐱᖑᑎᑖᕈᑏ
2014/15

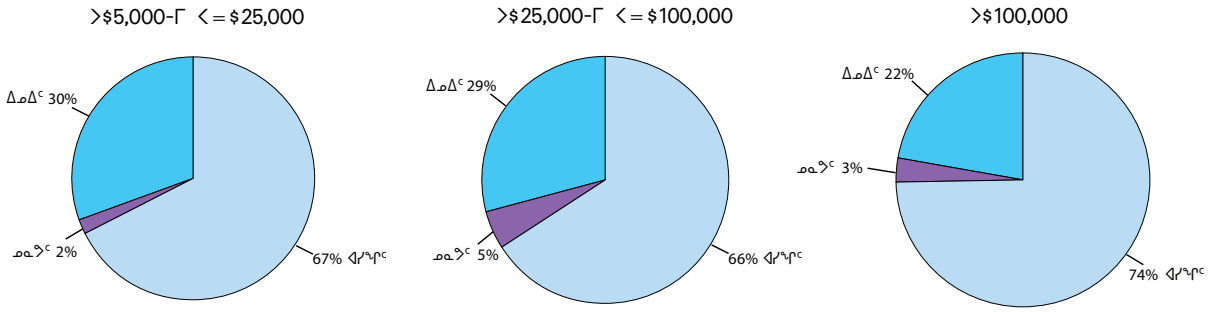

ᑐᓂᓯᓂᐅᖃᑦᑕᖅᑐᑦ ᐱᓕᕆᑦᑎᓂᖕᒥ ᐊᑭᖏᑦᑎᒍᑦ - ᐊᖏᓂᖏᑦᑎᒍᑦ - ᐃᓚᐅᓪᓗᑎ ᓂᐅᕕᕈᓐᓇᐅᑎᑦ

2014/15

ᖃᓄᐃᑦᑑᓂᖓ	ᑐᓂᔭᐅᔪᑦ		ᐃᓄᐃᑦ		ᓄᓇᕗᑦ		ᐊᓯᖏᑦ	
>$5,000-Γ <=$25,000	984	49%	299	30%	21	2%	664	67%
>$25,000-Γ <=$100,000	607	30	176	29	30	5	401	66
>$100,000	411	21	92	22	14	3	305	74
ᑲᑎᖕᓗᑎᒃ	2,002	100%	567	28%	65	3%	1,370	68%

2013/14

ᖃᓄᐃᑦᑑᓂᖓ	ᑐᓂᔭᐅᔪᑦ		ᐃᓄᐃᑦ		ᓄᓇᕗᑦ		ᐊᓯᖏᑦ	
>$5,000-Γ <=$25,000	952	50%	308	32%	8	1%	636	67%
>$25,000-Γ <=$100,000	596	31	164	28	30	5	402	67
>$100,000	361	19	91	25	20	6	250	69
ᑲᑎᖕᓗᑎᒃ	1,909	100%	563	29%	58	3%	1,288	67%

2012/13

ᖃᓄᐃᑦᑑᓂᖓ	ᑐᓂᔭᐅᔪᑦ		ᐃᓄᐃᑦ		ᓄᓇᕗᑦ		ᐊᓯᖏᑦ	
>$5,000-ᒥ <=$25,000	900	50%	312	35%	25	3%	563	63%
>$25,000-ᒥ <=$100,000	588	32	154	26	31	5	403	69
>$100,000	326	18	67	21	16	5	243	75
ᑲᑎᕈᑎᒃ	1,814	100%	533	29%	72	4%	1,209	67%

ᓇᓗᓇᐃᒃᑯᑎᐅᔪᑦ ᖁᓛᓂ ᓴᕿᑎᑦᑎᓯᒪᕗᑦ ᑲᑎᓯᒪᔨᓗᑎᒃ ᐃᓄᐃᑦ ᐊᒻᒪ ᓄᓇᕗᑦ ᓇᒥᓂᖏ ᐱᖁᓴᐅᑎᔪᓐᓇᕐᓂᕐᓴᐅᔪᑦ ᐊᑭᖅᑐᓂ $25,000 ᑐᖓᓂ. ᐊᑭᖏᑦᑎᒍ ᐱᓕᕆᑦᑎᓂᐅᔪᑦ ᐊᖏᒃᓕᓐᑦᓕᐊᑎᓪᓗᒋ, ᐃᓄᐃᑦ ᐊᒻᒪ ᓄᓇᕗᑦ ᓇᒥᓂᖏ ᓵᑦᑲᖏᓐᓂᕐᓴᐅᓕᑲᑦᑕᖅᑐᑦ. ᐅᓇ ᖃᐅᔨᓴᕐᓂ ᓱᓕᔪᖅ ᑕᒪᐃᓐᓄᑦ 9-ᖓᔪᓄᑦ ᐅᓂᒃᑳᓄᑦ.

ᐃᒪᓐᓇᐃᓕᖓᐃᓐᓇᐸᓗᒃᑐᖅ (ᐊᕐᕌᒍ ᐱᖓᓱᓄᑦ) ᑐᓂᓯᖃᑦᑕᕐᓂᐅᔪᑦ:

	ᐃᓄᐃᑦ/ᓄᓇᕗᑦ	ᐊᓯᖏᑦ
>$5,000-ᒥ<=$25,000	34%	66%
>$25,000-ᒥ <=$100,000	33%	67%
>$100,000	27%	73%

ᑎᑎᖅᑐᒐᐃ ᐊᒻᒪ ᓇᓗᓇᐃᔭᐅᑎᑦ ᖁᓛᓂ ᓴᕿᒫᖅᑎᑎᕗᑦ ᑐᓂᓯᖃᑦᑕᕐᓂᕐᒥ ᐱᓕᕆᑦᑎᓂᐅᔪᓂᑦ ᐃᓄᐃᑦ ᐊᒻᒪ ᓄᓇᕗᑦ ᓇᒥᓂᖏᓐᓂ ᐱᖓᓱᓂ ᑮᓇᐅᔭᑎᒍᑦ ᓇᓗᓇᐃᔭᖅᑕᐅᓯᒪᔪᒃᑯᑦ. ᐅᑯᐊ ᑭᖑᓂᐊᓃᑦᑐᑦ ᐳᕐᓴᕐᑎᑎᒍᑦ ᓇᓗᓇᐃᔭᐃᓯᒪᔪᑦ ᐅᓄᕐᓂᓇᔭᐅᔪᓂ ᐱᓕᕆᑦᑎᓂᐅᔪᓂᑦ ᐅᑯᓄᖓ ᐃᓄᐃᑦ ᐊᒻᒪ ᓄᓇᕗᑦ ᓇᒥᓂᖏᓐᓂ ᖃᓐᓂᖅᐹᒃᑯᑦ ᓇᓗᓇᐃᖅᑕᐅᓯᒪᔪᒃᑯᑦ:

- ᐊᕐᕌᒍᒧ 2014/15-ᒥ, 49% ᑕᒪᐃᓐᓂ ᐊᖏᓂᖏᑦᑎᒍᑦ ᐱᓕᕆᑦᑎᓂᐅᔪᑦ ᐊᑭᖅᑐᓄᖓᓚᐅᕐᑐᑦ ᕿᑎᐊᓃᑦᑐᓂᑦ $5,000 ᐊᒻᒪ $25,000; ᐃᓄᐃᑦ ᐊᒻᒪ ᓄᓇᕗᑦ ᓇᒥᓂᖏᓐᓂ ᓵᑦᑲᖅᓯᒪᔪᑦ 32%-ᖏᓐᓂ ᑕᒪᐃᓐᓂ ᐱᓕᕆᑦᑎᓂᐅᔪᑦ ᐊᑭᖏᑦᑎᒍᑦ. ᐊᑦᑎᒃᓯᐹᓪᓕᖅᑐᖅ 1%-ᒥ ᐊᕐᕌᓂᒥ ᐊᕕᒃᑐᕐᓯᒪᓂᒃᑯᑦ.
- 30% ᐱᓕᕆᑦᑎᓂᐅᔪᓂ ᐊᖏᓂᕐᓴᐅᓚᐅᕐᑐᑦ $25,000 ᑐᖓᓂᓗ ᐅᕝᕙᓘᓐᓃ ᓇᓚᒧᒃᓯᐅᑎᔪᓂᑦ ᐅᑯᓄᖓ $100,000-ᖏᓐᓃᑦᑐᓂᒃ; ᐃᓄᐃᑦ ᐊᒻᒪ ᓄᓇᕗᑦ ᐱᓕᕆᕕᖓᖏ ᓵᑦᑲᖅᓯᒪᔪᑦ 34% (ᐃᓄᐃᑦ 28% ᐊᒻᒪ ᓄᓇᕗᑦ 5%) ᐱᓕᕆᑦᑎᓂᐅᔪᑦ ᐊᖏᓂᖏᑦᑎᒍ ᐅᕝᕙᓇ ᐊᑭᖏᑦᑎᒍᑦ ᐊᕕᒃᑐᖅᑕᐅᓯᒪᓂᒃᑯᑦ. ᖁᕝᕙᓇᐊᖅᑐᖅ 1%-ᒥ ᐊᕐᕌᓂᒥ ᐃᒪᓐᓇᐅᒐᓗᐊᖅᑎᑦᓗᒍ ᑲᑎᕈᑎᒃ ᐊᖏᓂᖏᑦ ᐱᓕᕆᑦᑎᓂᐅᔪᑦ ᖁᕝᕙᓇᑉᓕᕐᓗᐊᖅᑎᑦᓗᒋ 4.9%-ᒥ.
- 21% ᑕᒪᐃᓐᓂ ᐱᓕᕆᑦᑎᓂᐅᔪᓂ ᑐᓂᔭᐅᔪᑦ ᐱᓕᕆᑦᑎᓂᐅᓚᐅᕐᑐᑦ ᐊᑭᖅᓗᑎᒃ ᐊᖏᓂᕐᓴᒥ $100,000-ᓂ; ᐃᓄᐃᑦ ᐊᒻᒪ ᓄᓇᕗᑦ ᓇᒥᓂᖏ ᓵᑦᑲᖅᓯᒪᓪᓗᑎᒃ 25%-ᖏᓐᓂ ᐊᖏᓂᖏᑦᑎᒍᑦ ᐱᓕᕆᑦᑎᓂᐅᔪᓂᑦ. ᐊᑦᑎᒃᓯᐹᓪᓕᖅᑐᖅ 6%-ᒥ ᐊᕐᕌᓂᐅᓚᐅᕐᑐᒥ.

ᐊᕐᕌᒍᓂ ᐱᖓᓱᓂᑦ ᓇᓗᓇᐃᕐᑕᐅᓯᒪᔪᑦ ᐅᕝᓂ ᐅᓂᒃᑳᒥ, ᐊᖏᓂᖏᑦᑎᒍᑦ ᑐᓂᕐᒍᑎᐅᓯᒪᓂᖏ ᐊᔾᔨᒌᑉᐸᓗᐃᓐᓇᖅᑐᑦ

- ᐱᓕᕆᑦᑎᓂᐅᔪᑦ ᐳ5,000-ᒥ ᐸ$25,000-ᒧ ᓴᕿᑎᑦᑎᓯᒪᕗᑦ 50%-ᓗᐊᖏᓐᓂᑦ ᐱᓕᕆᑦᑎᓂᐅᔪᓂᑦ.
- ᐱᓕᕆᑦᑎᓂᐅᔪᑦ ᐊᑯᓐᓂᖓᓂ $25,000 ᐊᒻᒪ $100,000 ᓴᕿᑎᑦᑎᓯᒪᕗᑦ 30%-ᓗᐊᖏᓐᓂᑦ ᐱᓕᕆᑦᑎᓂᐅᔪᓂᑦ ᐊᖏᓂᖏᑦᑎᒍᑦ.
- ᐱᓕᕆᑦᑎᓂᐅᔪᑦ ᐊᑭᖅᑐᑦ $100,000 ᐅᖓᑖᓂ ᓴᕿᑎᑦᑎᓯᒪᕗᑦ 20%-ᓗᐊᓂ ᑲᑎᓯᒪᓪᓗᑎᒃ ᐊᖏᓂᖏᑦᑎᒍᑦ.
- ᑕᒪᐃᓐᓂ ᐃᖏᕐᕋᕝᕙᓕᐊᓂᐅᔪᑦ ᐊᕐᕌᒍᓕᖅᑐᓂ 9-ᓂ ᓴᕿᑎᑦᑎᓯᒪᕗᖅ ᐱᓕᕆᑦᑎᓂᐅᔪᑦ ᐅᕝᕙᓘᑦᑐᑦ "ᐊᓯᖏᑦ" (ᐱᒋᔭᐅᖏᑦᑐᑦ ᐃᓄᐃᑦ ᐊᒻᒪ ᓄᓇᕗᑦ) ᓵᑦᑲᖅᓂᖅᓴᐅᓯᒪᔪᑦ ᐊᒥᓲᓂᕐᓴᓂ ᖃᔅᓯᐅᓂᖏᑦᑎᒍᑦ ᐱᓕᕆᑦᑎᓂᐅᔪᑦ. ᐅᓇ ᓇᓗᓇᐃᕐᓯᓯᒪᔪᖅ ᐊᖏᓐᓕᕝᕙᓂᖓᓂ 2%-ᑲᔪᑦᑎᐊᓂ ᐊᕐᕌᒍᑕᒫ ᐳᔪᑦᑎᑎᒍᑦ.
- ᓂᕆᐅᒍᓐᓇᖅᐳᒍᑦ ᑕᐃᒪᓐᑦᑕᐃᓐᓇᐅᓂᐊᕆᐊᒃᓴᖓᓂᑦ. ᐊᕐᕌᒍᑦᑎᖅᑐᑦ 9-ᓂ, ᐃᒃᐱᒋᔭᖅᑲᕐᓂᖅᓴᐅᕐᒍᑦ ᑐᓂᓯᓂᖅᓴᐅᓯᒪᓂᖏᓐᓂᑦ ᐱᒻᒪᔨᐅᑎᒍᑎᓕᕆᓂᒃᑯᑦ. ᐊᒥᓲᓂᖅᓴᐅᓕᕐᒪᑕ ᐱᓕᕆᐊᖅᑐᑦ ᐅᕝᓇᖓᔪᐃᑦ "ᐊᓯᖏᑦ".

ᐊᖏᓂᖏᑦᑎᒍᑦ ᐱᓕᕆᑦᑎᓂᐅᔪᑦ ᑐᓂᔭᐅᓯᒪᔪᑦ

ᐅᑭᐅᖅ	ᑲᑎᕝᕕᒃ	ᐃᓄᐃᑦ	ᓄᓇᕗᑦ	ᐊᓯᖏᑦ	%
2014/15	2002	567	65	1370	68%
2013/14	1909	563	58	1288	67%
2012/13	1814	533	72	1209	67%
2011/12	1880	654	76	1150	61%
2010/11	1822	637	121	1064	58%
2009/10	1783	584	177	1022	64%
2008/09	1520	545	150	826	54%
2007/08	1442	534	112	796	55%
2006/07	1053	410	63	796	76%

ᖃᐅᔨᓴᕐᓂᖅ ᐃᓚᐅᖏᕐᓗᑎᒃ ᐱᔭᕇᑎᑖᕈᑎᑦ

**ᐊᑖᓂ ᑎᑎᖅᑐᒐᖅ *"ᓄᓇᕗᑦ ᒐᕙᒪᒃᑯ ᑐᓂᓯᖃᑦᑕᕐᓂᖏ ᑕᒪᐃᓐᓂ ᐱᓕᕆᑦᑎᓂᐅᔪᓂ ᐊᑭᖏᑦᑎᒍᑦ ᑐᓂᔭᐅᔪᑦ - ᐊᖏᓂᖏᑦᑎᒍᑦ - ᐃᓚᐅᖏᕐᓗᑎᒃ ᐱᔭᕇᑎᑖᕈᑎᑦ"* ᓇᐃᓈᕐᓯᒪᔪᒃᑯ ᓴᕿᑎᑦᑎᓯᒪᕗᖅ ᑐᓂᓯᓂᐅᖃᑦᑕᖅᑐᓂ ᐱᓕᕆᑦᑎᓂᕐᒥ ᐊᑭᖏᑦᑎᒍ ᑐᓂᔭᐅᓯᒪᔪᑦ ᐊᖏᓂᖏᑦᑎᒍ ᐃᓚᐅᖏᕐᓗᑎᒃ ᐱᔭᕇᑎᑑᕈᑎᓄᑦ ᐱᓕᕆᑦᑎᓂᐅᔪᑦ.

ᓄᓇᕗᑦ ᒐᕙᒪᖓ
ᑐᓂᓯᖃᑦᑕᕐᓂᖅ ᐱᓕᕆᑦᑎᔾᔪᑎᓂᑦ ᑐᓂᔭᐅᔪᓂ ᐊᖏᓂᖏᑦᑎᒍᑦ
ᐃᓚᐅᖏᕐᓗᑎᒃ ᐱᔭᕇᑎᑖᕈᑎ
2014/15

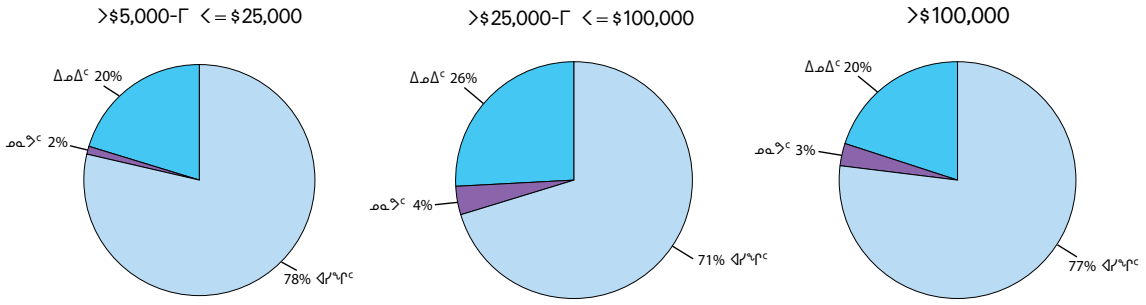

ᑐᓂᔭᐅᓯᒪᔪᑦ ᐱᓕᕆᑦᑎᓂᐅᔪᑦ ᐊᑭᖏᑦᑐᒍᑦ ᑐᓂᔭᐅᔪᓂᑦ - ᒪᓕᒃᑐᑎᒃ ᐊᖏᓂᖏᑦᑎᒍᑦ - ᐃᓚᐅᖏᑦᑐᑎᒃ ᐱᔭᕇᑎᑖᕈᑎᑦ

2014/15

ᖃᓄᐃᑦᑑᓂᖓ	ᑐᓂᔭᐅᔪᑦ		ᐃᓄᐃᑦ		ᓄᓇᕗᑦ		ᐊᓯᖏᑦ	
>$5,000-ᒥ <=$25,000	627	44%	126	20%	11	2%	490	78%
>$25,000-ᒥ <=$100,000	455	32	117	26	16	4	322	71
>$100,000	357	25	70	20	11	3	276	77
ᑲᑎᕝᕕᒃ	1,439	100%	313	22%	38	3%	1,088	76%

2013/14

ᖃᓄᐃᑦᑑᓂᖓ	ᑐᓂᔭᐅᔪᑦ		ᐃᓄᐃᑦ		ᓄᓇᕗᑦ		ᐊᓯᖏᑦ	
>$5,000-ᒥ <=$25,000	503	40%	140	28%	5	1%	358	71%
>$25,000-ᒥ <=$100,000	446	35	100	22	30	7	316	71
>$100,000	324	25	75	23	20	6	229	71
ᑲᑎᕝᕕᒃ	1,273	100%	315	25%	55	4%	903	71%

2012/13

ᖃᓄᐃᑦᑑᓂᖓ	ᑐᓂᓯᐅᔪᑦ		ᐃᓄᐃᑦ		ᓄᓇᕗᑦ		ᐊᓯᖏᑦ	
>$5,000-ᒥ <=$25,000	570	43%	125	22%	19	3%	426	75%
>$25,000-ᒥ <=$100,000	478	36	85	18	31	6	362	76
>$100,000	286	21	41	14	16	6	229	80
ᑲᑎᕆᑎᒃ	1,334	100%	251	19%	66	5%	1,017	76%

2014/15-ᒥ, ᐱᖁᑎᑖᕈᑏᑦ ᐆᖅᑕᐅᓯᒪᔪᑎᒃ, ᐱᓕᕆᑦᑎᓂᐅᔪᓂ ᐊᑭᑭᓐᓂᕐᓂᑦ $25,000 ᒥᒃᓵᒋᐊᖅᓯᒪᔪᑦ ᒫᓂ 36%-ᓂ. ᖃᔅᓯᐅᓂᖏ ᐱᓕᕆᑦᑎᓂᐅᔪᑦ ᐅᑯᐊ ᐊᑯᓐᓂᖓᓂ $25,000 ᐊᒻᒪ $100,000 ᒥᒃᓵᓅᓪᓗᕐᖅ ᒫᓂᐸᓗᒃ 25%-ᓂ. ᐅᓄᕐᓂᐅᔪᑦ ᐱᓕᕆᑦᑎᓂᐅᔪᓂᑦ $100,000 ᐅᖓᑖᓂᑦ ᒥᒃᓵᒋᐊᖅᐳᑦ ᒫᓂᐸᓗᒃ 13%.

ᖁᓛᓂ ᑎᑎᖅᑐᒐᕐᒥ ᖃᐅᔨᓴᖅᓯᒪᔪᒍᑦ ᖃᔅᓯᐅᓂᖏᓐᓂᑦ ᐱᓕᕆᑦᑎᓂᐅᔪᑦ ᐱᖁᑎᑖᕈᑏᑦ ᐃᓚᐅᖕᒋᓗᑎᒃ. ᐱᓕᕆᑦᑎᓂᐅᔪᑦ ᐱᖁᑎᑐᐃᓐᓇᕐᓄ ᐃᓄᑑᓪᓗᓂ ᓴᕿᑎᑦᑎᓯᒪᔪᖅ ᐊᖏᑎᒋᓂᖃᕐᓂᖓᓂᑦ 563 ᐅᑭᒍᕐᓃᑦ 28% ᑕᒪᐃᓐᓂ ᐱᓕᕆᑦᑎᓂᐅᔪᑦ ᑕᐅᑐᒃᓗᒋᑦ. 357 ᕿᑎᐊᓃᑦᑐᖅ $5001-$25,000-ᓗ (18%) 149 ᒪᐅᖓ $25,000-$100,000 (7%) ᐊᒻᒪ 54 $100,000 ᐅᖓᑖᓃᑦᑐᑦ (3%).

ᐊᒃᑐᐃᒍᑎᐅᔪᑦ ᐃᓄᐃᑦ ᓇᒥᓂᖏᓐᓄᑦ, ᐱᖁᑎᑖᕈᑏᑦ ᐆᓯᒪᔪᑎᒃ, ᐊᕕᒃᑐᖅᑕᐅᓯᒪᓂᖏᑦᑎᒍᑦ

- ᖃᔅᓯᐅᓂᖏ ᐱᓕᕆᑦᑎᓂᐅᔪᑦ >$5,000-ᓂ <=$25,000 ᑐᓂᓯᐅᓯᒪᔪᑦ ᐃᓄᐃᑦ ᓇᒥᓂᖏᓐᓄᑦ ᒥᒃᓵᓅᓪᓗᖅᑐᑦ 10%-ᓂ ᐱᖁᑎᑖᕈᑏᑦ ᐆᖅᑕᐅᓯᒪᔪᑎᒃ.
- ᖃᔅᓯᐅᓂᖏ ᐱᓕᕆᑦᑎᓂᐅᔪᑦ >$5,000-ᓂ <=$25,000 ᑐᓂᓯᐅᓯᒪᔪᑦ ᐃᓄᐃᑦ ᓇᒥᓂᖏᓐᓄᑦ ᒥᒃᓵᓅᓪᓗᖅᑐᑦ 3%-ᓂ.
- ᐱᓕᕆᑦᑎᓂᐅᔪᑦ >$100,000 ᑐᓂᓯᐅᔪᑦ ᐃᓄᐃᑦ ᓇᒥᓂᖏᓐᓄ ᒥᒃᓵᒋᐊᖅᑐᑦ 2%-ᓂ, ᐱᖁᑎᑖᕈᑏ ᐃᓚᐅᖏᓗᑎᒃ.

ᐊᒃᑐᐃᒍᑎᐅᔪᑦ ᓄᓇᕗᑦ ᐱᓕᕆᕐᕕᖏᓐᓄᑦ, ᐱᖁᑎᑖᕈᑏᑦ ᐃᓚᐅᖏᓗᑎᒃ

- ᖃᔅᓯᐅᓂᖏ ᐱᓕᕆᑦᑎᓂᐅᔪᑦ >$5,000-ᓂ <=$25,000 ᑐᓂᓯᐅᓯᒪᔪᑦ ᓄᓇᕗᑦ ᓇᒥᓂᖏᓐᓄᑦ ᐊᑭᖏᑦᑎᒍᑦ ᓯᖁᓯᖅᓯᒪᖏᓚᑦ ᐱᖁᑎᑖᕈᑏᑦ ᐃᓚᐅᖏᓗᑎᒃ.
- ᐱᓕᕆᑦᑎᓂᐅᔪᑦ >$25,000-ᓂ <=$100,000 ᑐᓂᓯᐅᔪᑦ ᓄᓇᕗᑦ ᓇᒥᓂᖏᓐᓄ ᒥᒃᓵᓅᓪᓗᖅᑐᖅ 1%-ᒥᑦ, ᐱᖁᑎᑖᕈᑏ ᐃᓚᐅᖏᓗᑎᒃ.
- ᐱᓕᕆᑦᑎᓂᐅᔪᑦ >$100,000 ᑐᓂᓯᐅᔪᑦ ᓄᓇᕗᑦ ᓇᒥᓂᖏᓐᓄ ᓯᖁᓯᖅᓯᒪᖏᑦᑐᑦ ᐱᖁᑎᑖᕈᑏ ᐃᓚᐅᖏᓗᑎᒃ.

ᐊᒃᑐᐃᒍᑎᐅᔪᑦ ᐊᓯᖏᑦ ᐱᓕᕆᖏᓐᓄᑦ, ᐱᖁᑎᑖᕈᑏ ᐃᓚᐅᖏᓗᑎᒃ

- ᖃᔅᓯᐅᓂᖏ ᐱᓕᕆᑦᑎᓂᐅᔪᑦ >$5,000-ᓂ <=$25,000 ᑐᓂᓯᐅᓯᒪᔪᑦ ᐊᓯᖏᑦ ᓇᒥᓂᖏᓐᓄᑦ ᐊᖏᓪᓕᕆᐊᑐᑦ 11%
- ᐱᓕᕆᑦᑎᓂᐅᔪᑦ >$25,000-ᓂ <=$100,000 ᑐᓂᓯᐅᔪᑦ ᐊᓯᖏᑦ ᓇᒥᓂᖏᓐᓄ ᐊᖏᓪᓕᕆᐊᖅᑐᑦ 5%
- ᐱᓕᕆᑦᑎᓂᐅᔪᑦ >$100,000 ᑐᓂᓯᐅᔪᑦ ᐊᓯᖏᑦ ᓇᒥᓂᖏᓐᓄ ᐊᖏᓪᓕᕆᐊᖅᑐᑦ 3%.

ᐊᕐᕌᒍᓚᐅᕐᑐᓂ 8-ᓂ, ᐅᔾᔨᕆᔪᓐᓇᖅᐳᒍᑦ ᐱᖁᑎᑖᕈᑏ ᐆᓯᒪᔪᑎᒃ ᐊᖏᓂᖏᑦᑎᒍᑦ ᑕᒪᐃᓐᓂ ᐊᖏᓂᖏᑦᑎᒍᑦ ᐱᓕᕆᑦᑎᓂᐅᔪᓂ, ᐃᓄᐃᑦ ᓇᒥᓂᖏᑦ ᐊᑦᑎᖕᓂᕐᓂ ᐳᓴᑎᑎᒍᑦ ᑐᓂᓯᐅᓯᒪᔪᑦ, ᐅᑯᐊᓕ ᐊᓯᖏᑦ ᓇᒥᓂᖏᑦ ᑐᓂᓯᐅᓯᒪᔪᑎᒃ ᐊᖏᓂᕐᓂ ᐳᓴᑎᑎᒍᑦ ᐱᓕᕆᑦᑎᔾᔪᑎᓂᑦ.

ᐃᒪᓐᓇᐃᓕᖓᓂᕐᓴᐅᕐᑐᖅ, ᐃᓄᐃᑦ ᐊᒻᒪ ᓄᓇᕗᑦ ᓇᒥᓂᖏᑦ (ᐱᓗᐊᕐᑐᒥ ᐃᓄᐃᑦ ᓇᒥᓂᖏᑦ) ᓵᓚᖃᓂᕐᓴᐅᖃᑦᑕᖅᑐᑦ ᐳᓴᑎᑎᒍᑦ ᐱᓕᕆᑦᑎᔾᔪᑎᓂ ᐱᖁᑎᑖᕈᑏ ᐃᓚᐅᑎᑕᐅᓪᓗᑎᒃ ᐱᓕᕆᑦᑎᔾᔪᑦ ᓇᓗᓇᐃᒃᑯᑎᖏᑦᑎᒍᑦ, ᐃᓯᒪᔪᓐᓇᖅᐳᒍ ᐃᓄᐃᑦ ᐊᒻᒪ ᓄᓇᕗᑦ ᓇᒥᓂᖏ ᐱᓯᓴᐅᑎᔪᓐᓇᕐᓂᖅᓴᐅᓂᖏᓐᓂ ᓂᐅᕕᒋᓐᓇᐅᑏᑦ ᐃᓚᐅᑎᑕᐅᓪᓗᑎ ᐱᓕᕆᑦᑎᔾᔪᑎᓂ ᒪᑯᓂᖓᐅᓂᕐᓴᖅ ᖃᐅᔨᒋᐊᕐᓂᒧᑦ ᐱᔭᑦᑎᕋᐅᑎᓂᑦ.

ᖃᐅᔨᓴᖅᓂᖅ ᐱᓕᕆᑦᑎᓂᐅᔪᑦ ᖃᓄᐃᑦᑑᓂᖏᖕᓂᑦ

ᐱᓕᕆᑦᑎᓂᐅᔪᑦ >$25,000-ᓂ <=$100,000: ᐊᑭᖏᑦᑎᒍᑦ

ᐊᑖᓂ ᑎᑎᖅᑐᒐᖅ *"ᓄᓇᕗᑦ ᒐᕙᒪᒃᑯ ᑐᓂᓯᖃᑦᑕᖅᑭᖏ ᑕᒪᐃᓐᓂ ᐱᓕᕆᑦᑎᓂᐅᔪᓂ ᖃᓄᐃᑦᑑᓂᖏᑦᑎᒍ - ᐊᑭᖏᑦᑎᒍᑦ - ᐱᓕᕆᑦᑎᔾᔪᑎᓂᑦ >$25,000-ᓂ <=$100,000 - ᐃᓚᐅᖏᓗᑎᒃ ᐱᖑᑎᑖᕈᑎᑦ"* ᓇᐃᓈᖅᓯᒪᔪᒃᑯ ᓴᕿᑎᑦᑎᓯᒪᕗᖅ ᑐᓂᓯᓂᐅᖃᑦᑕᖅᑐᓂ ᐱᓕᕆᑦᑎᓂᒥ ᐊᑭᖏᑦᑎᒍ ᑐᓂᔭᐅᓯᒪᔪᑦ ᐊᖏᓂᖏᑦᑎᒍ ᐊᑭᑐᓂᖅᓴᓄᑦ $25,000 ᐊᒻᒪ ᐊᑭᑭᓐᓂᖅᓴᓄᑦ ᓇᓕᒧᑎᔪᓄᑦᑑᓐᓂ $100,000 ᐃᓚᐅᖏᓗᑎᒃ ᐱᖑᑎᑖᕈᓐᓇᐅᑎᑦ.

ᓄᓇᕗᑦ ᒐᕙᒪᖓ
ᑐᓂᓯᖃᑦᑕᖅᑐᖅ ᐱᓕᕆᑦᑎᔾᔪᑎᓂᑦ ᖃᓄᐃᑦᑑᓂᖏᑦᑎᒍᑦ - ᐊᑭᖏᑦᑎᒍᑦ
ᐱᓕᕆᑦᑎᓂᐅᔪᓄᑦ > $25,000-ᓂ <=$100,000
ᐃᓚᐅᖏᓗᑎᒃ ᐱᖑᑎᑖᕈᑎ
2014/15

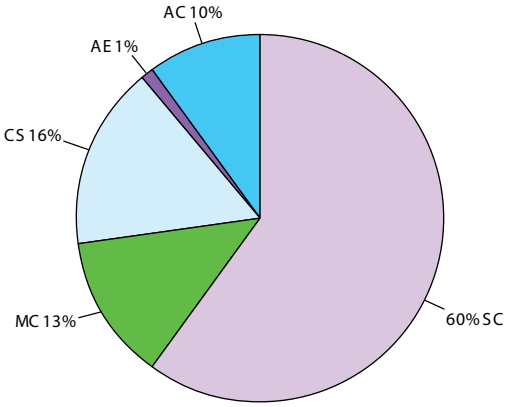

ᑐᓂᓯᓂᐅᖃᑦᑕᖅᑐᑦ ᐱᓕᕆᑦᑎᔾᔪᑏᑦ ᑐᓂᔭᐅᑎᓪᓗᒋᑦ - ᐊᑭᖏᑦᑎᒍᑦ ᐱᓕᕆᑦᑎᓂᐅᔪᓄᑦ >$25,000-ᓂ <=$100,000 - ᐃᓚᐅᖏᓗᑎᒃ ᐱᖑᑎᑖᕈᑏ (ᑕᐅᓴᖏᓐᓂ)

ᖃᓄᐃᑦᑑᓂᖓ	2014/15		2013/14		2012/13	
ᖃᖓᑕᓲᒃᑯᑦᑎᑦᑎᓂᖅ (AC)	$ 2,530	10%	$ 2,213	9%	$ 1,736	7%
ᑎᑎᕋᐅᔭᓂᖅ/ᓴᓇᔭᕆᐊᓕᕆᓂᖅ (AE)	208	1	318	1	559	2
ᖃᐅᔨᒋᐊᖕᓂᕐᒥᑦ ᐱᔨᑦᑎᕋᐅᑎᑦ (CS)	4,038	16	3,186	13	8,088	31
ᒥᑭᑦᑐᑦ ᓴᓇᓂᐅᔪᑦ ᐅᓐᓕᓐᓂᑦ ᐊᕿᒃᓯᒪᓂᕐᒧᑦ ᐱᔨᑦᑎᕋᐅᑎᑦ (MC)	3,301	13	2,721	11	1,808	7
ᐱᔨᑦᑎᕋᐅᑎᓄᑦ ᐱᓕᕆᑦᑎᓂᐅᔪᑦ (SC)	14,904	60	16,165	66	13,651	53
ᑲᑎᑦᓗᒋᑦ	$24,981	100%	$24,603	100%	$25,842	100%

ᖁᓛᓂ ᓇᓗᓇᐃᒃᑯᑎᑦ ᓴᕿᔭᖅᑎᑦᑎᔾᑦ ᑐᓂᓯᓂᐅᖃᑦᑕᖅᑐᓂᑦ ᐱᓕᕆᑦᑎᔾᔪᑎᓂ ᖃᓄᐃᑦᑑᓂᖏᑦᑎᒍᑦ ᐊᒻᒪ ᐊᑭᖃᖅᑐᓂᑦ $25,000-$100,000-ᖏᓐᓂᑦ.

ᐋᖅᑭᒃᓯᔪᓐᓇᖅᐳᒍ ᐊᕐᕋᒍ 7 ᐊᑐᖅᑐᓂ ᐱᓕᕆᑦᑎᓂᕐᒥ ᖃᓄᐃᓕᐅᕈᓯᕕᕐᓂᑦ ᐊᑭᖃᖅᑐᓂᑦ $25,000-ᓂ $100,000-ᓄ.

- ᖃᖓᑕᓲᒃᑯᑦᑎᑦᑎᓂᕐᒧ ᒫᓂᐸᓗᒃᐳᖅ 10% ᑲᑎᓯᒪᔪᓗᑎᒃ ᐊᑭᖏᑦᑎᒍᑦ
- ᑎᑎᕋᐅᔭᓂᖅ/ᓴᓇᔭᕆᐊᓕᕆᓂᖅ ᒫᓂᐸᓗᒃᑐᑦ 1-5% ᑲᑎᓯᒪᔪᓗᑎᒃ ᐊᑭᖏᑦᑎᒍᑦ
- ᖃᐅᔨᒋᐊᖕᓂᕐᒥᑦ ᐱᔨᑦᑎᕋᐅᑎᑦ ᒫᓂᐸᓗᒃᑐᑦ 13%, ᑭᓯᐊᓂᓕ ᐊᖏᓂᓇᔭᐅᔪᑦ ᐊᔾᔨᒌᒃᐸᖏᒻᒪᑕ ᑕᐅᑐᒃᓗᒋᑦ ᐱᔨᑦᑎᕋᖕᓂᕐᒧᑦ ᐱᓕᕆᑦᑎᓂᐅᔪᑦ ᐊᖏᑎᑭᓂᖏᑦ. ᑖᒃᑯᐊ ᓇᓕᐊᓐᓄᕈᑎᐅᖃᑦᑕᕐᒥᔪᑦ.
- ᒥᑭᑦᑐᑦ ᓴᓇᓂᐅᔪᑦ ᒫᓂᐸᓗᒃᑐᑦ 10% ᑲᑎᓯᒪᔪᓗᑎᒃ ᐊᑭᖏᑦᑎᒍ
- ᐱᔨᑦᑎᕋᐅᑎᓄᑦ ᐱᓕᕆᑦᑎᓂᐅᔪᑦ ᒫᓂᐸᓗᒃᑐᑦ 65% ᑲᑎᓯᒪᔪᓗᑎᒃ ᐊᑭᖏᑦᑎᒍᑦ.

ᐱᓕᕆᑎᑦᑎᓂᐅᔪᑦ >$25,000-ᓂ <=$100,000: ᖃᓄᐃᑦᑑᓂᖏᑦᑎᒍᑦ

ᐊᑖᓂ ᑎᑎᖅᑐᒐᖅ *“ᓄᓇᕗᑦ ᒐᕙᒪᒃᑯ ᑐᓂᓯᖃᑦᑕᕐᓂᖏ ᑕᒪᐃᓐᓂ ᐱᓕᕆᑎᑦᑎᓂᐅᔪᓂ ᐊᑭᖏᑦᑎᒍᑦ ᑐᓂᔭᐅᔪᑦ - ᐊᖏᓂᖏᑦᑎᒍᑦ - ᐱᓕᕆᑎᑦᑎᓂᐅᔪᓄᑦ >$25,000-ᓂ <=$100,000 - ᐃᓚᐅᖏᓗᑎᒃ ᐱᕐᑯᑎᑖᕈᑎᑦ”* ᓇᐃᓈᕐᓯᒪᔪᒃᑯ ᓴᕿᑎᑦᑎᓯᒪᕗᖅ ᑐᓂᓯᓂᐅᖃᑦᑕᖅᑐᓂ ᐱᓕᕆᑎᑦᑎᓂᕐᒥ ᐊᖏᓂᖏᑦᑎᒍᑦ ᐊᑭᑐᓂᕐᓴᓄᑦ $25,000 ᐊᒻᒪ ᐊᑭᑭᓐᓂᕐᓴᓄᑦ ᓇᓕᒧᑎᔪᓄᑦᑑᓐᓂ $100,000 ᐃᓚᐅᖏᓗᑎᒃ ᐱᕐᑯᑎᑖᕈᓐᓇᐅᑎᑦ.

ᓄᓇᕗᑦ ᒐᕙᒪᖓ
ᑐᓂᓯᖃᑦᑕᕐᓂᖅ ᐱᓕᕆᑎᑦᑎᔾᔪᑎᓂᑦ ᑐᓂᔭᐅᔪᓂ - ᐊᖏᓂᖏᑦᑎᒍᑦ
ᐱᓕᕆᑎᑦᑎᓂᐅᔪᓄᑦ > $25,000-ᓂ <=$100,000
ᐃᓚᐅᖏᓗᑎᒃ ᐱᕐᑯᑎᑖᕈᑎ
2014/15

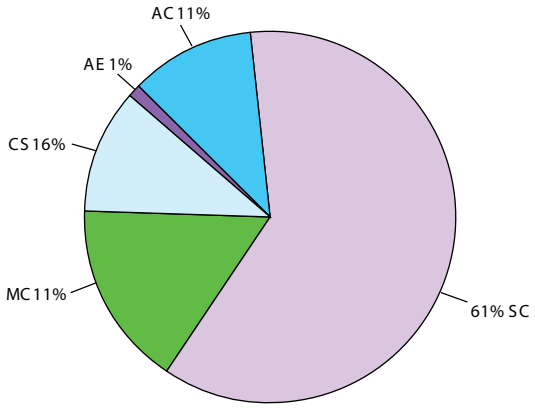

ᑐᓂᓯᓂᐅᖃᑦᑕᖅᑐᑦ ᐱᓕᕆᑎᑦᑎᔾᔪᑎᑦ ᑐᓂᔭᐅᔪᑦ ᐊᑭᖏᑦᑎᒍᑦ - ᒪᓕᒃᓯᒪᔪᖅ ᐊᖏᓂᖏᑦᑎᒍᑦ ᐱᓕᕆᑎᑦᑎᓂᐅᔪᓄᑦ >$25,000-ᓂ <=$100,000 - ᐃᓚᐅᖏᓗᑎ ᐱᕐᑯᑎᑦ

ᖃᓄᐃᑦᑑᓂᖓ	2014/15		2013/14		2012/13	
ᖃᖓᑕᓲᒃᑯᖅᑎᑦᑎᓂᖅ (AC)	52	11%	49	11%	39	8%
ᑎᑎᕋᐅᔭᕐᓂᖅ/ᓴᓇᔭᕆᐊᓕᓕᕆᓂᖅ (AE)	4	1	7	2	10	2
ᓴᓇᓂᖅ (CON)	-	-	-	-	-	-
ᖃᐅᔨᒋᐊᕐᓂᕐᒥᑦ ᐱᔨᑦᓯᕋᐅᑎᑦ (CS)	72	16	57	13	150	31
ᒥᑭᑦᑐᑦ ᓴᓇᓂᐅᔪᑦ ᐅᓐᓕᓗᓐᓂᑦ ᐊᕿᒃᓯᒪᓂᕐᒧᑦ ᐱᔨᑦᓯᕋᐅᑎᑦ (MC)	50	11	47	11	28	6
ᐱᔨᑦᓯᕋᐅᑎᓄᑦ ᐱᓕᕆᑎᑦᓯᓂᐅᔪᑦ (SC)	277	61	286	64	251	53
ᑲᑎᑦᓗᒋᑦ	455	100%	446	100%	478	100%

ᖁᓛᓂ ᓇᓗᓇᐃᒃᑯᑎᑦ ᓴᕿᔭᖅᑎᑦᑎᔾᑦ ᑐᓂᓯᓂᐅᖃᑦᑕᖅᑐᓂᑦ ᐱᓕᕆᑎᑦᑎᔾᔪᑎᓂ ᖃᓄᐃᑦᑑᓂᖏᑦᑎᒍᑦ ᐊᒻᒪ ᐊᑭᖏᑦᑎᒍᑦ.

ᐋᕿᒃᓯᔪᓐᓇᖅᐳᒍ ᐊᕐᕌᒍ 6-ᓂ ᐊᑐᖅᑐᓂ ᐱᓕᕆᑎᑦᑎᓂᕐᒥ ᖃᓄᐃᓕᐅᕈᓯᕕᕐᓂᑦ ᐊᑭᖃᖅᑐᓂᑦ $25,000-ᓂ $100,000-ᓄ.

- ᖃᖓᑕᓲᒃᑯᕐᑎᑦᑎᓂᕐᒧ ᒫᓃᐸᓗᒃᑐᑦ 7-11% ᑲᑎᓯᒪᔪᓗᑎᒃ ᐊᖏᓂᖏᑦᑎᒍᑦ
- ᑎᑎᕋᐅᔭᕐᓂᖅ/ᓴᓇᔭᕆᐊᓕᓕᕆᓂᖅ ᒫᓃᐸᓗᒃᑐᑦ 1-3% ᑲᑎᓯᒪᔪᓗᑎᒃ ᐊᖏᓂᖏᑦᑎᒍᑦ
- ᐊᖏᔪᑦ ᓴᓇᓂᕐᒨᖓᔪᑦ ᒫᓃᐸᓗᒃᑐᑦ 0-1% ᑲᑎᓯᒪᔪᓗᑎᒃ ᐊᖏᓂᖏᑦᑎᒍᑦ
- ᒥᑭᑦᑐᑦ ᓴᓇᓂᐅᔪᑦ ᒫᓃᐸᓗᒃᑐᑦ 8-10% ᑲᑎᓯᒪᔪᓗᑎᒃ ᐊᖏᓂᖏᑦᑎᒍᑦ
- ᐱᔨᑦᑎᕋᐅᑎᓄᑦ ᐱᓕᕆᑎᑦᑎᓂᐅᔪᑦ ᒫᓃᐸᓗᒃᑐᑦ 60-75% ᑲᑎᓯᒪᔪᓗᑎᒃ ᐊᖏᓂᖏᑦᑎᒍᑦ.
- ᖃᐅᔨᒋᐊᕐᓂᕐᒥ ᐱᔨᑦᑎᕋᐅᑎᓄᑦ, ᐊᔾᔨᒌᒍᓐᓇᖏᒻᒪᑕ. ᑕᐃᒪᓕ ᐅᓇ ᑎᑎᕋᖅᑕᐅᓯᒪᔪᖅ ᐱᔨᑦᑎᕋᐅᑎᓄᑦ ᐱᓕᕆᑎᑦᑎᓂᐅᔪᑎᑐᑦ. ᑖᒃᑯᐊᓕ ᒫᓃᓐᓂᕐᓴᐅᑭᒃᓗᑎᒃ 6-15%.

ᐱᓕᕆᑦᑎᓂᐅᔪᑦ >$25,000-ᓂ <=$100,000: ᐊᑭᖏᑦᑎᒍᑦ: ᖃᓄᐃᑦᑑᓂᖏᑦᑎᒍᑦ

ᐊᑖᓂ ᑎᑎᖅᑐᒐᖅ *“ᓄᓇᕗᑦ ᒐᕙᒪᒃᑯ ᑐᓂᓯᖃᑦᑕᖅᑐᖏ ᑕᒪᐃᓐᓂ ᐱᓕᕆᑦᑎᓂᐅᔪᓂ ᐊᑭᖏᑦᑎᒍᑦ ᑐᓂᔭᐅᔪᑦ - ᐊᑭᖏᑦᑎᒍᑦ - ᐱᓕᕆᑦᑎᓂᐅᔪᓄᑦ >$25,000-ᓂ <=$100,000 - ᐃᓚᐅᖏᕐᓗᑎᒃ ᐱᔾᔪᑎᑖᕈᑎᑦ”* ᓇᐃᓈᖅᓯᒪᔪᒃᑯ ᓴᖅᑭᑎᑦᑎᓯᒪᕗᖅ ᑐᓂᓯᓂᐅᖃᑦᑕᖅᑐᓂ ᐱᓕᕆᑦᑎᓂᖅᒥ ᖃᓄᐃᓕᖓᓂᖓᒍᑦ ᐊᒻᒪ ᖃᓄᐃᑦᑑᓂᖓᒍ ᐊᑭᑐᓂᖅᓴᓂᑦ $25,000 ᐊᒻᒪ ᐊᑭᑭᓐᓂᖅᓴᓄᑦ ᓇᓕᒧᑎᔪᓄᑦᑑᓐᓂ $100,000 ᐃᓚᐅᖏᕐᓗᑎᒃ ᐱᔾᔪᑎᑖᕈᓐᓇᐅᑎᑦ.

ᓄᓇᕗᑦ ᒐᕙᒪᖔ
ᑐᓂᓯᖃᑦᑕᖅᑐᖅ ᐱᓕᕆᑦᑎᔾᔪᑎᓂᑦ ᑐᓂᔭᐅᔪᓂ ᖃᓄᐃᓕᖓᓂᖓᒍᑦ ᐊᒻᒪ ᖃᓄᐃᑦᑑᓂᖓᒍᑦ - ᐊᑭᖏᑦᑎᒍᑦ
ᐱᓕᕆᑦᑎᓂᐅᔪᓄᑦ > $25,000-ᓂ <=$100,000
ᐃᓚᐅᖏᕐᓗᑎᒃ ᐱᔾᔪᑎᑖᕈᑏ
2014/15

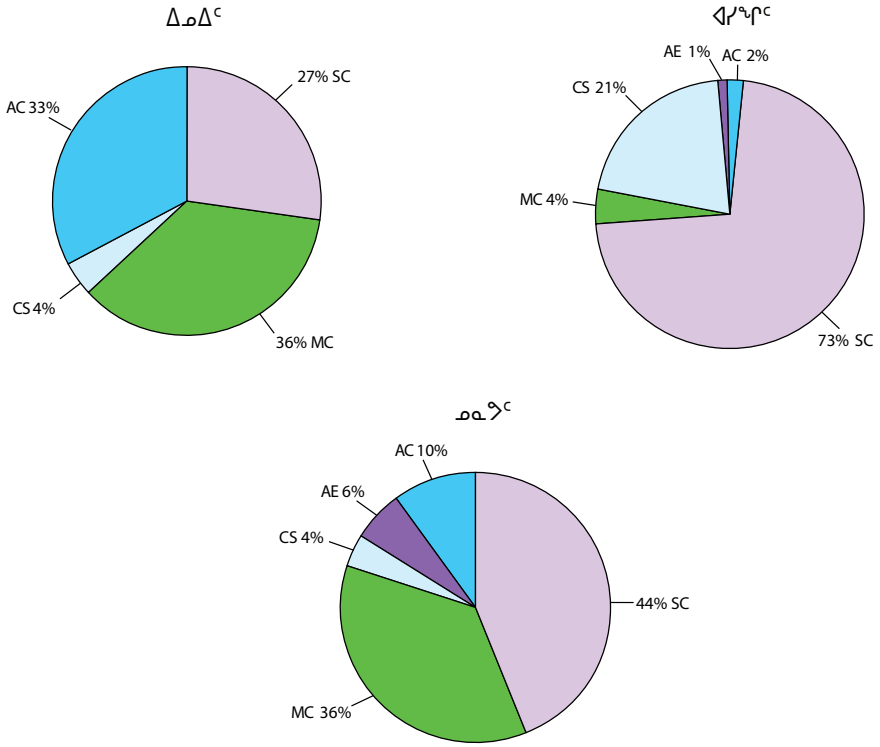

ᐅᓇ ᐃᓚᖓ ᕿᒥᕐᕈᐊᖅᓯᒪᔪᖅ ᐱᓕᕆᑦᑎᓂᐅᔪᓂ ᐊᖏᓂᖅᓴᓂ $25,000-ᓂ ᒥᑭᓐᓂᖅᓴᐅᓪᓗᑎ ᓇᓕᒧᖅᖃᖅᓗᑎᒡᓗᓐᓂ $100,000-ᓂ ᐃᓚᐅᖏᕐᓗᑎᒃ ᓂᐅᕕᕈᓐᓇᐅᑎᓄᑦ ᐱᓕᕆᑦᑎᓂᐅᔪᑦ. ᑎᑎᖅᑐᒐᖅ ᐊᒻᒪ ᓇᓗᓇᐃᒃᑯᑎᒋᔭᐅᔪᑦ ᓴᕿᔫᖅᑎᑦᑎᕗᑦ ᑐᓂᓯᓂᐅᖃᑦᑕᖅᑐᓂ ᐅᑯᓄᖓ ᐃᓄᐃᑦ, ᓄᓇᕗᑦ ᐊᒻᒪ ᐊᓯᖏᑦ ᓇᒥᓂᖏᓐᓂᑦ ᖃᓄᐃᑦᑑᓂᖏᑦᑎᒍᑦ ᐱᓕᕆᑦᑎᓂᐅᔪᑦ. ᐅᓇ ᓇᓗᓇᐃᒃᑯᑎ ᓴᕿᔫᖅᑎᑦᑎᕗᖅ ᐃᓄᐃᑦ ᑐᓂᔭᐅᖏᓐᓂᖅᓴᐅᖃᑦᑕᖅᑐᖏᓐᓂᑦ ᑎᑎᕋᐅᔭᖅᓂᒧᑦ/ᓴᓇᔭᓇᐊᓕᓕᓇᓂᖅᓂᒧᑦ ᑕᒪᐅᓈᖓᔪᓂ ᑮᓇᐅᔭᑎᒍᑦ. ᑕᒪᐃᒪᐃᖏᓐᓇᐸᓗᒃᑐᖅ ᑕᒪᓐᓇ ᐊᕐᕌᒍᓂ 8-ᓂ.

ᐃᓄᐃᑦ ᐊᒻᒪ ᓄᓇᕗᑦ ᓇᒥᓂᖏᑦ ᓵᓚᒃᓴᖅᓯᒪᕗᑦ 80%-ᓂ ᐊᑭᖏᑦᑎᒍᑦ ᒥᑭᑦᑐᑦ ᓴᓇᔭᒃᓴᓄᑦ ᐊᒻᒪ ᓱᕋᒃᓯᒪᔪᓕᕆᓂᕐᒧ ᐱᔭᑦᑎᕋᐅᑎᓂ 2014/15-ᒥ ᐊᒻᒪ 2013/14-ᒥ, ᓵᓚᖅᖃᖅᓯᒪᔨᓗᑎᒃ 81%-ᓂ. 2012/13-ᒥ ᓵᓚᖅᖃᖅᓯᒪᔨᓗᑎᒃ 95%-ᓂ. ᑕᒪᓐᓗ ᐊᔾᔨᒌᐸᓗᐃᓐᓇᖅᑐᑦ ᐊᕐᕌᒍᓂ 6 ᐅᑯᐊ ᐃᓄᐃᑦ ᐊᒻᒪ ᓄᓇᕗᑦ ᓇᒥᓂᖏ ᓵᓚᒃᓴᖅᓯᒪᓂᕐᓴᐅᓂᖏᑦ ᐊᕕᒃᑐᖅᓯᒪᓂᖏᑦᑎᐳᑦ ᐅᑯᐊ ᐱᓕᕆᑦᑎᓂᐅᔪᑦ.

ᑐᓂᐅᖃᖅᑕᐅᖃᑦᑕᕐᓂᖏ ᐱᓕᕆᑦᑎᔾᔪᑏᑦ ᖃᓄᐃᑦᑑᓂᖏᑦᑎᒍᑦ - ᐊᑭᖏᑦᑎᒍᑦ ᐱᓕᕆᑦᑎᓂᐅᔪᓄᑦ >$25,000-ᓂ <=$100,000 - ᐃᓚᐅᖏᓗᑎ ᐱᕐᒍᑎᑦ

2014/15
(ᑕᐅᔭᖏᓐᓂᑦ)

ᖃᓄᐃᑦᑑᓂᖅ	ᑐᓂᔭᐅᔪᑦ	ᐃᓄᐃᑦ		ᓄᓇᕗᑦ		ᐊᓯᖏᑦ	
ᖃᖓᑕᓗᒍᕐᑎᑦᑎᓂᖅ (AC)	$ 2,530	$ 2,174	86%	$ 72	3%	$ 284	11%
ᑎᑎᕋᐅᔾᓂᖅ/ᓴᓇᔭᕆᐊᓕᕆᓂᖅ (AE)	208	-	-	39	19	169	81
ᖃᐅᔨᒋᐊᕐᓂᕐᒥᑦ ᐱᔨᑦᑎᕋᐅᑎᑦ (CS)	4,038	283	7	27	1	3,728	92
ᒥᑭᑦᑐᑦ ᓴᓇᓂᐅᔪᑦ ᐅᓐᓕᓐᓂᑦ ᐋᕿᒃᓯᒪᓂᕐᒧᑦ ᐱᔨᑦᑎᕋᐅᑎᑦ (MC)	3,301	2,384	72	255	8	662	20
ᐱᔨᑦᑎᕋᐅᑎᓄᑦ ᐱᓕᕆᑦᑎᓂᐅᔪᑦ (SC)	14,904	1,780	12	312	2	12,812	86
ᑲᑎᖕᓗᒋᑦ	$ 24,981	$ 6,621	27%	$ 705	3%	$ 17,655	71%

2013/14
(ᑕᐅᔭᖏᓐᓂᑦ)

ᖃᓄᐃᑦᑑᓂᖅ	ᑐᓂᔭᐅᔪᑦ	ᐃᓄᐃᑦ		ᓄᓇᕗᑦ		ᐊᓯᖏᑦ	
ᖃᖓᑕᓗᒍᕐᑎᑦᑎᓂᖅ (AC)	$ 2,213	$ 1,602	72%	$ 163	7%	$ 448	20%
ᑎᑎᕋᐅᔾᓂᖅ/ᓴᓇᔭᕆᐊᓕᕆᓂᖅ (AE)	318	-	-	40	13	278	87
ᖃᐅᔨᒋᐊᕐᓂᕐᒥᑦ ᐱᔨᑦᑎᕋᐅᑎᑦ (CS)	3,186	308	10	-	-	2,878	90
ᒥᑭᑦᑐᑦ ᓴᓇᓂᐅᔪᑦ ᐅᓐᓕᓐᓂᑦ ᐋᕿᒃᓯᒪᓂᕐᒧᑦ ᐱᔨᑦᑎᕋᐅᑎᑦ (MC)	2,721	1,836	67	377	14	508	19
ᐱᔨᑦᑎᕋᐅᑎᓄᑦ ᐱᓕᕆᑦᑎᓂᐅᔪᑦ (SC)	16,165	1,161	7	983	6	14,021	87
ᑲᑎᖕᓗᒋᑦ	$ 24,603	$ 4,907	20%	$1,563	6%	$ 18,133	74%

2012/13
(ᑕᐅᔭᖏᓐᓂᑦ)

ᖃᓄᐃᑦᑑᓂᖅ	ᑐᓂᔭᐅᔪᑦ	ᐃᓄᐃᑦ		ᓄᓇᕗᑦ		ᐊᓯᖏᑦ	
ᖃᖓᑕᓗᒍᕐᑎᑦᑎᓂᖅ (AC)	$ 1,736	$ 1,330	77%	$ -	-%	$ 406	23%
ᑎᑎᕋᐅᔾᓂᖅ/ᓴᓇᔭᕆᐊᓕᕆᓂᖅ (AE)	559	-	-	118	21	441	79
ᖃᐅᔨᒋᐊᕐᓂᕐᒥᑦ ᐱᔨᑦᑎᕋᐅᑎᑦ (CS)	8,089	583	7	779	10	6,727	83
ᒥᑭᑦᑐᑦ ᓴᓇᓂᐅᔪᑦ ᐅᓐᓕᓐᓂᑦ ᐋᕿᒃᓯᒪᓂᕐᒧᑦ ᐱᔨᑦᑎᕋᐅᑎᑦ (MC)	1,809	1,206	67	512	28	91	5
ᐱᔨᑦᑎᕋᐅᑎᓄᑦ ᐱᓕᕆᑦᑎᓂᐅᔪᑦ (SC)	13,651	1,531	11	382	3	11,738	86
ᑲᑎᖕᓗᒋᑦ	$ 25,844	$ 4,650	18%	$ 1,791	7%	$ 19,403	75%

ᐊᕐᕌᒍ 7-ᓂ ᐃᖏᕐᕋᓂᖓ ᓴᕿᑎᑦᑎᓯᒪᔪᖅ ᑕᒪᒃᑯᐊ ᐱᓕᕆᑦᑎᓂᐅᔪᑦ ᑐᓂᔭᐅᓯᒪᔪᑦ "ᐊᓯᖏᑦ" ᓇᒥᓂᖏᓐ ᐅᑯᓄᖓᐅᓂᕐᓴᐅᕐᖅ ᑎᑎᕋᐅᔾᓂᖅ/ᓴᓇᔭᕆᐊᓕᕆᓂᕐᓄ, ᖃᐅᔨᒋᐊᕐᓂᕐᒥᑦ ᐱᔨᑦᑎᕋᐅᑎᓄᑦ ᐊᒻᒪ ᐱᔨᑦᑎᕋᐅᑎᓄᑦ ᐱᓕᕆᑦᑎᓂᐅᔪᓄᑦ. ᐃᓄᐃᑦ ᓇᒥᓂᖏᑦ ᓵᓚᖃᕐᓂᖅᓴᐅᓲᖓᐅᑦ ᖃᖓᑕᓗᒍᖅᑎᑦᑎᓂᕐᓄᑦ ᐊᒻᒪ ᒥᑭᑦᑐᓂ ᓴᓇᓂᐅᔪᓂᑦ ᐅᓐᓕᓐᓂ ᐋᕿᒃᓯᒪᓂᕐᒧᑦ ᐱᔨᑦᑎᕋᐅᑎᓄᑦ.

ᖃᐅᔨᓴᕐᓂᐅᔪᑦ ᑕᒪᐃᓐᓂ 2013/14-ᒥ ᐱᓕᕆᑎᑦᑎᓂᐅᔪᑦ >$25,000-ᓂ <=$100,000, ᐃᓚᐅᖏᓗᑎᒃ ᐱᖑᑎᑦ

ᐊᖏᖃᑎᒌᒍᑎᑎᒍᑦ ᐱᓕᕆᑎᑦᑎᓂᐅᔪᑦ ᑕᒫᓃᑦᑐᑦ, 27% ᑲᑎᓯᒪᔨᓗᑎᒃ ᐊᑭᖏᑦᑎᒍᑦ ᑐᓂᔭᐅᓯᒪᕗᑦ ᐃᓄᐃᑦ ᐱᓕᕈᕕᖏᓐᓄᑦ ᐊᒻᒪ 3% ᓄᓇᕗᑦ ᓇᒥᓂᖏᓐᓄᑦ. ᐊᒥᐊᒃᑯᖓᓕ 71% ᑐᓂᔭᐅᓂᑰᕗᑦ ᓇᒥᓂᓇᔭᐅᔪᓄᑦ ᓄᓇᕗᒥᒥ ᑐᖓᕕᒃᑯᓐᓂᑦ ᐅᕝᕙᓃᑦᑐᓂ ᓄᓇᕗᑦ ᒐᕙᒪᒃᑯᓐᓂ ᓇᓗᓇᐃᖅᑕᐅᓯᒪᖏᑦᑐᓂᑦ ᐅᑯᑎᒌᓇᕐᓃᑦ ᓄᓇᕗᒻᒥ ᓇᒥᓂᖃᖅᑐᓂ ᐃᑲᔫᑎ ᐊᑐᐊᖓᕐᒥ. ᐃᒪᐃᓕᖏᑦᑐᑦ ᑕᒪᑯᐊ ᐊᓯᖏᑦ ᓇᒥᓂᓇᔭᖏ ᓄᓇᕗᑦ ᓱᓚᑖᓃᑦᑐᐃᓐᓇᐅᓂᖏᓐᓂᑦ. ᑕᐃᒪᐃᖏᑦᑐᖅ, ᐊᒥᓱᑦ ᓄᓇᕗᒻᒦᑦᑐᑦ ᓇᒥᓂᓇᔭᐅᔪᑦ ᐊᑎᓕᐅᕐᓯᒪᖏᒻᒪᑕ. ᐊᒻᒪᓗ, ᐃᒻᒥᑲᖅᑐᑦ, ᐊᐊᒻᒪᓚᐅᔪᑦ, ᑲᑐᔾᔨᖃᑎᒌᑦ ᐊᒻᒪ ᐊᓯᖏ ᑎᒥᐅᔪᑦ ᐊᑎᓕᐅᖅᓯᒪᖏᒻᒪᑕ ᐱᓕᕆᐊᖃᑦᑕᕐᓂᓇᔭᖏᓐᓄᑦ. ᓲᕐᓗ ᐊᐊᒻᒪᓚᐅᔪᑦ ᐊᑎᓕᐅᖃᑦᑕᖏᒻᒪᑕ ᐅᑯᑎᒌᓇᖅ ᓄᓇᕗᒻᒥ ᓇᒥᓂᖃᖅᑐᓂ ᐃᑲᔫᑎᑦ ᐋᕿᒋᐊᕈᑎᑎᒍᑦ. ᐊᒻᒪ, ᐃᒻᒥᑲᖅᑐᑦ ᐊᑎᓕᐅᕐᓯᒪᔭᓇᐊᖃᕐᒪᑕ ᐊᑎᓕᐅᓕᕈᓐᓇᕐᓗᒋᑦ ᓄᓇᕗᒻᒥ ᓇᒥᓂᖃᖅᑐᓂ ᐃᑲᔫᑎᑎᒍᑦ ᐅᕝᕙᓃᑦᑐᓂ ᓄᓇᕗᑦ ᑐᖓᕕᒃᑯ ᓇᓗᓇᐃᕐᓯᒪᔭᖏᓐᓂᑦ.

ᐃᓄᐃᑦ ᓇᒥᓂᖏᑦ

ᐊᕐᕌᒍᓂ ᐱᖓᓱᓂ ᐊᓂᒍᕐᓯᒪᔪᓂᑦ, ᐊᑭᖏᑦᑎᒍᑦ ᐱᓕᕆᑎᑦᑎᓂᐅᔪᑦ ᐅᑯᓄᖓ ᐃᓄᐃᑦ ᓇᒥᓂᖏᓐ ᐊᔾᔨᒌᖏᑲᑦᑐᑦ ᐅᕙᖓᑦ 18%-ᒥ 20%-ᒧ ᐊᒻᒪ ᐅᕗᖓ 27%. ᐅᑯᐊ ᐊᔾᔨᒌᖏᑦᑑᑎᐅᔪᑦ ᐊᑦᑎᒃᓯᒋᐊᕈᑎᐅᕗᑦ ᐅᑯᓄᖓ ᑐᓂᔭᐅᔪᑦ "ᐊᓯᖏᑦ"ᓄᑦ, ᒫᖓ 75-ᒥ 2012/13-ᒥ ᒪᐅᖓ 71%-ᒧ 2014/15ᒧ.

ᐃᓄᐃᑦ ᓇᒥᓂᖏᑦ ᒥᑭᑦᑐᒥ ᐊᖏᒻᓕᒋᐊᖅᓯᒪᕗᑦ ᐳᓴᕐᑎᑎᒍᑦ ᐊᑭᖏᑦᑎᒍᖓᔪᓂ ᐱᔾᑦᑎᕋᖅᑎᑦᑎᓂᕐᒧ ᐱᓕᕆᑎᑦᑎᔪᑎᓂᒃ (5%) ᑭᓯᐊᓂ ᐊᖏᒻᓕᒋᐊᖅᓯᒪᔨᓗᓂ ᐅᕝᕙᓇ ᖃᖓᑕᓱᒃᑯᖅᑎᑦᑎᓂᒃᑯ 2012/13-ᒥ 2014/15-ᒧ. ᐳᓴᕐᑎᑎᒍᑦ ᓱᓕ ᖁᕝᕙᖅᐸᓕᖅᐳᑦ (86%) 2014/15-ᒥᑦ. ᐊᕐᕌᒍᓂᑦ ᐱᖓᓱᓂ ᐳᓴᕐᑎᑎᒍᑦ ᖃᖓᑕᓱᓕᕆᓂᖅ ᐃᓄᖕᓄ ᖁᕝᕙᖅᐸᓕᐊᖏᓐᓇᖅᐳᖅ 77%-ᒥ 86%-ᒧ.

ᐱᔾᑦᑎᕋᐅᑎᓄᑦ ᐱᓕᕆᑎᑦᑎᓂᐅᔪᓄᑦ, 5%-ᒥ ᐊᖏᒻᓕᒋᐊᕐᓯᒪᓚᐅᕐᐳᖅ ᑐᓂᔭᐅᓂᖓᒍᑦ ᐊᑭᖏᑦᑎᒍᑦ. ᐃᓄᐃᑦ ᓇᒥᓂᖏᑦ ᓵᓚᒃᓴᖅᓯᒪᕗᑦ 12%-ᓂ ᐱᔾᑦᑎᕋᐅᑎᓄᑦ ᐱᓕᕆᑎᑦᑎᓂᐅᔪᓂ ᑮᓇᐅᔭᑎᒍᑦ 2014/15-ᒥ ᐅᓇ ᑕᐅᑐᖓᐊᖅᓗᒍ 7% 2013/14-ᒥ.

- ᒥᑭᑦᑐᑦ ᓴᓇᔭᐅᔭᓕᐊᓖᑦ ᐅᕝᕙᓃᑦ ᐋᕿᒃᓯᒪᓂᕐᒧ ᐱᔾᑦᑎᕋᐅᑎᑦ ᖁᑦᑎᒃᓯᑮᓐᓂᖅᐳᑦ 67%-ᒥ 72%-ᒧ.
- ᖃᖓᑕᓱᒃᑯᑎᑦᑎᓂᐅᔪᑦ ᒫᖓ 72%-ᒥ 86%-ᒧ ᐊᖏᒻᓕᒋᐊᖅᓗᓂ 14%.
- ᖃᐅᔨᒋᐊᕐᓂᕐᒥ ᐱᔾᑦᑎᕋᐅᑎᑦ ᐅᕝᕙᖓ 10%-ᒥ 7%-ᒧ, ᒥᒃᓚᑖᓂᖅᓗᓂ 3%-ᒥᑦ.

ᑕᒪᐃᓐᓂ ᑕᐅᑐᒃᓗᒋᑦ, ᐊᑭᖏᑦᑎᒍᑦ ᑐᓂᔭᐅᔪᑦ ᐃᓄᐃᑦ ᓇᒥᓂᖏᓐᓄᑦ ᐃᒪᓐᓇᐅᓕᓚᐅᕐᐳ ᐅᕝᕙᖓ 20%-ᒥ 2013/14 ᐅᕗᖓ 27%-ᒧ 2014/15-ᒧ.

ᓄᓇᕗᕐᒥ ᓇᒥᓂᓇᔭᐅᔪᑦ

ᐊᕕᒃᑐᖅᑕᐅᓯᒪᓂᒃᑯ ᐊᑭᖏᑦᑎᒍᑦ ᐱᓕᕆᑎᑦᑎᓂᐅᔪᑦ ᐅᑯᓄᖓ ᓄᓇᕗᑦ ᓇᒥᓂᖏᓐᓄᑦ ᐅᕝᕙᖓᑦ 7%-ᒥ 2012/13-ᒥ ᐅᕗᖓ 6% 2013/14-ᒥ ᒥᑭᑦᑐᒥᑦ ᒥᒃᓚᐊᖅᓗᓂ, ᐊᒻᒪ ᒥᒃᓚᐊᒃᑲᓐᓂᖅᓗᓂ 3%-ᒥ 2014/15-ᒥ. ᓄᓇᕗᕐᒥ ᓇᒥᓂᓇᔭᐅᔪᑦ ᓇᓗᓇᐃᖅᑕᐅᓯᒪᖏᒥᔪᑦ ᐃᓄᐃᑦ ᓇᒥᓂᖏᑦᑎᑐᑦ ᐃᓚᐅᑎᑕᐅᔪᑦ ᐅᑯᓇᓂ ᐃᓄᐃᑦ ᓇᒥᓂᖏᓐᓂᑦ.

ᐊᓯᖏᑦ

ᐊᕐᕌᒍᖕᓂ ᐱᖓᓱᓂ ᐊᕕᒃᑐᖅᑕᐅᓯᒪᓂᒃᑯᑦ ᐊᑭᖏᑦᑎᒍᑦ ᐱᓕᕆᑎᑦᑎᓂᐅᔪᑦ ᐅᑯᓄᖓ ᐊᓯᖏᑦ ᓇᒥᓂᖏᓐᓄᑦ ᒥᒃᓚᐊᖅᓯᒪᕗᖅ 4%-ᒥ.

ᐊᕐᕌᒍᓂ ᐱᖓᓱᓂ ᐃᒪᓐᓇᐅᓂᕐᓴᐅᓚᐅᕐᓗᓂ ᐊᕕᒃᑐᖅᑕᐅᓯᒪᓂᒃᑯᑦ.

- ᐃᓄᐃᑦ — 22%
- ᓄᓇᕗᑦ — 5%
- ᐊᓯᖏᑦ — 73%

ᐱᓕᕆᑎᑦᑎᓂᐅᔪᑦ >$25,000-ᓂ <=$100,000: ᐊᖏᓂᖏᑦᑎᒍᑦ - ᖃᓄᐃᑦᑑᓂᖏᑦᑎᒍᑦ

ᐊᑖᓂ ᑎᑎᖅᑐᒐᖅ *“ᓄᓇᕗᑦ ᒐᕙᒪᒃᑯ ᑐᓂᓯᖃᑦᑕᕐᓂᖏ ᑕᒪᐃᓐᓂ ᐱᓕᕆᑎᑦᑎᓂᐅᔪᓂ ᖃᓄᐃᑦᑑᓂᖏᑦᑎᒍᑦ ᐊᒻᒪ ᖃᓄᐃᓕᖓᓂᖓᒍᑦ - ᐊᖏᓂᖏᑦᑎᒍᑦ - ᐱᓕᕆᑎᑦᑎᓂᐅᔪᓄᑦ >$25,000-ᓂ <=$100,000 - ᐃᓚᐅᖏᕐᓗᑎᒃ ᐱᕐᑯᑎᑖᕈᑎᑦ”* ᓇᐃᓈᕐᓯᒪᔪᒃᑯ ᓴᕿᑎᑦᑎᓯᒪᕗᖅ ᑐᓂᓯᓂᐅᖃᑦᑕᖅᑐᓂ ᐱᓕᕆᑎᑦᑎᓂᕐᒥ ᐊᖏᓂᖏᑦᑎᒍᑦ ᐱᓕᕆᑎᑦᑎᓂᐅᔪᓂ ᐊᑭᑐᓂᕐᓴᓂᑦ $25,000 ᐊᒻᒪ ᐊᑭᑭᓐᓂᕐᓴᓄᑦ ᓇᓕᒧᑎᔪᓄᑦᑑᓐᓂ $100,000 ᐃᓚᐅᖏᕐᓗᑎᒃ ᐱᕐᑯᑎᑖᕈᓐᓇᐅᑎᑦ.

ᓄᓇᕗᑦ ᒐᕙᒪᖓ
ᑐᓂᓯᖃᑦᑕᕐᓂᖅ ᐱᓕᕆᑎᑦᑎᔾᔪᑎᓂᑦ ᑐᓂᔭᐅᔪᓂ ᖃᓄᐃᓕᖓᓂᖓᒍᑦ ᐊᒻᒪ ᖃᓄᐃᑦᑑᓂᖓᒍᑦ - ᐊᖏᓂᖏᑦᑎᒍᑦ
ᐱᓕᕆᑎᑦᑎᓂᐅᔪᓄᑦ > $25,000-ᓂ <=$100,000
ᐃᓚᐅᖏᕐᓗᑎᒃ ᐱᕐᑯᑎᑖᕈᑏ
2014/15

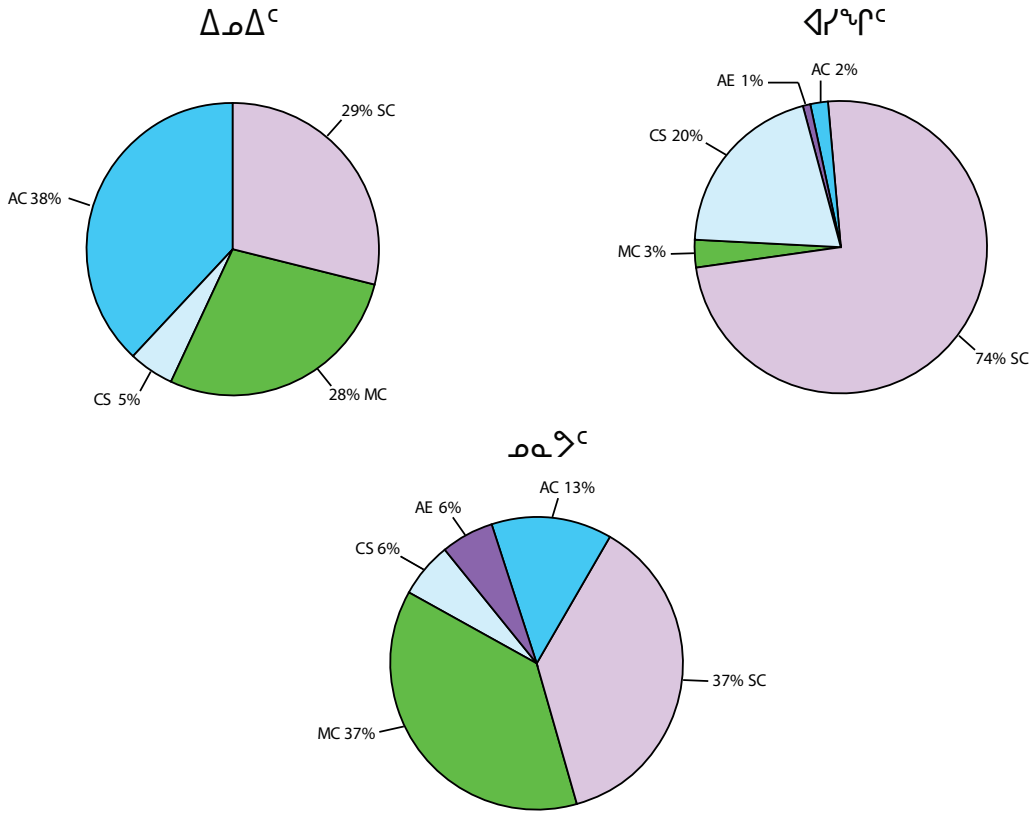

ᑐᓂᔭᐅᖃᑦᑕᕐᓂᖅ ᐱᓕᕆᑎᑦᑎᔾᔪᑎᓂᒃ ᖃᓄᐃᑦᑑᓂᖏᑦᑎᒍᑦ ᐊᒻᒪ ᖃᓄᐃᓕᖓᓂᖏᑦᑎᒍᑦ - ᐊᖏᓂᖏᑦᑎᒍᑦ ᐱᓕᕆᑎᑦᑎᓂᕐᓄᑦ >$25,000-ᓂ <=$100,000 - ᐃᓚᐅᖏᓗᑎᒃ ᐱᕐᖑᑎᑦ

2014/15

ᖃᓄᐃᑦᑑᓂᖓ	ᑐᓂᔭᐅᔪᑦ		ᐃᓄᐃᑦ		ᓄᓇᕗᑦ		ᐊᓯᖏᑦ	
ᖃᖓᑕᓲᑦᑎᑦᑎᓂᖅ (AC)	52	11%	44	85%	2	4%	6	12%
ᑎᑎᕋᐅᔭᕐᓂᖅ/ᓴᓇᔭᕆᐊᓕᕆᓂᖅ (AE)	4	1	-	-	1	25	3	75
ᖃᐅᔨᒋᐊᕐᓂᕐᒥᑦ ᐱᔨᑦᑎᕋᐅᑎᑦ (CS)	72	16	6	8	1	1	65	90
ᒥᑭᑦᑐᑦ ᓴᓇᓂᐅᔪᑦ ᐅᑯᓐᓗᖕᓂᑦ ᐋᕿᒃᓯᒪᓂᕐᒧᑦ ᐱᔨᑦᑎᕋᐅᑎᑦ (MC)	50	11	33	66	6	12	11	22
ᐱᔨᑦᓯᕋᐅᑎᓄᑦ ᐱᓕᕆᑎᑦᓯᓂᐅᔪᑦ (SC)	277	61	34	12	6	2	237	86
ᑲᑎᖕᓗᒋᑦ	455	100%	117	26%	16	4%	322	71%

2013/14

ᖃᓄᐃᑦᑑᓂᖓ	ᑐᓂᔭᐅᔪᑦ		ᐃᓄᐃᑦ		ᓄᓇᕗᑦ		ᐊᓯᖏᑦ	
ᖃᖓᑕᓲᑦᑎᑦᑎᓂᖅ (AC)	49	11%	38	78%	2	4%	9	18%
ᑎᑎᕋᐅᔭᕐᓂᖅ/ᓴᓇᔭᕆᐊᓕᕆᓂᖅ (AE)	7	2	-	-	1	14	6	86
ᖃᐅᔨᒋᐊᕐᓂᕐᒥᑦ ᐱᔨᑦᑎᕋᐅᑎᑦ (CS)	57	13	5	9	-	-	52	91
ᒥᑭᑦᑐᑦ ᓴᓇᓂᐅᔪᑦ ᐅᑯᓐᓗᖕᓂᑦ ᐋᕿᒃᓯᒪᓂᕐᒧᑦ ᐱᔨᑦᑎᕋᐅᑎᑦ (MC)	47	11	32	68	6	13	9	19
ᐱᔨᑦᓯᕋᐅᑎᓄᑦ ᐱᓕᕆᑎᑦᓯᓂᐅᔪᑦ (SC)	286	64	25	9	21	7	240	84
ᑲᑎᖕᓗᒋᑦ	446	100%	100	22%	30	7%	316	71%

2012/13

ᖃᓄᐃᑦᑑᓂᖓ	ᑐᓂᔭᐅᔪᑦ		ᐃᓄᐃᑦ		ᓄᓇᕗᑦ		ᐊᓯᖏᑦ	
ᖃᖓᑕᓲᑦᑎᑦᑎᓂᖅ (AC)	39	8%	29	74%	-	-%	10	26%
ᑎᑎᕋᐅᔭᕐᓂᖅ/ᓴᓇᔭᕆᐊᓕᕆᓂᖅ (AE)	10	2	-	-	2	20	8	80
ᖃᐅᔨᒋᐊᕐᓂᕐᒥᑦ ᐱᔨᑦᑎᕋᐅᑎᑦ (CS)	150	31	11	7	12	8	127	85
ᒥᑭᑦᑐᑦ ᓴᓇᓂᐅᔪᑦ ᐅᑯᓐᓗᖕᓂᑦ ᐋᕿᒃᓯᒪᓂᕐᒧᑦ ᐱᔨᑦᑎᕋᐅᑎᑦ (MC)	28	6	18	64	7	25	3	11
ᐱᔨᑦᓯᕋᐅᑎᓄᑦ ᐱᓕᕆᑎᑦᓯᓂᐅᔪᑦ (SC)	251	53	27	11	10	4	214	85
ᑲᑎᖕᓗᒋᑦ	478	100%	85	18%	31	6%	362	76%

ᑎᑎᖅᑐᒐᖅ ᓯᕗᓪᓕᕐᒥ ᒪᒃᐱᖅᑐᒐᕐᒥ ᓴᕿᑎᑦᑎᓯᒪᔪᖅ ᐳᓴᕿᑎᑦᑎᓂᐅᔪᓂ ᑐᓂᔭᐅᓂᑯᓂ ᖃᓄᐃᑦᑑᓂᖏᑦᑎᒍᑦ ᓇᓗᓇᐃᒃᑯᑎᖏᑦᑎᒍᑦ.

ᐊᕕᒃᑐᖅᑕᐅᓯᒪᓂᖏᑦᑎᒍᑦ ᐱᓕᕆᑎᑦᑎᓂᐅᔪᑦ ᐅᑯᓄᖓ ᐃᓄᐃᑦ ᓇᖏᓂᖏᓐᓄ ᐊᕐᕌᒍ ᐱᖓᓱᓚᐅᑦᑐᓂ ᒫᓃᖏᓐᓇᐸᓗᒃᐳᖅ 22%. ᑭᓯᐊᓂᓕ, ᐊᕐᕌᒍᓂ 8-ᓂ ᖃᐅᔨᓴᓂᐅᔪᓂ ᑕᑯᓯᒪᖑᒍᑦ ᒥᒃᓵᒋᐊᕐᓯᒪᓂᕐᒥ ᐅᑭᖕᖓ 31% 2007/08-ᒥᑦ.

ᐊᕕᒃᑐᖅᑕᐅᓯᒪᓂᖏᑦᑎᒍᑦ ᐱᓕᕆᑎᑦᑎᓂᐅᔪᑦ ᐅᑯᓄᖓ ᓄᓇᕗᑦ ᓇᖏᓂᖏᓐᓄ ᒫᓃᖏᓐᓇᐸᓗᒃᐳᖅ 6%.

ᐊᕕᒃᑐᖅᑕᐅᓯᒪᓂᖏᑦᑎᒍᑦ ᐱᓕᕆᑎᑦᑎᓂᐅᔪᑦ ᐅᑯᓄᖓ ᐊᓯᖏᑦ ᓇᖏᓂᖏᓐᓄᑦ ᒫᓃᖏᓐᓇᐸᓗᒃᐳᖅ 73% ᐊᕐᕌᒍᓂ 7-ᓂ ᑭᖑᓪᓕᖅᐸᓂ.

ᐱᓕᕆᑦᑎᓂᐅᔪᑦ >$100,000 ᐊᑭᖏᑦᑎᒍᑦ - ᖃᓄᐃᑦᑑᓂᖏᑦᑎᒍᑦ

ᐊᑖᓂ ᑎᑎᖅᑐᒐᖅ *“ᓄᓇᕗᑦ ᒐᕙᒪᒃᑯ ᑐᓂᓯᖃᑦᑕᕐᓂᖏ ᑕᒪᐃᓐᓂ ᐱᓕᕆᑦᑎᓂᐅᔪᓂ ᖃᓄᐃᑦᑑᓂᖏᑦᑎᒍᑦ - ᐊᑭᖏᑦᑎᒍᑦ - ᐱᓕᕆᑦᑎᓂᐅᔪᓄᑦ >$100,000 - ᐃᓚᐅᖏᓗᑎᒃ ᐱᕐᑯᑎᑖᕈᑎᑦ”* ᓇᐃᓈᕐᓯᒪᔪᒃᑯ ᓴᕿᑎᑦᑎᓯᒪᕗᖅ ᑐᓂᓯᓂᐅᖃᑦᑕᖅᑐᓂ ᐱᓕᕆᑦᑎᓂᕐᒥ ᐊᑭᖏᑦᑎᒍᑦ ᐱᓕᕆᑦᑎᓂᐅᔪᓂ ᐊᑭᑐᓂᕐᓴᓂᑦ $100,000 ᐃᓚᐅᖏᓗᑎᒃ ᐱᕐᑯᑎᑖᕈᓐᓇᐅᑎᑦ.

ᓄᓇᕗᑦ ᒐᕙᒪᖓ
ᑐᓂᓯᖃᑦᑕᕐᓂᖅ ᐱᓕᕆᑦᑎᔾᔪᑎᓂᑦ ᖃᓄᐃᓕᖓᓂᖓᒍᑦ - ᐊᑭᖏᑦᑎᒍᑦ
ᐱᓕᕆᑦᑎᓂᐅᔪᓄᑦ > $100,000
ᐃᓚᐅᖏᓗᑎᒃ ᐱᕐᑯᑎᑖᕈᑎ
2014/15

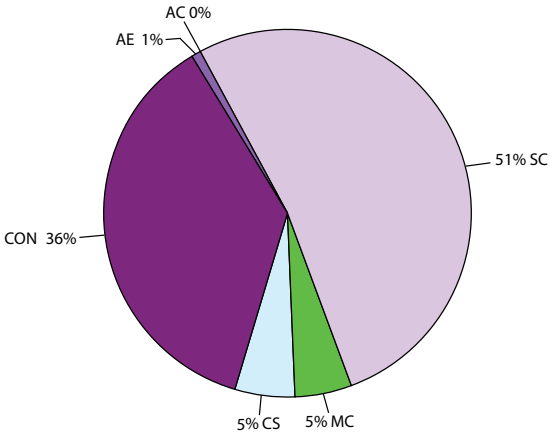

ᑐᓂᓯᖃᑦᑕᕐᓂᖅ ᐱᓕᕆᑦᑎᔾᔪᑎᓂᑦ ᖃᓄᐃᓕᖓᓂᖓᒍᑦ - ᐊᑭᖏᑦᑎᒍᑦ ᐱᓕᕆᑦᑎᓂᐅᔪᓂᑦ >$100,000 - ᐃᓚᐅᖏᓗᑎᒃ ᐱᕐᑯᑎᑖᕈᑎᑦ (ᑕᐅᔾᖏᓐᓂ)

ᖃᓄᐃᑦᑑᓂᖓ	2014/15		2013/14		2012/13	
ᖃᖓᑕᓗᑦᑎᑦᑎᓂᖅ (AC)	$ 941	-%	$ 30,165	10%	$ 1,619	1%
ᑎᑎᕋᐅᔭᕐᓂᖅ/ᓴᓇᔭᕆᐊᓕᕆᓂᖅ (AE)	2,486	1	7,394	2	6,763	2
ᓴᓇᓂᖅ (CON)	83,353	36	171,158	57	85,714	29
ᖃᐅᔨᒋᐊᕐᓂᕐᒥᑦ ᐱᔨᑦᑎᕋᐅᑎᑦ (CS)	12,472	5	6,981	2	24,033	8
ᒥᑭᑦᑐᑦ ᓴᓇᓂᐅᔪᑦ ᐅᑯᑭᓗᓐᓂᑦ ᐊᕐᑭᒃᓯᒪᓂᕐᒧᑦ ᐱᔨᑦᑎᕋᐅᑎᑦ (MC)	12,328	5	13,297	4	8,686	3
ᐱᔨᑦᑎᕋᐅᑎᓄᑦ ᐱᓕᕆᑦᑎᓂᐅᔪᑦ (SC)	117,106	51	71,613	24	172,036	58
ᑲᑎᖕᒥᑦ	$ 228,686	100%	$ 300,608	100%	$ 298,851	100%

ᐅᓇ ᐃᓚᖓ ᕿᒥᕐᕈᐊᕐᓯᒪᔪᖅ ᐱᓕᕆᑦᑎᓂᐅᔪᓂᑦ ᐊᖏᓂᕐᓴᓂ $100,000 ᐃᓚᐅᖏᓗᑎᒃ ᓂᐅᕕᕈᓐᓇᐅᑎᓄᑦ ᐱᓕᕆᑦᑎᔾᔪᑎᑦ. ᑎᑎᖅᑐᒐᖅᓯᒪᔪᖅ ᐊᒻᒪ ᓇᓗᓇᐃᒃᑯᑎ ᖁᓛᓂ ᓴᕿᑎᑦᑎᓯᒪᕗᑦ ᑐᓂᐅᖃᐃᖃᑦᑕᕐᓂᖏᓐᓂᑦ ᐱᓕᕆᑦᑎᔾᔪᑎᓂ ᑮᓇᐃᔭᑎᒍᑦ ᖃᓄᐃᑦᑑᓂᖏᑦᑎᒍᑦ.

ᒥᑭᑦᑐᖅ ᐳᓴᕿᑎᑎᒍ ᐅᑯᓄᖓ ᖃᖓᑕᓗᒃᑯᖅᑎᑦᑎᓂᐅᔪᓂᑦ ᐊᒻᒪ ᑎᑎᕋᐅᔭᕐᓂᖅ/ᓴᓇᔭᕆᐊᓕᕆᓂᖅ ᐱᓕᕆᑦᑎᓂᐅᔪᑦ ᓇᓗᓇᖏᑉᐳᖅ ᐊᑦᑎᖕᓂᖅᓴᐅᑭᖕᓂᖏᓐᓂ ᐊᑭᖏᑦᑎᒍ ᑕᒪᐅᓇ ᐱᓕᕆᑦᑎᔾᔪᑎᓂᑦ.

ᐊᕐᕌᒍ ᐱᖓᓱᓂᑦ ᑎᑎᕋᐅᔭᕐᓂᖅ ᐊᒻᒪ ᓴᓇᔭᕆᐊᓕᕆᓂᖅ, ᖃᐅᔨᒋᐊᕐᓱᖕᓂᕐᒧᑦ ᐱᔪᓐᓇᐅᑎᑦ ᐊᒻᒪ ᒥᑭᑦᑐᑦ ᓴᓇᓂᐅᔪᑦ ᓱᕐᑯᓱᖅᓯᒪᓗᐊᖏᑦᑐᑦ ᐊᑦᑎᒃᑐᒦᖏᓐᓇᐸᓗᒃᑯᑎᒃ ᐊᕕᒃᑐᖅᓯᒪᓂᒃᑯᑦ ᑲᑎᓯᒪᔪᓂ ᐊᑭᖏᑦᑎᒍᑦ ᐱᓕᕆᑦᑎᓂᐅᔪᑦ ᐊᖏᓂᕐᓴᐃᑦ $100,000-ᓂ.

2012/13-ᒥ ᑐᓂᓯᓚᐅᑦᐳᒍᑦ ᐊᒥᓱᑲᓪᓚᕈᓗᖕᓂ ᐊᖏᔪᓂ ᐊᕐᕌᒍᓴᖕᓄ ᐱᓕᕆᑦᑎᓂᕐᒧ ᐅᑯᓄᖓ ᐅᒥᐊᕐᔪᐊᓕᕆᓂᕐᒧᑦ ᐱᔨᑦᑎᕋᐅᑎᓕᕆᔨᓂᑦ. ᐅᓇ ᐊᖏᖏᓪᓕᕐᓂᖅᓯᒪᒻᒪᕆᔭᖅᑐᖅ ᐊᑭᖏᑦᑎᒍᑦ ᐱᔨᑦᑎᕋᐅᑎᓄᑦ ᐱᓕᕆᑦᑎᓂᐅᔪᓂ ᑐᓂᔭᐅᓂᑯᓂᑦ.

2013/14-ᒥ ᐊᑭᖏᑦᑎᒍᑦ ᐱᓕᕆᑦᑎᓂᐅᔪᑦ ᑕᒪᐃᓐᓂᑦ ᐱᔨᑦᑎᕋᐅᑎᓄᑦ ᐱᓕᕆᑦᑎᓂᐅᔪᑦ ᐊᒻᒪ ᖃᐅᔨᒋᐊᕐᓂᕐᒧᑦ ᐱᔨᑦᑎᕋᐅᑎᐅᔪᑦ ᐊᑦᑎᒃᓯᕐᓂᖅᓯᒪᒻᒪᕆᔭᖅᑐᑦ. ᖃᐅᔨᒋᐊᕐᓂᕐᒥ ᐱᔨᑦᑎᕋᐅᑏᑦ ᒥᒃᓵᒋᐊᕐᓯᒪᔪᑦ ᐊᑭᖏᑦᑎᒍᑦ 71%-ᒥ ᐊᒻᒪ ᐱᔨᑦᑎᕋᐅᑎᓄᑦ ᐱᓕᕆᑦᑎᓂᐅᔪᑦ 58%-ᓂ. ᑭᓯᐊᓂᓕ, ᑭᖑᓂᐊᒍᑦ ᐅᓂᒃᑳᓂ ᑕᑯᓂᐊᕐᑐᒍᑦ ᐊᖏᓂᓪᓚᕆᖏᓐᓂᑦ ᖃᐅᔨᒋᐊᕐᓂᕐᒥ ᐱᔨᑦᑎᕋᐅᑏᑦ ᒥᒃᓵᒋᐊᕐᓯᒪᓪᓚᕆᖕᓂᖏᓐᓂᑦ 40%-ᓂ ᑭᓯᐊᓂ ᐊᖏᓂᖓᒍᑦ ᐱᔨᑦᑎᕋᕐᓂᕐᒧ ᐱᓕᕆᑦᑎᓂᐅᔪᑦ ᐊᖏᓪᓕᒋᐊᕐᓯᒪᔪᑦ 10%-ᒥ.

ᐱᓕᕆᑎᑦᑎᓂᐅᔪᑦ >$100,000 ᐊᖏᓂᖏᑦᑎᒍᑦ - ᖃᓄᐃᑦᑑᓂᖏᑦᑎᒍᑦ

ᐊᑖᓂ ᑎᑎᖅᑐᒐᖅ *“ᓄᓇᕗᑦ ᒐᕙᒪᒃᑯ ᑐᓂᓯᖃᑦᑕᕐᓂᖏ ᑕᒪᐃᓐᓂ ᐱᓕᕆᑎᑦᑎᓂᐅᔪᓂ ᖃᓄᐃᑦᑑᓂᖏᑦᑎᒍᑦ - ᐊᖏᓂᖏᑦᑎᒍᑦ - ᐱᓕᕆᑎᑦᑎᓂᐅᔪᓄᑦ >$100,000 - ᐃᓚᐅᖏᕐᓗᑎᒃ ᐱᖁᑎᑖᕈᑎᑦ”* ᓇᐃᓈᕐᓯᒪᔪᒃᑯ ᓴᕿᑎᑦᑎᓯᒪᕗᖅ ᑐᓂᓯᓂᐅᖃᑦᑕᖅᑐᓂ ᐱᓕᕆᑎᑦᑎᓂᕐᒥ ᐊᖏᓂᖏᑦᑎᒍᑦ ᐱᓕᕆᑎᑦᑎᓂᐅᔪᓂ ᐊᑭᑐᓂᕐᓴᓂᑦ $100,000 ᐃᓚᐅᖏᕐᓗᑎᒃ ᐱᖁᑎᑖᕈᓐᓇᐅᑎᑦ.

ᓄᓇᕗᑦ ᒐᕙᒪᖕᒐ
ᑐᓂᓯᖃᑦᑕᕐᓂᖅ ᐱᓕᕆᑎᑦᑎᔾᔪᑎᓂᑦ ᖃᓄᐃᓕᖕᒐᖕᒐᒍᑦ - ᐊᖏᓂᖏᑦᑎᒍᑦ
ᐱᓕᕆᑎᑦᑎᓂᐅᔪᓄᑦ > $100,000
ᐃᓚᐅᖏᕐᓗᑎᒃ ᐱᖁᑎᑖᕈᑎ
2014/15

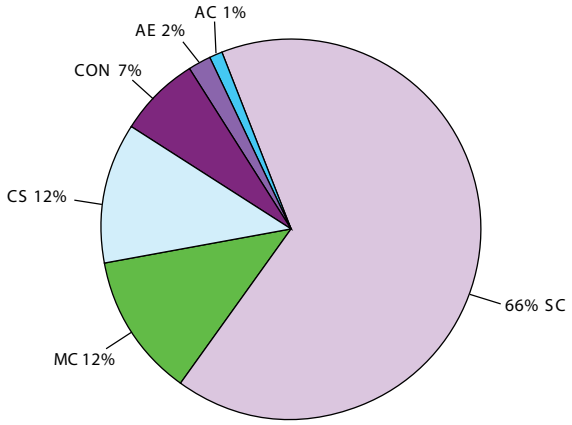

ᑐᓂᓯᖃᑦᑕᕐᓂᖅ ᐱᓕᕆᑎᑦᑎᔾᔪᑎᓂᑦ ᖃᓄᐃᓕᖕᒐᖕᒐᒍᑦ - ᐊᖏᓂᖏᑦᑎᒍᑦ ᐱᓕᕆᑎᑦᑎᓂᐅᔪᓂᑦ >$100,000 - ᐃᓚᐅᖏᕐᓗᑎᒃ ᐱᖁᑎᑖᕈᑎᑦ

ᖃᓄᐃᑦᑑᓂᖕᒐ	2014/15		2013/14		2012/13	
ᖃᖕᒐᑕᓗᑦᑎᑦᑎᓂᖅ (AC)	5	1%	16	5%	5	2%
ᑎᑎᕋᐅᔭᕐᓂᖅ/ᓴᓇᔭᕆᐊᓕᕆᓂᖅ (AE)	7	2	9	3	13	5
ᓴᓇᓂᖅ (CON)	24	7	28	9	16	6
ᖃᐅᔨᒋᐊᕐᓂᕐᒥᑦ ᐱᔨᑦᑎᕋᐅᑎᑦ (CS)	42	12	31	10	51	18
ᒥᑭᑦᑐᑦ ᓴᓇᓂᐅᔪᑦ ᐅᑯᑭᓐᓂᑦ ᐊᕿᒃᓯᒪᓂᕐᒧᑦ ᐱᔨᑦᑎᕋᐅᑎᑦ (MC)	43	12	45	14	23	8
ᐱᔨᑦᑎᕋᐅᑎᓄᑦ ᐱᓕᕆᑎᑦᑎᓂᐅᔪᑦ (SC)	236	66	195	60	178	62
ᑲᑎᕗᒋᑦ	357	100%	324	100%	286	100%

ᐅᓇ ᐃᓚᖕᒐ ᕿᒥᕐᕈᐊᕐᓯᒪᔪᖅ ᐊᖏᓂᐅᔪᓂ ᐱᓕᕆᑎᑦᑎᓂᐅᔪᓂᑦ ᐊᑭᑐᓂᕐᓴᑦ $100,000-ᓂ ᐃᓚᐅᖏᕐᓗᓂ ᓂᐅᕕᕈᓐᓇᐅᑎᓄᑦ ᐱᓕᕆᑎᑦᑎᓂᐅᔪᑦ.

60% ᐊᖏᓂᖏᑦᑎᒍᑦ ᐊᒻᒪ ᐅᖕᒐᑖᓂ 24% ᐊᑭᖏᑦᑎᒍᑦ ᐱᓕᕆᑎᑦᑎᓂᐅᔪᑦ ᑕᒪᐅᓈᖕᒐᔪᓂ ᐅᑯᓄᖕᒐᐅᕗᖅ ᐱᔨᑦᑎᕋᐅᑎᓄᑦ ᐱᓕᕆᑎᑦᑎᓂᐅᔪᑦ. ᐱᔨᑦᑎᕋᐅᑎᓄᑦ ᐱᓕᕆᑎᑦᑎᓂᐅᔪᑦ ᐊᖏᓂᖅᐸᖕᒐᓯᒪᕗᑦ ᐊᖏᓂᖏᑦᑎᒍᑦ ᐅᕗᓇ ᐊᕐᕌᒍᓂ 7-ᖕᒍᓕᕐᑐᓂ.

2014/15-ᒥ, ᐊᑭᖏᑦᑎᒍᑦ ᐱᓕᕆᑎᑦᑎᓂᐅᔪᑦ ᐱᔨᑦᑎᕋᐅᑎᓄᑦ ᐊᒻᒪ ᖃᐅᔨᒋᐊᕐᓯᖕᓂᕐᒧᑦ ᐱᔨᑦᑎᕋᐅᑎᓄᑦ ᖁᕐᕌᓇᐊᖅᑐᐃᓐᓇᐅᕗᒃ. ᐱᔨᑦᑎᕋᐅᑎᓄᑦ ᐱᓕᕆᑎᑦᑎᓂᐅᔪᑦ ᖁᕐᕌᓇᐊᖅᑐᖅ 64%-ᒥ ᐊᒻᒪ ᖃᐅᔨᒋᐊᕐᓯᖕᓂᕐᒧᑦ ᐱᔨᑦᑎᕋᐅᑏᑦ 79%-ᒥ. ᐊᖏᓂᖏᑦᑎᒍᑦᑕᐅᖅ ᑖᒃᑯᐊ ᐱᓕᕆᑎᑦᑎᓂᐅᔪᑦ ᐊᖏᓪᓕᒋᐊᕐᒥᔪᑦ 21%-ᒥ ᐊᒻᒪ 35%-ᒥ. ᐊᑭᖏᑦᑎᒍᑦ ᐊᖏᓂᖏᑦᑎᒍᓪᓗ ᐊᓯᖏᑦ ᐱᓕᕆᑎᑦᑎᓂᐅᖃᑦᑕᖅᑐᑦ ᒥᒃᓵᒋᐊᖅᓯᒪᕗᑦ 2014/15-ᒥ.

ᐱᓕᕆᑦᑎᓂᐅᔪᑦ >$100,000 ᐊᑭᖏᑦᑎᒍᑦ - ᖃᓄᐃᑦᑑᓂᖏᑦᑎᒍᑦ

ᐊᑖᓂ ᑎᑎᖅᑐᒐᖅ *“ᓄᓇᕗᑦ ᒐᕙᒪᒃᑯ ᑐᓂᓯᖃᑦᑕᕐᓂᖏ ᑕᒪᐃᓐᓂ ᐱᓕᕆᑦᑎᓂᐅᔪᓂ ᖃᓄᐃᑦᑑᓂᖏᑦᑎᒍᑦ - ᐊᑭᖏᑦᑎᒍᑦ - ᐱᓕᕆᑦᑎᓂᐅᔪᓄᑦ >$100,000 - ᐃᓚᐅᖏᕐᓗᑎᒃ ᐱᕐᑯᑎᑖᕈᑎᑦ”* ᓇᐃᓈᕐᓯᒪᔪᒃᑯ ᓴᕿᑎᑦᑎᓯᒪᕗᖅ ᑐᓂᓯᓂᐅᖃᑦᑕᖅᑐᓂ ᐱᓕᕆᑦᑎᓂᕐᒥ ᖃᓄᐃᑦᑑᓂᖏᑦᑎᒍᑦ ᐊᑭᖏᑦᑎᒍᑦ ᐱᓕᕆᑦᑎᓂᐅᔪᓂ ᐊᑭᑐᓂᕐᓴᓂᑦ $100,000 ᐃᓚᐅᖏᕐᓗᑎᒃ ᐱᕐᑯᑎᑖᕈᓐᓇᐅᑎᑦ.

ᓄᓇᕗᑦ ᒐᕙᒪᖓ
ᑐᓂᓯᖃᑦᑕᕐᓂᖅ ᐱᓕᕆᑦᑎᔾᔪᑎᓂᑦ ᖃᓄᐃᑑᓂᖏᑦᑎᒍᑦ - ᐊᑭᖏᑦᑎᒍᑦ
ᐱᓕᕆᑦᑎᓂᐅᔪᓄᑦ > $100,000
ᐃᓚᐅᖏᕐᓗᑎᒃ ᐱᕐᑯᑎᑖᕈᑎ
2014/15

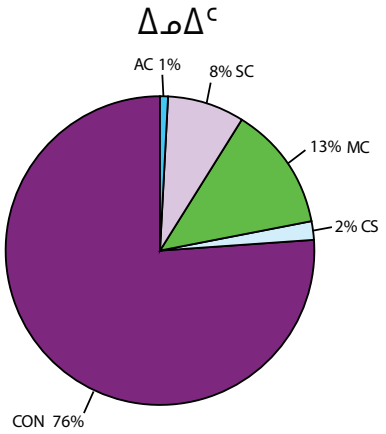

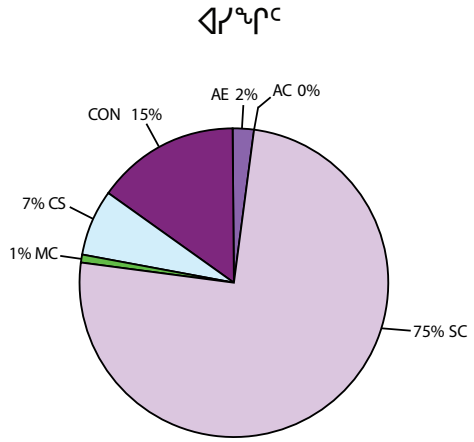

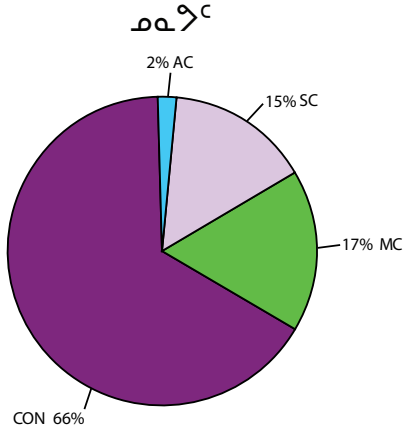

ᑎᑎᖅᑐᒐᖅ ᖁᓛᓂ ᓴᕿᔫᖅᑎᑦᑎᕗᖅ ᑐᓂᓯᖃᑦᑕᕐᓂᕐᒥ ᐱᓕᕆᑦᑎᔾᔪᑎᓂ ᖃᓄᐃᑦᑑᓂᖏᑦᑎᒍᑦ ᐅᑯᓄᖓ ᐃᓄᐃᑦ, ᓄᓇᕗᑦ ᐊᒻᒪ ᐊᓯᖏᑦ ᓇᓗᓇᐃᒃᑯᑎᖏᑦᑎᒍᑦ.

ᑐᓂᓯᖃᑦᑕᕐᓂᖅ ᐱᓕᕆᑎᑦᑎᔾᔪᑎᓂᑦ ᖃᓄᐃᑦᑑᓂᖏᑦᑎᒍᑦ - ᐊᑭᖏᑦᑎᒍᑦ ᐱᓕᕆᑎᑦᑎᓂᐅᔪᓂᑦ >$100,000 - ᐃᓚᐅᖏᓗᑎᒃ ᐱᕐᒍᑎᑖᕈᑏᑦ

2014/15
(ᑕᐅᔾᖏᓐᓂᑦ)

ᖃᓄᐃᑦᑑᓂᖅ	ᑐᓂᔭᐅᔪᑦ		ᐃᓄᐃᑦ		ᓄᓇᕗᑦ		ᐊᓯᖏᑦ	
ᖃᖓᑕᓗᑦᑎᑦᑎᓂᖅ (AC)	$ 940	-%	$ 620	1%	$ 204	2%	$ 116	-%
ᑎᑎᕋᐅᔭᕐᓂᖅ/ᓴᓇᔭᕆᓕᕆᓂᖅ (AE)	2,486	1	-	-	-	-	2,486	2
ᓴᓇᓂᖅ (CON)	83,353	36	55,655	76	6,067	66	21,631	15
ᖃᐅᔨᒋᐊᕐᓂᕐᒥᑦ ᐱᔨᑦᑎᕋᐅᑎᑦ (CS)	12,473	5	1,699	2	-	-	10,774	7
ᒥᑭᑦᑐᑦ ᓴᓇᓂᐅᔪᑦ ᐅᑭᒋᓗᖕᓂᑦ ᐋᖅᑭᒃᓯᒪᓂᕐᒧᑦ ᐱᔨᑦᑎᕋᐅᑎᑦ (MC)	12,328	5	9,817	13	1,530	17	981	1
ᐱᔨᑦᑎᕋᐅᑎᓄᑦ ᐱᓕᕆᑎᑦᑎᓂᐅᔪᑦ (SC)	117,106	51	5,751	8	1,353	15	110,002	75
ᑲᑎᖕᓗᒋᑦ	$ 228,686	100%	$ 73,542	100%	$ 9,154	100%	$ 145,990	100%

2013/14
(ᑕᐅᔾᖏᓐᓂᑦ)

ᖃᓄᐃᑦᑑᓂᖅ	ᑐᓂᔭᐅᔪᑦ		ᐃᓄᐃᑦ		ᓄᓇᕗᑦ		ᐊᓯᖏᑦ	
ᖃᖓᑕᓗᑦᑎᑦᑎᓂᖅ (AC)	$ 30,164	10%	$ 1,044	3%	$ -	-%	$ 29,120	97%
ᑎᑎᕋᐅᔭᕐᓂᖅ/ᓴᓇᔭᕆᓕᕆᓂᖅ (AE)	7,394	2	-	-	-	-	7,394	100
ᓴᓇᓂᖅ (CON)	171,158	57	105,793	62	29,736	17	35,629	21
ᖃᐅᔨᒋᐊᕐᓂᕐᒥᑦ ᐱᔨᑦᑎᕋᐅᑎᑦ (CS)	6,980	2	1,503	22	141	2	5,336	76
ᒥᑭᑦᑐᑦ ᓴᓇᓂᐅᔪᑦ ᐅᑭᒋᓗᖕᓂᑦ ᐋᖅᑭᒃᓯᒪᓂᕐᒧᑦ ᐱᔨᑦᑎᕋᐅᑎᑦ (MC)	13,296	4	8,537	64	3,359	25	1,400	11
ᐱᔨᑦᑎᕋᐅᑎᓄᑦ ᐱᓕᕆᑎᑦᑎᓂᐅᔪᑦ (SC)	71,613	24	7,397	10	1,291	2	62,925	88
ᑲᑎᖕᓗᒋᑦ	$ 300,605	100%	$124,274	41%	$ 34,527	11%	$141,804	47%

2012/13
(ᑕᐅᔾᖏᓐᓂᑦ)

ᖃᓄᐃᑦᑑᓂᖅ	ᑐᓂᔭᐅᔪᑦ		ᐃᓄᐃᑦ		ᓄᓇᕗᑦ		ᐊᓯᖏᑦ	
ᖃᖓᑕᓗᑦᑎᑦᑎᓂᖅ (AC)	$ 1,620	1%	$ 892	55%	$ -	-%	$ 728	45%
ᑎᑎᕋᐅᔭᕐᓂᖅ/ᓴᓇᔭᕆᓕᕆᓂᖅ (AE)	6,763	2	-	-	574	8	6,189	92
ᓴᓇᓂᖅ (CON)	85,715	29	55,545	65	29,480	34	690	1
ᖃᐅᔨᒋᐊᕐᓂᕐᒥᑦ ᐱᔨᑦᑎᕋᐅᑎᑦ (CS)	24,033	8	708	3	728	3	22,597	94
ᒥᑭᑦᑐᑦ ᓴᓇᓂᐅᔪᑦ ᐅᑭᒋᓗᖕᓂᑦ ᐋᖅᑭᒃᓯᒪᓂᕐᒧᑦ ᐱᔨᑦᑎᕋᐅᑎᑦ (MC)	8,685	3	5,703	66	941	11	2,041	24
ᐱᔨᑦᑎᕋᐅᑎᓄᑦ ᐱᓕᕆᑎᑦᑎᓂᐅᔪᑦ (SC)	172,037	58	74,615	43	590	-	96,832	56
ᑲᑎᖕᓗᒋᑦ	$ 298,853	100%	$137,463	46%	$ 32,313	11%	$ 129,077	43%

ᐊᕐᕌᒍᒧ 2014/15, ᐳᓴᑎᑎᒍ ᑕᒪᐃᓐᓂ ᐱᓕᕆᑎᑦᑎᓂᐅᔪᓂᑦ, ᐊᑭᖏᑦᑎᒍᑦ ᐱᓕᕆᑎᑦᑎᓂᐅᔪᑦ ᐅᑯᓄᖓ ᐃᓄᐃᑦ ᒥᒃᓵᒋᐊᖅᑐᑦ 9%-ᒥ. ᑮᓇᐅᔭᓪᓚᕆᑎᒍᑦ ᓴᕿᑎᑦᑎᓯᒪᔪᖅ 41%-ᒥ ᒥᒃᓵᒋᐊᕐᓯᒪᓂᕐᒥ ᐊᑭᖏᑦᑎᒍᑦ ᐱᓕᕆᑎᑦᑎᓂᐅᔪᑦ ᐃᓄᐃᑦ ᓇᒥᓂᖏᓐᓂᑦ. ᐊᑭᖏᑦᑎᒍᑦ ᓄᓇᕗᑦ ᓇᒥᓂᖏᓐᓄ ᒥᒃᓵᒋᐊᖅᑐᑦ 7%-ᓂ ᐊᕕᒃᑐᖅᓯᒪᓂᒃᑯᑦ. ᐳᓴᑎᑎᒍᑦ ᐊᑭᖏᑦᑎᒍᑦ ᐅᑯᓄᖓ "ᐊᓯᖏᑦ" ᓇᒥᓂᖏᓐᓂᑦ ᐊᖏᓪᓕᒋᐊᖅᑐᑦ 17%, ᑖᓐᓇᓕ 3% ᐊᖏᓪᓕᒋᐊᖅᓗᓂ ᑮᓇᐅᔭᓪᓚᕆᑎᒍᑦ.

ᐊᕐᕌᒍᓂ ᐱᖓᓱᓂ ᑕᕝᕙᓂ ᐅᓂᒃᑳᒥ, ᑕᑯᓯᒪᔭᒍᑦ ᐳᓴᑎᑎᒍᑦ ᐊᑭᖏᑦ ᑕᒪᐃᓐᓂ ᐱᓕᕆᑎᑦᑎᓂᐅᔪᑦ ᑕᒪᐅᓇᖓᔪᓂ ᒥᒃᓵᒋᐊᖅᓯᒪᓂᖏᓐᓂ 14%-ᒥ ᐅᑯᓄᖓ ᐃᓄᐃᑦ ᓇᒥᓂᖏᓐᓂᑦ. ᐅᓇ ᓴᕿᑎᑦᑎᓯᒪᔪᖅ ᑮᓇᐅᔭᓪᓚᕆᑎᒍᑦ ᒥᒃᓵᒋᐊᖅᓯᒪᓂᕐᒥᑦ 47%-ᓂ. ᑕᒪᐅᓇᑦᑕᐃᓐᓇᖅ, ᑕᑯᓯᒪᔭᒍᑦ ᒥᒃᓵᒋᐊᖅᓯᒪᓂᕐᒥᑦ 7%-ᓂ ᓄᓇᕗᑦ ᓇᒥᓂᖏᓐᓂᑦ. ᑕᒪᔪᐊ ᒥᒃᓵᒋᐊᕐᓂᐅᔪᑦ ᑕᒪᐅᓇᑦᑕᐃᓐᓇᖅ ᐊᖏᓪᓕᒋᐊᕐᓂᖃᖅᐳᑦ 21% ᐊᖏᓂᖏᑦᑎᒍᑦ ᐊᕕᒃᑐᖅᑕᐅᓯᒪᓂᖏᑦᑎᒍᑦ ᐅᑯᓄᖓ "ᐊᓯᖏᑦ" ᓇᒥᓂᖏᓐᓂᑦ.

ᐃᒪᓇᐅᒃᒍᓪᓗᓂ, ᐊᕐᕌᒍᓂ ᐱᖓᓱᓂᑦ, ᑕᑯᓯᒪᔭᒍᑦ ᑲᑎᓯᒪᔪᑦ ᐊᑭᖏᑦᑎᒍᑦ, ᐊᕕᒃᑐᖅᓯᒪᓂᒃᑯᑦ, ᑕᒪᒃᑯᐊ ᐱᓕᕆᑎᑦᑎᓂᐅᔪᑦ ᑐᓂᔭᐅᔪᑦ ᐃᓄᐃᑦ ᐊᒻᒪ ᓄᓇᕗᑦ ᓇᒥᓂᖏᓐᓂᑦ, ᒥᒃᓵᒋᐊᖅᐸᓕᖅᓯᒪᔪᑦ ᐊᒻᒪ ᐊᓯᖏᑦ ᓇᒥᓂᖏᓐᓄᐊᖅᑕᐅᔪᑦ ᐊᖏᓪᓕᒋᐊᖅᐸᓕᖅᓗᑎᒃ.

ᐱᓕᕆᑎᑦᑎᓂᐅᔪᑦ >$100,000 ᐊᖏᓂᖏᑦᑎᒍᑦ - ᖃᓄᐃᑦᑑᓂᖏᑦᑎᒍᑦ

ᐊᑖᓂ ᑎᑎᖅᑐᒐᖅ *“ᓄᓇᕗᑦ ᒐᕙᒪᒃᑯ ᑐᓂᓯᖃᑦᑕᕐᓂᖏ ᑕᒪᐃᓐᓂ ᐱᓕᕆᑎᑦᑎᓂᐅᔪᓂ ᖃᓄᐃᑦᑑᓂᖏᑦᑎᒍᑦ - ᐊᖏᓂᖏᑦᑎᒍᑦ - ᐱᓕᕆᑎᑦᑎᓂᐅᔪᓄᑦ >$100,000 - ᐃᓚᐅᖏᓗᑎᒃ ᐱᕐᒍᑎᑖᕈᑎᑦ”* ᓇᐃᓈᕐᓯᒪᔪᒃᑯ ᓴᕿᑎᑦᑎᓯᒪᕗᖅ ᑐᓂᓯᓂᐅᖃᑦᑕᖅᑐᓂ ᐱᓕᕆᑎᑦᑎᓂᕐᒥ ᖃᓄᐃᑦᑑᓂᖏᑦᑎᒍᑦ ᐊᖏᓂᖏᑦᑎᒍᑦ ᐱᓕᕆᑎᑦᑎᓂᐅᔪᓂ ᐊᑭᑐᓂᕐᓴᓂᑦ $100,000 ᐃᓚᐅᖏᓗᑎᒃ ᐱᕐᒍᑎᑖᕈᓐᓇᐅᑎᑦ.

ᓄᓇᕗᑦ ᒐᕙᒪᖓ
ᑐᓂᓯᖃᑦᑕᕐᓂᖅ ᐱᓕᕆᑎᑦᑎᔾᔪᑎᓂᑦ ᖃᓄᐃᑑᓂᖏᑦᑎᒍᑦ - ᐊᑭᖏᑦᑎᒍᑦ
ᐱᓕᕆᑎᑦᑎᓂᐅᔪᓄᑦ > $100,000
ᐃᓚᐅᖏᓗᑎᒃ ᐱᕐᒍᑎᑖᕈᑎ
2014/15

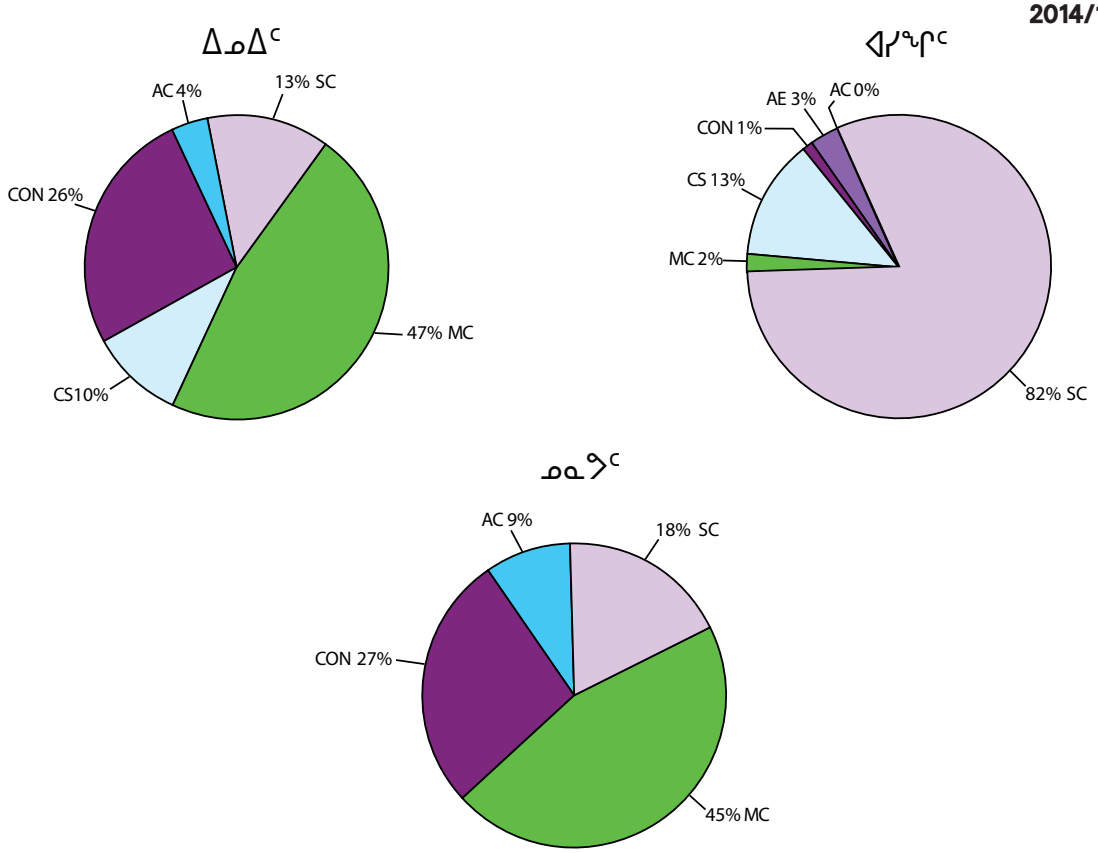

ᑐᓂᓯᖃᑦᑕᕐᓂᖅ ᐱᓕᕆᑎᑦᑎᔾᔪᑎᓂᒃ ᖃᓄᐃᑦᑑᓂᖏᑦᑎᒍᑦ - ᐊᖏᓂᖏᑦᑎᒍᑦ ᐱᓕᕆᑎᑦᑎᔾᔪᑎᓂ >$100,000 - ᐃᓚᐅᖏᓗᑎ ᓂᐅᕕᕈᓐᓇᐅᑎᑦ

2014/15

ᖃᓄᐃᑦᑑᓂᖓ	ᑐᓂᔭᐅᔪᑦ		ᐃᓄᐃᑦ		ᓄᓇᕗᑦ		ᐊᓯᖏᑦ	
ᖃᖓᑕᓲᑯᕐᑎᑦᑎᓂᖅ (AC)	5	1%	3	4%	1	9%	1	-%
ᑎᑎᕋᐅᔭᕐᓂᖅ/ᓴᓇᔭᕆᐊᓕᓕᕆᓂᖅ (AE)	7	2	-	-	-	-	7	3
ᓴᓇᓂᖅ (CON)	24	7	18	26	3	27	3	1
ᖃᐅᔨᒋᐊᕐᓂᕐᒥᑦ ᐱᔨᑦᑎᕋᐅᑎᑦ (CS)	42	12	7	10	-	-	35	13
ᒥᑭᑦᑐᑦ ᓴᓇᓂᐅᔪᑦ ᐅᓐᓱᓗᓐᓂᑦ ᐊᕐᕿᒃᓯᒪᓂᕐᒧᑦ ᐱᔨᑦᑎᕋᐅᑎᑦ (MC)	43	12	33	47	5	45	5	2
ᐱᔨᑦᑎᕋᐅᑎᓄᑦ ᐱᓕᕆᑎᑦᑎᓂᐅᔪᑦ (SC)	236	66	9	13	2	18	225	82
ᑲᑎᑦᓗᒋᑦ	357	100%	70	100%	11	100%	276	100%

2013/14

ᖃᓄᐃᑦᑑᓂᖕᒐ	ᑐᓂᔭᐅᔪᑦ		ᐃᓄᐃᑦ		ᓄᓇᕗᑦ		ᐊᓯᖏᑦ	
ᖃᖓᑕᓲᑰᕐᑎᑦᑎᓂᖅ (AC)	16	5%	5	31%	-	-%	11	69%
ᑎᑎᕋᐅᔭᕐᓂᖅ/ᓴᓇᕆᐊᓕᕆᓂᖅ (AE)	9	3	-	-	-	-	9	100
ᓴᓇᓂᖅ (CON)	28	9	19	68	6	21	3	11
ᖃᐅᔨᒋᐊᕐᓂᕐᒥᑦ ᐱᔨᑦᑎᕋᐅᑎᑦ (CS)	31	10	6	19	1	3	24	77
ᒥᑭᑦᑐᑦ ᓴᓇᓂᐅᔪᑦ ᐅᓐᑭᓐᓃᑦ ᐋᕿᒃᓯᒪᓂᕐᒧᑦ ᐱᔨᑦᑎᕋᐅᑎᑦ (MC)	45	14	29	64	11	24	5	11
ᐱᔨᑦᑎᕋᐅᑎᓄᑦ ᐱᓕᕆᑎᑦᑎᓂᐅᔪᑦ (SC)	195	60	16	8	2	1	177	91
ᑲᑎᖕᓗᒋᑦ	324	100%	75	23%	20	6%	229	71%

2012/13

ᖃᓄᐃᑦᑑᓂᖕᒐ	ᑐᓂᔭᐅᔪᑦ		ᐃᓄᐃᑦ		ᓄᓇᕗᑦ		ᐊᓯᖏᑦ	
ᖃᖓᑕᓲᑰᕐᑎᑦᑎᓂᖅ (AC)	5	2%	3	60%	-	-%	2	40%
ᑎᑎᕋᐅᔭᕐᓂᖅ/ᓴᓇᕆᐊᓕᕆᓂᖅ (AE)	13	5	-	-	1	8	12	92
ᓴᓇᓂᖅ (CON)	16	6	10	63	5	31	1	6
ᖃᐅᔨᒋᐊᕐᓂᕐᒥᑦ ᐱᔨᑦᑎᕋᐅᑎᑦ (CS)	51	18	3	6	4	8	44	86
ᒥᑭᑦᑐᑦ ᓴᓇᓂᐅᔪᑦ ᐅᓐᑭᓐᓃᑦ ᐋᕿᒃᓯᒪᓂᕐᒧᑦ ᐱᔨᑦᑎᕋᐅᑎᑦ (MC)	23	8	15	65	4	17	4	17
ᐱᔨᑦᑎᕋᐅᑎᓄᑦ ᐱᓕᕆᑎᑦᑎᓂᐅᔪᑦ (SC)	178	62	10	6	2	1	166	93
ᑲᑎᖕᓗᒋᑦ	286	100%	41	14%	16	6%	229	80%

2014/15-ᒥ, ᐅᑯᓐᖓ 70-ᓂ ᐱᓕᕆᑎᑦᑎᓂᐅᔪᓂ ᑐᓂᔭᐅᔪᓂ ᐃᓄᐃᑦ ᓇᒥᓂᖏᓐᓄ, 77%-ᖏ ᑖᒃᑯᓐᖓ ᐅᑯᓄᖓᐅᓚᐅᕐᑐᖅ ᒥᑭᑦᑐᓄᑦ ᓴᓇᓂᐅᔪᓄ ᐊᕿᒃᓯᒪᓂᕐᒧᓪᓗ ᐊᒻᒪ ᐱᔨᑦᑎᕋᐅᑎᓄᑦ ᐱᓕᕆᑎᑦᑎᓂᐅᔪᓄᑦ. ᓄᓇᕗᑦ ᓇᒥᓂᖏ ᓵᓚᒃᓴᖅᓯᒪᔾᑦ 11-ᓂ ᐅᑯᓐᖓ 357 ᐱᓕᕆᑎᑦᑎᓂᐅᔪᓂᑦ (3%).

ᐱᔨᑦᑎᕋᐅᑎᓄᑦ ᐱᓕᕆᑎᑦᑎᓂᐅᔪᑦ ᓴᕿᑎᑦᑎᓯᒪᔾᑦ ᐅᓄᖅᓴᐊᓕ ᐱᓕᕆᑎᑦᑎᓂᐅᔪᓂ ᑕᒪᐅᓇ. ᑕᒪᓐᓇᓕ ᑕᐃᒪᐃᖃᑦᑕᐃᖅᐳᖅ ᐊᕐᕌᒍᓂ ᐱᖓᓱᓂᑦ ᐅᓂᒃᑳᐅᓯᕆᔭᐅᔪᓂᑦ.

ᐊᕐᕌᒍᒧ 2014/15, ᐳᓴᕐᑎᑎᒍᑦ ᑲᑎᕗᑎᒃ ᐱᓕᕆᑎᑦᑎᓂᐅᔪᑦ, ᐊᖏᓂᖏ ᐱᓕᕆᑎᑦᑎᓂᐅᔪᑦ ᐅᑯᓄᖓ ᐃᓄᐃᑦ ᓇᒥᓂᖅᑎᐅᔪᓄᑦ ᒥᒃᓵᒋᐊᓚᐅᖅᐳᑦ 3%-ᒥ ᐊᒻᒪ ᐊᖏᓂᖏᑦᑎᒍᑦ ᓄᓇᕗᑦ ᓇᒥᓂᖏᓐᓄᑦ ᒥᒃᓵᒋᐊᖅᓗᑎᒃ 3%-ᒥ. ᐊᖏᓂᖏᑦᑎᒍᑦ ᐱᓕᕆᑎᑦᑎᓂᐅᔪᑦ ᐅᑯᓄᖓ ᐊᓯᖏᑦ ᓇᒥᓂᖏᓐᓄ ᐊᖏᓪᓕᒋᐊᖅᐳᑦ 6%-ᒥ. ᓇᐃᓴᐅᑎᓪᓗᓇᕐᑯ, ᐊᖏᓂᖏᑦᑎᒍ ᐃᓄᐃᑦ ᒥᒃᓵᒋᐊᖅᐳᑦ 7%; ᐊᖏᓂᖏᑦᑎᒍᑦ ᓄᓇᕗᑦ ᒥᒃᓵᒋᐊᖅᐳᑦ 45%-ᒥ; ᐊᒻᒪ ᐊᖏᓂᖏᑦᑎᒍᑦ ᐅᑯᓄᖓ ᐊᓯᖏᑦ ᓇᒥᓂᖏᓐᓄᑦ ᐊᖏᓪᓕᒋᐊᖅᐳᑦ 21%-ᓂ.

ᐊᕐᕌᒍᒧ 2013/14-ᒧ, ᐳᓴᕐᑎᑎᒍᑦ ᑕᒪᐃᓐᓂ ᐱᓕᕆᑎᑦᑎᓂᐅᔪᓂᑦ, ᐊᖏᓂᖏᑦᑎᒍᑦ ᐱᓕᕆᑎᑦᑎᓂᐅᔪᑦ ᑐᓂᔭᐅᔪᑦ ᐃᓄᐃᑦ ᓇᒥᓂᖏᓐᓄᑦ ᐊᖏᓪᓕᒋᐊᖅᐳᑦ 9%-ᒥ. ᐊᖏᓂᖏᑦᑎᒍᑦ ᐱᓕᕆᑎᑦᑎᓂᐅᔪᑦ ᓄᓇᕗᑦ ᓇᒥᓂᖏᓐᓄᑦ ᓱᖁᓯᖅᓯᒪᖏᓚᖅ 6%-ᒥ. ᐊᖏᓂᖏᑦᑎᒍᑦ ᐱᓕᕆᑎᑦᑎᓂᐅᔪᑦ ᐅᖑᓄᖓ "ᐊᓯᖏᑦ" ᓇᒥᓂᖏᓐᓄᑦ ᒥᒃᓵᒋᐊᖅᓯᒪᔾᑦ 9%-ᒥ.

ᐊᕐᕌᒍᒧ 2012/13, ᐳᓴᕐᑎᑎᒍᑦ ᑲᑎᕗᑎ ᐱᓕᕆᑎᑦᑎᓂᐅᔪᑦ, ᐊᖏᓂᖏᑦᑎᒍᑦ ᐱᓕᕆᑎᑦᑎᓃᑦ ᐃᓄᐃᑦ ᓇᒥᓂᖏᓐᓄ ᒥᒃᓵᒋᐊᖅᓯᒪᔪᖅ 11%-ᒥ ᐊᒻᒪ ᐊᖏᓂᖏᑦᑎᒍᑦ ᐅᑯᓄᖓ "ᓄᓇᕗᑦ" ᓇᒥᓂᖏᓐᓄ ᓱᖁᓯᖅᓯᒪᖏᓗᓂ. ᐊᖏᓂᖏᑦᑎᒍᑦ ᐱᓕᕆᑎᑦᑎᓂᐅᔪᑦ ᐅᑯᓄᖓ "ᐊᓯᖏᑦ" ᓇᒥᓂᖏᓐᓄ ᐊᖏᓪᓕᒋᐊᖅᑐᖅ 11%-ᒥ. ᓇᐃᓴᐅᑎᓪᓗᓇᕐᑎᒍᑦ, ᐊᖏᓂᖏᑦᑎᒍᑦ ᑐᓂᔭᐅᔪᑦ ᐃᓄᐃᑦ ᓇᒥᓂᖏᓐᓄ ᒥᒃᓵᒋᐊᖅᑐᖅ 52%-ᒥ; ᐊᖏᓂᖏᑦᑎᒍᑦ ᑐᓂᔭᐅᔪᑦ "ᓄᓇᕗᑦ" ᓇᒥᓂᖏᓐᓄ ᒥᒃᓵᒋᐊᖅᑐᖅ 24%-ᒥ ᐊᒻᒪ ᑐᓂᔭᐅᔪᑦ ᐊᖏᓂᖏᑦᑎᒍᑦ ᐅᑯᓄᖓ "ᐊᓯᖏᑦ" ᓇᒥᓂᖏᓐᓄᑦ ᒥᒃᓵᒋᐊᖅᑐᖅ 2.5%-ᒥ.

ᑕᑯᔪᓐᓇᖅᐳᒍ ᖃᓄᐃᑉᐸᓪᓕᐊᓂᖏᓐᓂ ᐊᖏᓂᖏᑦᑎᒍᑦ ᐱᓕᕆᑎᑦᑎᓂᐅᔪ ᑕᑯᓐᓇ. ᐃᓄᐃᑦ ᓇᒥᓂᖏᑦ ᓵᓚᖅᓴᖅᓯᒪᔪᑦ 20%-ᓂ ᑖᒃᑯᓐᖓ ᐱᓕᕆᑎᑦᑎᓂᐅᔪᓂᑦ, ᓄᓇᕗᑦ ᓇᒥᓂᖏ ᑐᓂᔭᐅᓯᒪᔾᓗᑎᒃ 6%-ᓂ ᑖᒃᑯᓐᖓ ᐱᓕᕆᑎᑦᑎᓂᐅᔪᓂᑦ ᐊᒻᒪ ᐊᓯᖏᑦ ᓇᒥᓂᖏ ᑐᓂᔭᐅᓯᒪᔾᓗᑎᒃ 74%-ᓂ ᐊᖏᓂᖏᑦᑎᒍᑦ ᑖᒃᑯᐊ ᐱᓕᕆᑎᑦᑎᓂᐅᔪᓂᑦ. ᐊᑖᓂ ᓇᓗᓇᐃᒃᑯᑎ ᑕᑯᓗᒍ ᓇᓗᓇᐃᔭᐃᓯᒪᔪᖅ ᐳᓴᕐᑎᑎᒍᑦ ᐱᓕᕆᑎᑦᑎᓂᐅᔪᑦ ᐊᕐᕌᒍ 6-ᓄᑦ.

ᐊᕐᕌᒍ	ᐃᓄᐃᑦ	ᓄᓇᕗᑦ	ᐊᓯᖏᑦ
2014/15	20%	3%	77%
2013/14	23%	6%	71%
2012/13	14%	6%	80%
2011/12	25%	6%	69%
2010/11	20%	5%	75%
2009/10	19%	8%	73%

3. ᐊᖏᖅᑲᑎᒌᖕᓂᒃᑯᑦ ᐱᓕᕆᑎᑦᑎᔾᔪᑎᑦ

ᐊᑖᓂ ᑎᑎᖅᑐᒐᖅ "ᓄᓇᕗᑦ ᒐᕙᒪᒃᑯ ᑐᓂᓯᖃᑦᑕᕐᓂᖏ ᑕᒪᐃᓐᓂ ᐱᓕᕆᑎᑦᑎᓂᐅᔪᓂ >$25,000-ᒥ <=$100,000-ᒧ ᐊᖏᖅᑲᑎᒌᖕᓂᒃᑯᑦ ᐱᓕᕆᑎᑦᑎᔾᔪᑎᑎᒍᑦ" ᓇᐃᓈᕐᓯᒪᔪᒃᑯ ᓴᕿᑎᑦᑎᓯᒪᕗᖅ ᑐᓂᓯᖃᑦᑕᕐᓂᕐᒥ ᐊᖏᖅᑲᑎᒌᖕᓂᒃᑯᑦ ᐱᓕᕆᑎᑦᑎᔾᔪᑎᑎᒍᑦ - ᐊᕿᖏᑦᑎᒍᑦ ᐃᓚᐅᖏᓗᑎᒃ ᐱᕐᓱᑎᓄᑦ ᐱᓕᕆᑎᑦᑎᓂᐅᔪᑦ, ᐱᓕᕆᑎᑦᑎᔾᔪᑎᕕᓃ ᑕᒪᑐᒪ ᐊᕐᕌᒍᑦ ᓯᕗᓂᐊᓂ ᐊᒻᒪ ᐱᓕᕆᑎᑦᑎᔾᔪᑎᐅᔪᑦ ᐊᖏᕈᑎᑎᒍᑦ ᒪᓂᓴᐅᑎᑎᒍᑦ.

ᓄᓇᕗᑦ ᒐᕙᒪᖕᒐ
ᑐᓂᓯᖃᑦᑕᕐᓂᖅ ᐱᓕᕆᑎᑦᑎᔾᔪᑎᓂᑦ >$25,000-ᒥ <=$100,000-ᒧ ᐱᓕᕆᑎᑦᑎᔾᔪᑎᑎᒍᑦ - ᐊᕿᖏᑦᑎᒍᑦ
2014/15

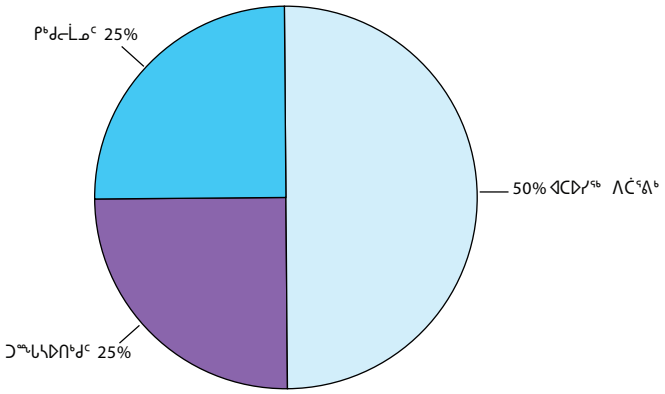

ᑐᓂᓯᖃᑦᑕᕐᓂᖅ ᐱᓕᕆᑎᑦᑎᔾᔪᑎᓂᑦ >$25,000-ᒥ <=$100,000-ᒧ ᐱᓕᕆᑎᑦᑎᔾᔪᑎᑎᒍᑦ - ᐊᕿᖏᑦᑎᒍᑦ (ᑕᐅᓴᖏᓐᓂᑦ)

ᐅᑭᐅᖅ	ᑐᓂᔭᐅᔪᑦ	ᑭᒃᑯᓕᒫᓄᑦ		ᑐᙵᕕᐅᑎᒃᑯᑦ		ᐊᑕᐅᓯᖅ ᐱᑖᕐᕕᒃ	
2014/15	$12,052	$2,999	25%	$3,014	25%	$6,039	50%
2013/14	11,580	2,810	24	2,638	23	6,132	53
2012/13	13,067	2,360	18	3,039	23	7,668	59

ᐱᓕᕆᑎᑦᑎᓂᐅᔪᑦ ᓇᓗᓇᐃᔭᖅᑕᐅᓯᒪᔪᑦ ᐱᒡᒍᓴᐅᑎᓂᒃᑰᖕᒪᖔ ᐱᒡᒍᓴᐅᑎᓂᒃᑰᖏᒻᒪ ᑦᑐᓐᓂ ᐊᑭᑦᑐᕋᐅᑎᓂᒃᑯᑦ ᐅᑯᕐᓂᓐᓂ ᑐᒃᓯᕋᐅᑎᑎᒍᑦ. ᐱᒡᒍᓴᐅᑎᑦᑎᓂᖅ ᑐᑭᖅᑲᖅᐳᖅ ᐊᑕᐅᓯᑐᐊᖕᒍᖏᑦᑐᒥ ᐱᓕᕆᕐᕕᖕᒥ ᑭᐅᑯᔾᔪᓂᐅᑦᑐᓂ; ᑕᐃᒪᐃᑎᑦᑎᑯᒃᐳᑦ ᑐᙵᕕᐅᑎᑎᒍ ᐅᑯᕐᓂᓐᓂ ᑭᒃᑯᓕᒫᓄ ᓴᕿᑮᔭᖅᑐᓂ ᒪᓂᓴᐅᑎᑎᒍᑦ. ᐱᒡᒍᓴᐅᑎᓂᒃᑰᖏᓐᓂᖅ ᑐᑭᖅᑲᖅᐳᖅ ᐊᑕᐅᓯᑐᐊᖅ ᐱᓕᕆᕐᕕᐅᔪᖅ ᑐᓂᓯᑯᔭᐅᓗᓂ ᐊᑭᑦᑐᕋᐅᑎᒍᑎᒥ ᑐᒃᓯᕋᐅᑎᒥᑦᑐᓐᓂᑦ; ᑕᒪᓐᓕ ᖃᐅᔨᒪᔭᐅᓂᕐᓴᐅᔪᖅ 'ᐊᑕᐅᓯᑐᐊᖅ' ᐅᑯᕐᓂᓐᓂ 'ᐃᓄᑐᐊᖅ' ᐱᑖᕐᕕᐅᔪᓐᓇᖅᑐᖅ. ᐊᖏᖅᑲᑎᒍᑦ ᐊᒻᒪ ᐊᖏᓂᖅᑲᑎᒍᑦ ᐅᑯᐊ ᐊᑕᐅᓯᑐᐊᕐᒥ ᐱᑖᕐᕕᐅᔪᓐᓇᖅᑐᓄᑦ ᐅᑯᓂ ᐅᖃᐅᓯᐅᓂᐊᕐᒥᔪᖅ.

2014/15-ᒥ, ᑲᑎᒪᔨᒪᑦᑐᑎᒃ ᐱᓕᕆᑎᑦᑎᓂᐅᔪᑦ ᐊᑭᖏᑦᑎᒍᑦ ᐃᒪᓐ $12,052,000 (ᑕᐅᓴᓄ ᖃᓂᑦᖠᓄᑦ), $6,013,000 ᐅᖠᒐᓚᐅᖅᐳᖅ ᑭᒃᑯᓕᒫᓄᑦ ᐅᑯᕐᓂᓐᓂᑦ ᑐᙵᕕᐅᑎᑎᒍᑦ ᐊᑭᑦᑐᕋᐅᑎᓂ ᑐᒃᓯᕋᐅᑎᓂᓗᑦᑐᓐᓂᑦ (50%) ᐊᒻᒪ $6,039,000 ᐅᑯᓇᖠᓚᐅᕐᐳᖅ ᐊᑕᐅᓯᑐᐊᖅᒥ ᐱᑖᕐᕕᐅᔪᓐᓇᖅᑐᓄᑦ (56%).

2013/14-ᒥ, ᐅᑯᖕᖠ ᑲᑎᓯᒪᑦᑐᑎᒃ ᐱᓕᕆᑎᑦᑎᓂᐅᔪᓂᑦ ᐊᑭᖏᑦᑎᒍᑦ $11,580,000 (ᑕᐅᓴᓄ ᖃᓂᑦᖠᓄᑦ), $5,448,000 ᐅᑯᓇᖠᖠ ᐊᑐᖅᑕᐅᓯᒪᔪᑦ ᑭᒃᑯᓕᒫᓄ ᐅᑯᕐᓂᓐᓂ ᑐᙵᕕᐅᑎᑎᒍ ᐊᑭᑦᑐᕋᐅᑎᒍᑎᑎᒍ ᐱᔪᒪᓂᒃᑯᑦ ᐅᑯᕐᓂᓐᓂ ᑐᒃᓯᕋᐅᑎᓕᐊᒃᑯ (47%) ᐊᒻᒪ $6,132,000 ᐊᑕᐅᓯᑐᐊᖅᒥ ᐱᑖᕐᕕᐅᔪᓐᓇᕐᑐᓄᑦ (53%).

2012/13-ᒥ, ᐅᑯᖕᖠ ᑲᑎᓯᒪᑦᑐᑎᒃ ᐱᓕᕆᑎᑦᑎᓂᐅᔪᓂᑦ ᐊᑭᖏᑦᑎᒍ $13,067,000 (ᑕᐅᓴᓄ ᖃᓂᑦᖠᓄᑦ), $5,399,000 ᐅᑯᓇᖠᖠ ᐊᑐᖅᑕᐅᓯᒪᔪᑦ ᑭᒃᑯᓕᒫᓄ ᐅᑯᕐᓂᓐᓂ ᑐᙵᕕᐅᑎᑎᒍ ᐊᑭᑦᑐᕋᐅᑎᒍᑎᓂ ᐱᔪᒪᓂᒃᑯᑦ ᐅᑯᕐᓂᓐᓂ ᑐᒃᓯᕋᐅᑎᓕᐊᒃᑯ (41%) ᐊᒻᒪ $7,668,000 ᐊᑕᐅᓯᑐᐊᖅᒥ ᐱᑖᕐᕕᐅᔪᓐᓇᕐᑐᓄᑦ (59%).

ᓄᓇᕗᑦ ᒐᕙᒪᒃᑯ ᑐᓂᓯᓂᕐᒧ ᐊᑐᐊᕕᖏᑦᑎᒍᑦ, ᑭᒃᑯᓕᒫᓂ ᐊᑭᑦᑐᕋᐅᑎᑦᑎᓂᕐᒧ ᐊᒻᒪ ᑐᒃᓯᕋᐅᑎᓂ ᑐᓯᕋᐅᓯᐅᓂᕐᒧᑦ ᐊᑐᖅᑕᐅᔭᕆᐊᖃᖅᑐᑦ ᑕᒪᐃᓐ ᐱᕐᓱᑎᒃᓴᓄᑦ ᐊᒻᒪ ᐱᔨᑦᑎᕋᐅᑎᓄ ᐊᑭᖅᑐᖅᑐᓄᑦ $25,000 ᐅᖠᒐᓚᓂ ᐊᒻᒪ ᓴᓇᓂᕐᒧᑦ ᐊᑭᖅᑐᖅᑐᑦ $100,000 ᐅᖠᒐᓚᓂ. ᑐᙵᕕᐅᑎᓂ ᐊᑭᑦᑐᕋᐅᑎᓄᑦ ᐊᑐᖅᑕᐅᖃᑦᑕᖅᐳᑦ ᐱᕐᓱᑎᒃᓴᓄᑦ ᐱᔨᑦᑎᕋᐅᑎᓄᑦᑐ $5,000 ᐅᖠᒐᓚᓐᓂᑦᑐᓂ ᑭᓯᐊᓂ $25,000 ᑐᖠᓐᓂᓗᑎᒃ. ᐅᓇ ᐃᓚᖃᕐᒥᔪᖅ ᐅᑯᓂᖠ ᑎᑎᕋᐅᔭᕐᓂᖅ/ᓴᓇᔭᕆᐊᓕᕆᓂᕐᒥᑦᑐ ᐊᒻᒪ ᓴᓇᓂᕐᒥ ᐊᑭᖅᑐᖅᑐᓂ $100,000 ᑐᖠᓂ.

ᖁᓛᓂ ᑎᑎᖅᑐᖠᒥ ᑕᑯᕗᒍᑦ ᐊᕐᕌᒍ ᐱᖠᓱᓂ, ᐊᑭᖏᑦᑎᒍᑦ ᐊᕕᒃᑐᖅᓯᒪᓂᒃᑯ ᐅᑯᐊ ᐊᑕᐅᓯᑐᐊᕐᒥ ᐱᑖᕐᕕᐅᔪᓐᓇᖅᑐᓄᑦ ᐱᓕᕆᑎᑦᑎᓂᐅᔪᑦ ᒥᒃᓵᒋᐊᕐᓯᒪᕗᖅ 9%-ᓂ. ᑮᓇᐅᔭᑎᒍ ᓴᕿᑎᑦᑎᓯᒪᔪᖅ 21%-ᒥ ᒥᒃᓵᒋᐊᕐᓯᒪᓂᖠᓂᑦ.

ᐱᓕᕆᑦᑎᓂᐅᔪᑦ >$25,000-ᒥ <=$100,000-ᒧ: ᐱᓕᕆᑦᑎᔾᔪᑎᑎᒍᑦ

ᐊᑖᓂ ᑎᑎᖅᑐᒐᖅ *“ᓄᓇᕗᑦ ᒐᕙᒪᒃᑯ ᑐᓂᓯᖃᑦᑕᕐᓂᖏ ᑕᒪᐃᓐᓂ ᐱᓕᕆᑦᑎᓂᐅᔪᓂ >$25,000-ᒥ <=$100,000-ᒧ ᐊᖏᖃᑎᒌᖕᓂᒃᑯᑦ ᐱᓕᕆᑦᑎᔾᔪᑎᑎᒍᑦ”* ᓇᐃᓈᕐᓯᒪᔪᒃᑯ ᓴᕿᑎᑦᑎᓯᒪᕗᖅ ᑐᓂᓯᖃᑦᑕᕐᓂᕐᒥ ᐊᖏᖃᑎᒌᖕᓂᒃᑯᑦ ᐱᓕᕆᑦᑎᔾᔪᑎᑎᒍᑦ - ᐊᑭᖏᑦᑎᒍᑦ ᐃᓚᐅᖏᓗᑎᒃ ᐱᕐᖑᑎᓄᑦ ᐱᓕᕆᑦᑎᓂᐅᔪᑦ, ᐱᓕᕆᑦᑎᔾᔪᑎᕕᓃ ᑕᒪᑐᒪ ᐊᕐᕌᒍᑉ ᓯᕗᓂᐊᓂ ᐊᒻᒪ ᐱᓕᕆᑦᑎᔾᔪᑎᐅᔪᑦ ᐊᖏᕈᑎᑎᒍᑦ ᒪᓂᓴᐅᑎᑎᒍᑦ.

ᓄᓇᕗᑦ ᒐᕙᒪᖓ
ᑐᓂᓯᖃᑦᑕᕐᓂᖅ ᐱᓕᕆᑦᑎᔾᔪᑎᓂᑦ >$25,000-ᒥ <=$100,000-ᒧ ᐱᓕᕆᑦᑎᔾᔪᑎᑎᒍᑦ
- ᐊᖏᓂᖏᑦᑎᒍᑦ
2014/15

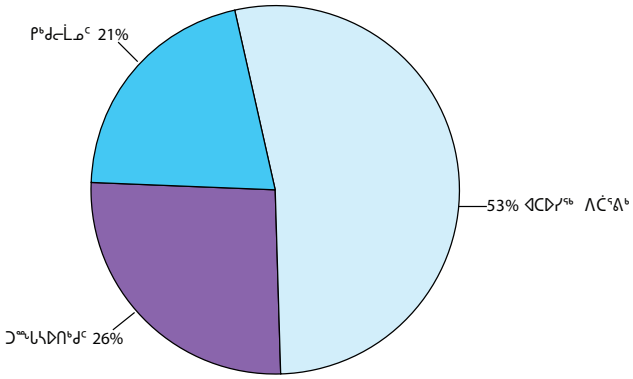

ᑐᓂᓯᖃᑦᑕᕐᓂᖅ ᐱᓕᕆᑦᑎᔾᔪᑎᓂ ᐱᓕᕆᑦᑎᔾᔪᑎᑎᒍᑦ - ᐊᖏᓂᖏᑦᑎᒍᑦ

ᐅᑭᐅᖅ	ᑐᓂᔭᐅᔪᑦ	ᑭᒃᑯᓕᒫᓄᑦ		ᑐᙵᕐᓴᐅᑎᒃᑯᑦ		ᐊᑕᐅᓯᖅ ᐱᑖᕐᕕᒃ	
2014/15	216	45	21%	57	26%	114	53%
2013/14	221	50	23	55	25	116	52
2012/13	235	38	16	57	24	140	60

ᐊᕐᕌᒍᒧ 2013/14, ᐳᓴᕐᑎᑎᒍᑦ ᐊᕕᒃᑐᕐᓯᒪᓂᒃᑯ ᐊᖏᓂᖏᑦᑎᒍ ᐅᑯᓄᖓ ᐊᑕᐅᓯᑐᐊᕐᒥ ᐱᑖᕐᕕᐅᖃᑦᑕᖅᑐᓄ ᐱᓕᕆᑦᑎᓂᐅᔪᑦ ᒥᒃᓵᒋᐊᖅᐳᑦ 8%-ᒥ 2012/13-ᒥ. ᐅᓇ ᓴᕿᑎᑦᑎᓯᒪᔪᖅ ᒥᒃᓵᒋᐊᖅᓯᒪᓂᓪᓚᕆᒥ ᖃᔅᓯᐅᓂᖏᑦᑎᒍᑦ ᐊᑕᐅᓯᑐᖃᕐᒥ ᐱᑖᕐᕕᐅᕙᒃᑐᓄᑦ ᐱᓕᕆᑦᑎᓂᐅᔪᑦ 17%-ᒥ.

ᐊᕐᕌᒍᒧ 2012/13, ᐳᓴᕐᑎᑎᒍᑦ ᐊᖏᓂᖏᑦᑎᒍᑦ ᐅᑯᓄᖓ ᐊᑕᐅᓯᑐᐊᕐᒥ ᐱᑖᕐᕕᐅᕙᒃᑐᓄ ᐊᖏᒡᓕᒋᐊᖅᓯᒪᔪᑦ ᒥᑭᑦᑐᒥ ᐃᒪᓐ 2%. ᑭᓯᐊᓂᓕ, ᓇᐃᓴᐅᑎᓪᓚᒃᑎᒍᑦ ᒥᒃᓵᒋᐊᕐᓂᐅᔪᖅ ᐃᒪᓐ 26-ᓂ ᑐᓂᔭᐅᓯᒪᖏᓐᓂᕐᓴᐅᓪᓗᑎ ᐊᑕᐅᓯᑐᐊᕐᒥ ᐱᑖᕐᕕᐅᕙᒃᑐᑦ ᐱᓕᕆᑦᑎᓂᐅᔪᓂᑦ (17%).

ᐊᕐᕌᒍᒧ 2014/15, ᐳᓴᕐᑎᑎᒍᑦ ᐊᖏᓂᖏᑦᑎᒍᑦ ᐅᑯᓄᖓ ᐊᑕᐅᓯᑐᐊᕐᒥ ᐱᑖᕐᕕᐅᕙᒃᑐᓄ ᐱᓕᕆᑦᑎᓂᐅᔪᑦ ᒥᒃᓵᒋᐊᖅᓯᒪᕗᑦ 1%-ᓂ ᑕᒪᐅᓇ ᐊᑭᖃᖅᑐᓂᑦ, ᓇᐃᓴᐅᑎᓪᓚᒃᑎᒍᑦ, ᓴᕿᑎᑦᑎᓯᒪᕗᖅ 2%-ᒥ ᒥᒃᓵᒋᐊᕐᓯᒪᓂᕐᒥ.

ᐊᕐᕌᒍ ᐱᖓᓱᓂ ᖃᓄᐃᓕᐅᕐᓂᐅᔪᖅ ᓴᕿᑎᑦᑎᓯᒪᕗᖅ 36-ᓂ ᐅᓄᙱᓐᓂᕐᓴᓂ ᐱᓕᕆᑦᑎᓂᐅᔪᑦ ᐊᑕᐅᓯᑐᐊᕐᒥ ᐱᑖᕐᕕᐅᕙᒃᑐᓄᖅᑕᐅᓚᐅᕐᐳᑦ ᐅᑭᒋᓐᓂᑦ ᒥᒃᓵᒋᐊᖅᐸᓕᖅᓗᓂ 26%-ᒥ.

ᐱᓕᕆᑦᑎᓂᐅᔪᑦ >$25,000-ᒥ <=$100,000-ᒧ: ᖃᓄᐃᑦᑑᓂᖏᑦᑎᒍᑦ

ᐊᑖᓂ ᑎᑎᖅᑐᒐᖅ *“ᓄᓇᕗᑦ ᒐᕙᒪᒃᑯ ᑐᓂᓯᖃᑦᑕᕐᓂᖏ ᐊᑕᐅᓯᑐᐊᕐᒥ ᐱᑖᖅᑕᐅᕙᒃᑐᓄᑦ ᐱᓕᕆᑦᑎᓂᐅᔪᑦ >$25,000-ᒥ <=$100,000-ᒧ ᖃᓄᐃᑦᑑᓂᖏᑦᑎᒍᑦ”* ᓇᐃᓈᕐᓯᒪᔪᒃᑯ ᓴᕿᑎᑦᑎᓯᒪᕗᖅ ᑐᓂᓯᖃᑦᑕᕐᓂᕐᒥ ᐊᑕᐅᓯᑐᐊᕐᒥ ᐱᑖᖅᑕᐅᕙᒃᑐᓄ ᖃᓄᐃᑦᑑᓂᖏᑦᑎᒍᑦ - ᐊᑭᖏᑦᑎᒍᑦ.

ᓄᓇᕗᑦ ᒐᕙᒪᖓ
ᑐᓂᓯᖃᑦᑕᕐᓂᖅ ᐊᑕᐅᓯᑐᐊᕐᒥ ᐱᑖᖅᑕᐅᕙᒃᑐᓂ ᐱᓕᕆᑦᑎᔾᔪᑎᓂᒃ
>$25,000-ᒥ <=$100,000-ᒧ
ᖃᓄᐃᑦᑑᓂᖏᑦᑎᒍᑦ - ᐊᑭᖏᑦᑎᒍᑦ
2014/15

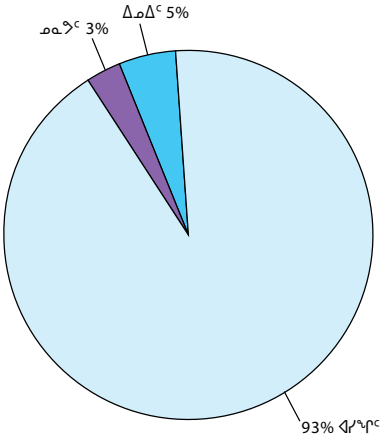

ᑐᓂᓯᖃᑦᑕᕐᓂᖅ ᐊᑕᐅᓯᑐᐊᕐᒥ ᐱᑖᖅᑕᐅᕙᒃᑐᓂ ᐱᓕᕆᑦᑎᔾᔪᑎᓂᒃ ᖃᓄᐃᑦᑑᓂᖏᑦᑎᒍᑦ - ᐊᑭᖏᑦᑎᒍᑦ (ᑕᐅᔾᖏᓐᓂᑦ)

ᖃᓄᐃᑦᑑᓂᖓ	ᑐᓂᔭᐅᔪᑦ	ᐃᓄᐃᑦ		ᓄᓇᕗᑦ		ᐊᓯᖏᑦ	
2014/15	$6,039	$277	5%	$167	3%	$5,595	93%
2013/14	6,133	187	3	164	3	5,782	94
2012/13	7,668	317	4	-	-	7,351	96

2013/14-ᒥ, 6%-ᑐᐃᓐᓇᐃᑦ ᐱᓕᕆᑦᑎᓂᐅᔪᑦ ᐊᑭᖏᑦᑐᒍ ᐊᑕᐅᓯᑐᐊᕐᒥ ᐱᑖᖅᑕᐅᕙᒃᑐᓄ ᑐᓂᔭᐅᓚᐅᕐᑐᑦ ᐃᓄᐃᑦ/ᓄᓇᕗᑦ ᓇᒥᓂᖏᓐᓄᑦ. 94% ᑐᓂᔭᐅᓯᒪᔅᓗᑎᒃ ᐊᓯᖏᑦ ᓇᒥᓂᖏᓐᓄᑦ.

2014/15-ᒥ, 8%-ᑐᐃᓐᓇᐃᑦ (ᐊᖏᓕᒋᐊᕐᔪᓂᖅ) ᐱᓕᕆᑦᑎᓂᐅᔪᑦ ᐊᑭᖏᑦᑎᒍᑦ ᐊᑕᐅᓯᑐᐊᕐᒥ ᐱᑖᖅᑕᐅᕙᒃᑐᓄ ᑐᓂᔭᐅᓚᐅᕐᑐᑦ ᐃᓄᐃᑦ/ᓄᓇᕗᑦ ᓇᒥᓂᖏᓐᓄᑦ, 93% ᑐᓂᔭᐅᔅᓗᑎᒃ ᐊᓯᖏᑦ ᓇᒋᒥᓂᖏᓐᓄᑦ.

2012/13-ᒥ, 4% ᐱᓕᕆᑦᑎᓂᐅᔪᑦ ᐊᑭᖏᑦᑎᒍᑦ ᐊᑕᐅᓯᑐᐊᕐᒥ ᐱᑖᖅᑕᐅᕙᒃᑐᓂ ᐅᑯᓇᖕᒐᓚᐅᕐᑐᑦ ᐃᓄᐃᑦ ᐊᒻᒪ ᓄᓇᕗᑦ ᓇᒥᓂᖏᓐᓄᑦ, (ᓄᓇᕗᑦ ᓇᒥᓂᖏᓐᓄ ᐱᑕᖃᖏᑦᔅᓗᓂ) ᐊᒻᒪ 96% ᐊᓯᖏᑦ ᓇᒥᓂᖏᓐᓄᑦ.

ᓇᓗᓇᖏᓚᖅ, ᖃᓄᐃᑦᐸᓕᐊᓂᐅᔪᖅ ᐊᕐᕌᒍᓂ 6-ᓂᑦ 90% ᐅᖓᑖᓂ ᐊᑭᖏᑦᑎᒍᑦ ᐱᓕᕆᑦᑎᓂᐅᔪᑦ ᐊᑕᐅᓯᑐᐊᕐᒥ ᐱᑖᖅᑕᐅᕙᒃᑐᓄ ᑕᒪᐅᓇ ᐊᑭᖏᑦᑎᒍᑦ ᑐᓂᔭᐅᓯᒪᔪᑦ ᐃᓄᐃᑦ ᐊᒻᒪ ᓄᓇᕗᑦ ᓇᒥᓂᓇᖏᑕᖏᓐᓄᑦ.

ᐊᑕᐅᓯᑐᐊᕐᒥ ᐱᑖᕐᕕᐅᕙᑐᓕᕆᓂᕐᒧ ᐅᖃᐅᓯᒃᓴᑦ

ᒪᓕᒃᑕᐅᔭᕆᐊᖃᖅᑐᑦ ᐊᑕᐅᓯᑐᐊᕐᒥ ᐱᑖᕐᕕᐅᕙᒃᑐᓂ ᑐᓂᓯᖃᑦᑕᕐᓂᕐᒥ ᐱᓕᕆᑦᑎᓂᐅᔪᓂ ᓇᓗᓇᐃᖅᑕᐅᓯᒪᔪᑦ ᐃᓚᖓ 8-ᒥᑦ ᒐᕙᒪᒃᑯ ᐊᖏᕈᑎᑎᒍᑦ ᐱᓕᕆᑦᑎᓂᕐᒧ ᐱᕐᑯᔭᖏᓐᓂᑦ. ᐊᑕᐅᓯᑐᐊᕐᒥ ᐱᑖᕐᕕᐅᕙᒃᑐᓂ ᑐᓂᓯᓂᖅ ᐊᖏᑦᑕᐅᓯᒪᔪ *“ᐱᓕᕆᑦᑎᓂᕐᒧ ᐊᖓᔪᖅᖄᖅ ᐅᒃᐱᕈᓯᒃᑯᓂ, ᑐᖓᓚᖃᕐᑎᐊᖅᑐᓂ, ᐃᒪᓐ*

(1) ᐱᕐᑯᑎᑦ, ᐱᔾᑦᑎᕋᐅᑎᑦ ᐅᕙᓘᓐᓂ ᓴᓇᓂᖅ ᐱᔭᐅᔭᕆᐊᖃᓪᓗᒃᑯᓂ ᐊᒻᒪ ᑭᖑᕙᕆᐊᕐᑕᐅᓯᒪᓂᖓ ᐊᑲᐅᖏᓕᐅᕈᑕᐅᒻᒪᕆᒍᓐᓇᕐᑯᓂ ᑭᒃᑯᓕᒫᓄᑦ; ᐅᕙᓘᓐᓂ

(2) ᐊᑕᐅᓯᑐᐊᕐᓂ ᐱᓕᕆᔪᓐᓇᖅᑐᓂ ᐊᑐᐃᓐᓇᖅᑕᖃᕈᓂ ᐊᒻᒪ ᐊᔪᖏᒃᑯᓂ ᐱᓕᕆᑦᑎᓂᐅᔪᖅ ᒐᕙᒪᒃᑯᓐᓂ; ᐅᕙᓘᓐᓂ

(3) ᐱᓕᕆᑦᑎᓂᐅᔪᖅ ᑎᑎᕋᐅᔭᕐᓂᖅ/ᓴᓇᔭᕆᐊᓕᕆᓇᓂᕐᒧᑦ ᐱᔾᑦᑎᕋᐅᑎᐅᒍᓂ ᐊᑭᖃᕐᓗᓂᓗ $25,000 ᑎᑭᓯᒪᔪᓂ ᐊᑭᖏᑦᑎᒍᑦ, ᐅᕙᓘᓐᓂ ᖃᓄᐃᑦᑐᐃᓐᓇᐅᒐᓗᐊᕈᓂ ᐱᓕᕆᑦᑎᓂᐅᔪᖅ $5,000 ᐅᖓᑖᓐᔭᖏᓪᓗᓂᓗ ᐊᑭᖓᒍ”.

ᑐᓂᓯᖃᑦᑕᕐᓂᕐᒧ ᐱᓕᕆᕕᐅᓪᓗᑕ, ᐱᓇᓱᐊᖃᖅᐳᒍᑦ ᐊᑭᖏᑦᑎᒍᑦ ᐱᐅᓂᖅᐹᓂ ᓄᓇᕗᑦ ᒐᕙᒪᒃᑯᓐᑦ ᐊᑐᕐᓗᑕ. ᑕᒪᒃᓇ ᐊᔪᕐᓇᖏᑦᑐᖅ ᑭᓯᐊᓂ ᐱᒡᒍᔭᐅᑎᑎᑦᑎᓂᒃᑯ, ᑭᒃᑯᓕᒫᓂ ᐊᑭᑦᑐᕋᐅᑎᑦᑎᓂᒃᑯᑦ. ᓄᓇᓕᓐᓂ ᒐᕙᒪᒃᑯᓐᓪᓗ ᐱᔾᑦᓯᕋᖅᑎᒃᑯᑦ ᑐᓂᓯᓂᕐᒥ ᐱᓕᕆᕕᐅᔪᖅ ᐱᓕᕆᖃᑎᖃᖃᑦᑕᖅᐳᑦ ᐊᓯᖏᓐᓂ ᒐᕙᒪᒃᑯ ᐱᓕᕆᕕᖏᓐᓂ ᐸᕐᓇᐅᓯᐅᕋᓱᒃᓗᑎ ᖃᓄᖅ ᑐᓂᓯᖃᑦᑕᕐᓂᐊᕐᓂᕐᒥ. ᐃᒪᐃᓯᒪᔭᒍ, ᐊᔪᕐᓇᖏᑦᑕᕐᖓ, ᐊᕿᒃᓯᓪᓗᑕ ᒪᓂᓴᐅᑎᑎᒍ ᐊᖏᕈᑎᓂ ᓴᓇᕕᖏᓐᓂ ᐱᑖᕐᕕᖏᓐᓂ ᐸᕐᓇᕕᖏᓐᓂ ᐱᔾᑦᑎᕋᐅᑎᓂ. ᒪᓂᓴᐅᑎᑎᒍᑦ ᐊᖏᕈᑏ (SOA's) ᐃᖃᔫᑕᐅᔪᖅ ᐊᑕᐅᓯᑐᐊᕐᒥ ᐱᑖᕐᕕᐅᕙᒃᑐᓂ ᐱᓕᕆᑦᑎᔪᑎᓂ ᑐᓂᓯᖏᓐᓂᕐᓴᐅᕐᓂᓪᓗᒋᑦ. ᐱᓕᕆᖃᑎᖃᖃᑦᑕᕆᔭᒍᑦ ᒐᕙᒪᒃᑯ ᐱᓕᕆᕕᖏᓐᓂ ᖃᐅᔨᓴᓯᒃᓗᑕ ᐊᐅᓚᑦᑎᓂᒃᑯ ᑭᓯᓂ ᐱᔭᕆᐊᖃᖅᑐᖏᓐᓂ, ᐊᒥᓯᓪᓗ ᖃᓄᐃᒃᓴᖏᑦᑐᒃ ᒪᓂᓴᐅᑎᓂ ᐊᖏᕈᑎᑎᒍᑦ.

ᑭᓯᐊᓂᓕ, ᐱᓪᓚᕆᓐᓂ ᐊᑐᕐᓂᖅᑕᐅᖃᑦᑕᕐᒪ ᒪᑯᐊ ᐱᒡᒍᔭᐅᑎᑦᑎᓂᒃᑯ ᐱᓕᕆᐊᕆᔭᐅᔪᓐᓇᖏᑦᑐᓂ ᐊᒻᒪ ᐱᓕᕆᐊᖑᒍᔭᕆᐊᖃᖅᑐᖅ ᐅᑯᓄᖓ ᑎᔭᒪᓄ ᐊᑕᐅᓯᑐᐊᕐᒥ ᐱᑖᕐᕕᐅᕙᒃᑐᓄ ᑐᕌᒐᒍᓂ.

ᐊᒥᓱᑦ ᖃᓄᐃᓕᐅᕐᓂᐅᔪᑦ ᑐᑭᒧᐊᕈᑎᑎᑑᖃᑦᑕᕐᒪᑕ ᒪᓐᑦᓚᕆᒍ ᐊᑕᐅᓯᑐᐊᕐᒥ ᐱᑖᕐᕕᐅᕙᒃᑐᒥ ᐱᓕᕆᑦᑎᓂᒃᑯᑦ. ᓲᕐᓗ, ᒪᑯᐊ ᓇᓗᓇᐃᒃᑯᑎᖃᓪᓚᕆᒃᑐᓂ ᐊᒃᑐᐊᔪᓂᑦ ᐅᕙᓘᓐᓂ ᓇᒥᓂᖃᓪᓚᕆᒃᑐᓂᒃ (ᐃᒪᐃᑦᑐᓂ ᓲᕐᓗ ᐃᓚᓂᐊᕈᑎᒃᓴᓄᑦ) ᐅᕙᓘᓐᓂ ᐃᓚᒃᓴᖅᑖᕆᐊᖃᕈᑎᒃ ᓄᓇᓯᐅᑎᓄᑦ ᐱᑯᑎᓄᓘᓐᓂ (ᒪᑯᑎᑐᓇᖅ ᐸᒻᐸᒥ ᓱᕐᑐᖅᖃᓂᕈᓂ ᐅᖅᓱᐊᓗᓕᓐᔪᑎ ᓄᓇᓯᐅᑎᒥ ᐅᕙᓘᓐᓂ ᐃᓚᒃᓴᓂ ᐳᐊᕐᓇᔭᐅᑎᓄ ᐊᐳᑕᐃᔭᐃᔾᔪᑎᓄᑦ). ᑕᒪᒃᑯᐊᓕ ᐱᓴᓴᐅᑎᓂᒃᑰᕆᐊᖃᖏᒻᒪᑕ ᑭᓯᐊᓂᓕ ᐃᒪᐃᑦᑑᑎᑕᐅᖓᑕ ‘ᐊᑕᐅᓯᑐᐊᖅ ᓂᐅᕕᕐᓇᕐᑐᖅ’-ᒥᑦᑐᓂᑦ.

ᐃᒪᐃᓕᖏᑦᑐᑦ ‘ᐊᑕᐅᓯᑐᐊᖅ ᐱᑖᕐᕕᐅᕙᒃᑐᖅ’ ᑐᓂᔭᐅᔭᕆᐊᖃᓕᖕᓂᖓᓂ ᓂᐅᕕᕐᓂᐊᕐᑎᓪᓗᓂ ᐊᒥᓱᓂ ᐱᕐᑯᑎᓂᒃ. ᐊᒻᓛᑦ, ᓂᐅᕕᕐᓂᐊᓕᕈᑎ ᓄᓇᓯᐅᑎᓂᒃ ᐊᒻᒪ ᐅᕙᓘᓐᓂ ᐊᓯᖏᓐᓂ ᐱᕐᑯᑎᓂ ᒪᑯᑎᑐᓇᖅ ᑕᕐᓕᐅᕈᑎᓂᒃ ᐊᒻᒪ ᓱᑲᑦᑐᒃᑰᕈᑎᒃ, ᐊᓯᖏᓐᓂᓪᓗ, ᓄᓇᕗᑦ ᒐᕙᒪᖓ ᐊᑐᖅᑕᐃᓕᕐᑯᔭᐅᔪᑦ ᑭᒃᑯᓐᓂ ᓴᓇᔭᐅᓯᒪᔪᓂ ᓇᓗᓇᐃᕐᓯᓂᕐᒥ. ᑐᒃᓯᕋᐅᑦ ᐊᑭᑦᑐᕋᐅᑎᒍᑎᓂ ᐊᒻᒪ ᑐᒃᓯᕋᐅᑎᓕᐊᖑᔪᐃᑦ ᓇᓗᓇᐃᖅᓯᓯᒪᔭᕆᐊᖃᖅᐳᑦ ᓄᓇᕗᑦ ᒐᕙᒪᒃᑯ ᐊᑭᑦᑐᕋᐅᑎᓂ ᐱᓇᔭᕐᓂᖏᓐᓂ ᐊᔾᔨᐸᓗᖏᓐᓂ ᐅᕙᓘᓐᓂ ᓇᓕᒧᓪᓗᐊᖏᓐᓂ ᐱᖁᑎᓂ ᒪᓕᒃᓯᒪᑐᐊᕐᑎᒃ ᐱᐅᓂᖓᒍ ᐊᔪᖏᑦᑕᕆᐊᖃᖅᐅᔪᑦ ᒪᓕᒃᐸᑦ ᑐᒃᓯᕋᐅᑎᓕᐊᖑᓯᒪᔪᒥ.

ᐊᒻᒪᑦᑕᐅᖅ, ᐃᓛᓐᓂᒃᑯ ᐱᔾᑦᑎᕋᐅᑎᑦᑎᖏᒃᑲᓗᐊᕈᑎ ᐊᑭᑦᑐᕋᐅᑎᒍᑎᑎᒍᑦ ᐅᕙᓘᓐᓂ ᑐᒃᓯᕋᐅᑎᑎᒍ, ᑐᖓᓴᐅᑎᑎᒍᑦ ᒪᓂᓴᐅᑎᑎᒍᓪᓗᓐᓂᑦ. ᑕᐃᒪᐃᑦᑕᕋᖓᑦ, ᐅᑕᕿᑎᑕᐅᓂᖅ ᐊᑭᑦᑐᖃᐅᑎᒍᑎᓂ ᑐᒃᓯᕋᐅᑎᓂᒃᑰᓂ ᖁᐊᕐᓵᓇᕈᑎᐅᒐᔭᕐᐊᑦ ᑭᓇᑐᐃᓐᓇᒧ ᐅᕙᓘᓐᓂ ᐱᖁᑎᑖᖅᑎᑕᐅᓯᒃᑐᓄᑦ ᐱᔾᑦᑎᕋᖅᑕᐅᔭᕆᐊᓕᖕᓂᓄᑦ. ᑕᒪᒃᑯᐊ ᑐᐊᕕᕐᓇᑑᖓᒪᑕ ᒐᕙᒪᒃᑯ ᐱᓕᕆᒃᑎᑎᖏᒃᑯᑎᒃ, ᖃᓄᑐᐃᑐᖃᕈᓐᓇᒪ ᖁᐊᕐᓵᓇᖅᑐᒥᑐᐃᓐᓇᕆᐊᖃᒪ ᐅᕙᓘᓐᓂ ᐋᓐᓂᖅᑐᖃᑐᐃᓐᓇᕆᐊᖃᒪ. ᓲᕐᓗ, ᐊᐅᔭᖑᕋᑦᑎᓪᓗᒍ 2008-ᒥ ᐃᑲᕕᒃ ᐃᒥᓚᐅᕐᓯᒪᖓᑦ ᐸᖕᓂᖅᑑᒥ ᓄᓇᓖᑦ ᐃᓚᖏᓐᓂ ᐱᔾᑦᑎᕋᐅᑎᓂ ᐊᑐᕈᓐᓇᐃᓕᓪᓗᑎᒃ. ᐅᖃᖏᑦᑐᑦ ᑕᒪᐃᓐᓂ ᑐᐊᕕᕐᓇᖅᑐᑦ ᐅᕙᓘᓐᓂ ᑭᒃᑯᑐᐃᓐᓇᓂ ᖁᐊᕐᓵᓇᖅᑐᐃ ᐋᓐᓂᖅᑕᐃᓕᓂᕐᒧ ᐊᒻᒪ ᖁᐊᕐᓵᕐᓇᖅᑐᓕᓇᓂᕐᒨᖓᓂᖏᓐᓂᑦ. ᐃᓛᓐ, ᐊᒥᓱᑦ ᖃᓄᐃᓐᓂᐅᔪᑦ ᒐᕙᒪᒃᑯᓐᓂ ᑭᓯᐊᓂ ᐱᓕᕆᖓᒃᑲᑦᑐᕆᐊᖃᒪᑕ ᐱᐅᓯᕝᓕᖅᑎᑦᑎᒐᓱᖅᓂᕐᒧ ᐊᒻᒪ ᖃᓄᐃᑎᑦᑎᑦᑕᐃᓕᓂᕐᒥ ᑭᒃᑯᓕᒫᓂ. 2011/12 ᐊᕐᕌᒍᒥ ᐊᕕᐊᕐᒥᐅᑦ ᐃᒪᓕᓇᓂᒃᑯ ᑐᐊᕕᕐᓇᖅᑐᓕᓇᕆᐊᖃᓕᐅᕐᓯᒪᖓᑦ ᐊᒻᒪᓗ ᐱᔾᑦᑎᕋᐅᑏ ᐊᑕᐅᓯᑐᐊᕐᒥ ᐱᑖᖅᑕᐅᕙᒃᑐᒥ ᐱᔭᐅᔭᕆᐊᖃᖅᖄᑎᒃ. 2012/13-ᒥ, ᖃᐅᓯᐃᑦᑐᕐᒥᐅᑦ ᐅᖅᓱᐊᓗᖅᒥ ᑯᕕᒍᔾᔨᓚᐅᕐᓯᒪᖓᑦ ᑖᓐᓗ ᐱᓕᕆᖓᒃᑲᑦᑐᕆᐊᖃᖅᖄᓂ.

ᖃᐅᔨᒪᔭᕆᐊᖃᖅᐳᓯ ᖃᓄᐃᓐᓂᐅᔪᑦ ᐃᓚᖏᑦ ᐊᒻᒪ ᑲᒪᒋᔭᐅᔭᒃᑐᑦ ᐱᓕᕆᕝᕕᖕᓂ ᐊᑐᖅᑕᐅᖏᓐᓇᖅᐸᖏᑦᑐ ᑕᐃᒪᓐᓇ ᐊᑐᕐᓂᖅᓴᐅᒡᒍᔪᑦ ᐱᓕᕆᑦᑎᓂᐅᔪᓂᑦ. ᑐᐊᕕᕐᓇᖅᑐᑦ ᖃᓄᐃᓐᓂᐅᔪᑦ ᖃᓄᐃᑦᑕᐃᓕᒪᓂᕐᒧᑦ ᐊᒻᒪ ᖁᐊᖅᓴᕐᓇᕋᔭᕆᐊᒃᓴᖏᓐᓂ ᐅᑦᑕᓗᓐᓂ ᑐᐊᕕᕐᓇᖅᑐᓕᕆᔨᒃᑐᑦ ᐊᑐᖅᑕᐅᔭᕆᐊᖃᕈᓂ ᐱᓕᕆᐊᖑᒃᑲᐅᑎᒋᔭᕆᐊᓕᖕᒥ ᐅᑦᑕᓗᓐᓂᐅᔪᑦ ᐊᓯᐊᒍᑦ ᐊᓯᐊᒍᑦ ᐱᖁᑎᑖᕈᓐᓇᖏᓪᓗᑎᒃ. ᑐᐊᕕᕐᓇᖅᑐᑦ ᑮᓇᐅᔭᖅᑐᔪᓂ ᐊᑐᕆᐊᖃᖅᑐᓂ ᐊᑦᑎᒋᔭᒧ ᖁᐊᖅᓴᕐᓇᕐᓂᐊᕈᓂ ᒪᐅᓇ ᖁᕕᖅᑕᕐᕕᓕᕆᓂᒃᑯᑦ, ᐊᒃᑕᖅᕕᓕᕆᓂᒃᑯ ᐊᐅᓚᑦᑎᓂᕐᒥ ᐊᒻᒪ ᐃᒥᖅᑕᒐᖅ ᐃᒪᐃᑦ ᐊᑕᐅᓯᑐᐊᕐᒥ ᐱᑖᕐᕕᐅᑦᑐᓂ ᐊᑐᕈᑕᐅᓯᒪᔪᑦ. ᐅᑭᐅᑦᑕᖅᑐᕐᒥᐅᑦ ᐊᑦᑎᖓ ᐊᒻᒪ ᓇᐃᑦᑐᑯᓘᑦᑐᖅ ᓴᓇᓐᓇᐅᔪ ᐃᓛᓐᓂᒃᑯ ᐱᓕᕆᐊᓂ ᐊᑲᐅᖏᓕᐅᕈᑎᐅᓕᔭᒻᒪᑕ ᐊᒻᒪᓗ ᐊᖏᕈᑎᑎᒍᑦ ᐱᓕᕆᑦᑎᓕᕐᓂᕐᒥ ᐊᓯᐊᒎᕈᑎᖃᓕᖅᓇᖅᓗᑎᒃ. ᐸᕐᓇᐅᑎᓕᐅᑦᑎᐊᕐᓯᒪᓂᖅ ᐊᒻᒪ ᐱᓕᕆᐊᒃᓴᓂ ᐊᐅᓚᑦᑎᓂᐅᔪᑦ ᐃᑲᔪᕈᑎᐅᑦᑐᔭᒃᑐᑦ ᐊᑐᕈᑕᐅᓯᐊᕐᒥ ᐱᑖᕐᕕᐅᑦᑐᓂ ᐊᑐᕈᓐᓇᕐᓗᑎᒃ, ᑐᐊᕕᕐᓇᖅᑐᑦ ᐱᕐᕈᓗᐊᕐᕿᓂᐅᔪᓪᓗ ᐸᕐᓇᒃᑕᐅᓯᒪᔪᓐᓇᖏᒻᒪᑕ ᐊᒻᒪᓗ ᑲᒪᒋᔭᐅᑲᐅᑎᒋᔭᕆᐊᖃᖅᐸᒃᓗᑎᒃ ᓴᕿᑦᑎᕐᖓᑕ.

ᐅᔾᔨᕐᓇᕐᓂᖅᓴᓄᑦ ᑐᓐᓂᕐᑯᑕᐅᑦᑐᑦ ᐊᑕᐅᓯᑐᐊᕐᒥ ᐱᑖᕐᕕᐅᑦᑐᓂ ᐊᖏᖃᑎᒌᖕᓂᒃᑯ ᐱᓕᕆᑦᑎᓂᐅᔪᑦ ᐅᑯᓄᖓ ᐊᑐᖅᑕᐅᓂᖅᓴᐅᔪᑦ:

- ᑐᕌᖓᓪᓗᓐᑐᑦ ᐊᖏᕐᕋᒥ ᑲᒪᒋᔭᖃᑦᑎᐊᕐᓂᕐᒧᑦ, ᐋᖕᓂᐊᖃᕐᓇᖏᑦᑐᓕᕆᔨᒃᑯ ᐃᓄᓕᕆᔨᒃᑯᓪᓗ
- ᓇᖕᒥᓂᖃᕐᓂᕐᒧᑦ ᐃᓚᖕᓂᐊᕈᑎᑦ, ᐃᓚᒋᓗᒍ ᓄᓇᕗᑦ ᓯᓚᑦᑐᖅᓴᕐᕕᒃ
- ᐱᓕᕆᑦᑎᓂᐅᔪᑦ ᐄᐊᒻᒪᓚᑯᖕᓄᑦ ᐊᔾᔨᒌᙱᑦᑐᓄᑦ ᐱᓕᕆᐊᒃᓴᓄᑦ ᐃᓚᒋᓪᓗᒋᑦ ᒥᕝᕕᖕᓂᑦ ᐊᐅᓚᑦᑎᓃᑦ
- ᓇᖕᒥᓂᖃᕐᓂᕐᒧᑦ ᖃᓇᑕᐅᔭᓕᓇᔪᑎᓄᑦ ᐊᒻᒪ ᐋᕿᒃᓯᒪᓂᕐᒧᑦ ᐱᓕᕆᑦᑎᓂᐅᔪᑦ ᖃᓇᑕᐅᔭᓕᓇᔪᑎᓄᑦ
- ᓇᖕᒥᓂᖃᕐᓂᕐᒧᑦ ᖃᓇᑕᐅᔭᓕᓇᔪᑎᓄᑦ ᐊᒻᒪ ᐋᕿᒃᓯᒪᓂᕐᒧᑦ ᐱᓕᕆᑦᑎᓂᐅᔪᑦ ᐋᖕᓂᐊᖃᕐᓇᔪᐊᑦ ᐱᖁᑎᖏᓐᓄᑦ
- ᓯᐅᑎᓇᔪᑎᓄᑦ ᐱᔨᑦᑎᕋᐅᑎᑦ, ᐋᖕᓂᐊᖃᕐᓇᖏᑦᑐᓕᕆᔨᒃᑯᑦ ᐃᓄᓕᕆᔨᒃᑯᓪᓗ
- ᑐᓴᐅᒪᔪᑎᓕᕆᓂᕐᒧᑦ ᐱᓕᕆᔪᑎᓕᕆᓂᕐᒧᑦ, ᓴᓇᔭᕆᐊᓕᓕᕆᓂᕐᒧᑦ ᐊᒻᒪ ᐱᓕᕆᐊᒃᓴᓂᑦ ᐊᐅᓚᑦᑎᓂᕐᒧᑦ ᐱᔨᑦᑎᕋᐅᑎᓄᑦ
- ᑐᐊᕕᕐᓇᖅᑐᓕᕆᓂᕐᒧᑦ ᐱᓕᕆᑦᑎᓂᐅᔪᑦ ᓱᕐᓗ ᐱᖏᖕᓇᖅᑐᓕᕆᓂᖅ ᐊᒻᒪ ᐅᖅᓯᐊᓗᖕᓂᑦ ᑯᕕᔪᕕᓂᕐᓂᑦ ᑕᒪᐅᖓᒥᐊᖅᑎᑦᑎᑦᑕᐃᓕᓂᕐᒧᑦ.

ᐊᑕᐅᓯᑐᐊᕐᒥ ᐱᑖᕐᕕᐅᕙᒃᑐᓄᑦᐱᓕᕆᑦᑎᓂᐅᔪᑦ ᐳ$25,000-ᒥ ᐸ=$100,000-ᒧ: ᖃᓄᐃᑦᑑᓂᖏᑦᑎᒍᑦ, ᐊᑭᖏᑦᑎᒍᑦ

ᐊᑖᓂ ᑎᑎᖅᑐᒐᖅ *“ᓄᓇᕗᑦ ᒐᕙᒪᒃᑯ ᑐᓂᓯᖃᑦᑕᕐᓂᖏ ᐊᑕᐅᓯᑐᐊᕐᒥ ᐱᑖᕐᕕᐅᕙᒃᑐᓄᑦ ᐱᓕᕆᑦᑎᓂᐅᔪᑦ ᐳ$25,000-ᒥ ᐸ=$100,000-ᒧ ᖃᓄᐃᑦᑑᓂᖏᑦᑎᒍᑦ ᑐᓂᔭᐅᔪᑦ ᐊᓯᖏᓐᓄᑦ ᐱᓕᕈᕐᕕᖕᒐᓄ”* ᓇᐃᓈᕐᓯᒪᔪᒃᑯ ᓴᕿᑎᑦᑎᓯᒪᕗᖅ ᑐᓂᓯᖃᑦᑕᕐᓂᕐᒥ ᐊᑕᐅᓯᑐᐊᕐᒥ ᐱᑖᕐᕕᐅᕙᒃᑐᓄ ᑐᓂᔭᐅᔪᑦ ᐊᓯᖏᓐᓄᑦ ᓇᒥᓂᓇᔭᐅᔪᓄᑦ - ᐊᑭᖏᑦᑎᒍᑦ.

ᓄᓇᕗᑦ ᒐᕙᒪᖓ
ᑐᓂᓯᖃᑦᑕᕐᓂᖅ ᐊᑕᐅᓯᑐᐊᕐᒥ ᐱᑖᕐᕕᐅᕙᒃᑐᓂ ᐱᓕᕆᑦᑎᔾᔪᑎᓂᒃ
ᐳ$25,000-ᒥ ᐸ=$100,000-ᒧ
ᖃᓄᐃᑦᑑᓂᖏᑦᑎᒍᑦ ᑐᓂᔭᐅᔪᑦ ᓇᒥᓂᓇᔭᐅᔪᓄᑦ ᐊᓯᖏᓐᓄᑦ
- ᐊᑭᖏᑦᑎᒍᑦ
2014/15

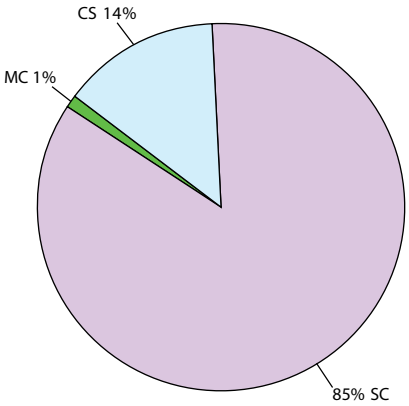

ᑐᓂᓯᖃᑦᑕᕐᓂᖅ ᐊᑕᐅᓯᑐᐊᕐᒥ ᐱᑖᕐᕕᐅᕙᒃᑐᓂ ᐱᓕᕆᑦᑎᔾᔪᑎᓂᒃ ᐊᓯᖏᓐᓄ ᓇᒥᓂᓇᔭᐅᔪᓄᑦ ᑐᓂᔭᐅᔪᑦ - ᐊᑭᖏᑦᑎᒍᑦ (ᑕᐅᔾᖏᓐᓂᑦ)

ᐊᑕᐅᓯᕐᒥ ᐱᑖᕐᕕᐅᕙᒃᑐᑦ - ᐊᓯᖏᓐᓂ ᓇᒥᓂᓇᔭᐅᔪᓂᑦ	2014/15		2013/14		2012/13	
ᖃᖓᑕᓗᒍᕐᑎᑦᑎᓂᖅ (AC)	$ -	-%	$ 68	1%	$ -	-%
ᑎᑎᕋᐅᔭᕐᓂᖅ/ᓴᓇᔭᕆᐊᓕᓕᕆᓂᖅ (AE)	-	-	-	-	-	-
ᓴᓇᓂᖅ (CON)	-	-	-	-	-	-
ᖃᐅᔨᒋᐊᕐᓂᕐᒥᑦ ᐱᔨᑦᑎᕋᐅᑎᑦ (CS)	782	14	429	7	2,943	40
ᒥᑭᑦᑐᑦ ᓴᓇᓂᐅᔪᑦ ᐅᑭᒋᓗᓐᓃᑦ ᐊᕐᕿᒃᓯᒪᓂᕐᒧᑦ ᐱᔨᑦᑎᕋᐅᑎᑦ (MC)	34	1	98	2	-	-
ᐱᔨᑦᑎᕋᐅᑎᓄᑦ ᐱᓕᕆᑦᑎᓂᐅᔪᑦ (SC)	4,779	85	5,187	90	4,408	60
ᑲᑎᑦᓗᒋᑦ	$5,595	100%	$5,782	100%	$ 7,351	100%

ᖁᓛᓂ ᑎᑎᖅᑐᒐᖅᓯᒪᔪᑦ ᐊᒻᒪ ᓯᕗᓂᐊᒍᑦ ᐅᓂᒃᑳᓂ ᑕᑯᓯᒪᕗᒍ ᐊᑕᐅᓯᕐᒥ ᐱᑖᕐᕕᐅᕙᒃᑐᑦ ᐱᓕᕆᑦᑎᓂᐅᔪᑦ ᑐᓂᔭᐅᓯᒪᔪᑦ "ᐊᓯᖏᑦ" ᓇᒥᓂᖏᓐᓄ ᒥᒃᓵᒋᐊᖅᓯᒪᕗᑦ ᐊᑭᖏᑦᑎᒍᑦ ᐊᕐᕌᒍᓂ ᑕᓪᓕᒪᓂ (5). ᑕᑯᓯᒪᕗᒍᑦ 24%-ᓂ ᒥᒃᓵᒋᐊᕐᓯᒪᔪᓂ ᐊᑭᖏᑦᑎᒍᑦ 2012/13-ᒥ 2014/15-ᒧ.

ᐱᓕᕆᑎᑦᑎᓂᐅᔪᑦ >$25,000-ᒥ <=$100,000-ᒧ: ᖃᓄᐃᑦᑑᓂᖏᑦᑎᒍᑦ, ᐊᖏᓂᖏᑦᑎᒍᑦ

ᐊᑖᓂ ᑎᑎᖅᑐᒐᖅ *“ᓄᓇᕗᑦ ᒐᕙᒪᒃᑯ ᑐᓂᓯᖃᑦᑕᕐᓂᖏ ᐊᑕᐅᓯᑐᐊᕐᒥ ᐱᑖᖅᑕᐅᕙᒃᑐᓄᑦ ᐱᓕᕆᑎᑦᑎᓂᐅᔪᑦ >$25,000-ᒥ <=$100,000-ᒧ ᖃᓄᐃᑦᑑᓂᖏᑦᑎᒍᑦ ᑐᓂᔭᐅᔪᑦ”* ᓇᐃᓈᕐᓯᒪᔪᒃᑯ ᓴᕿᑎᑦᑎᓯᒪᕗᖅ ᑐᓂᓯᖃᑦᑕᕐᓂᕐᒥ ᐊᑕᐅᓯᑐᐊᕐᒥ ᐱᑖᖅᑕᐅᕙᒃᑐᓄᑦ ᖃᓄᐃᑦᑑᓂᖏᑦᑎᒍᑦ - ᐊᖏᓂᖏᑦᑎᒍᑦ.

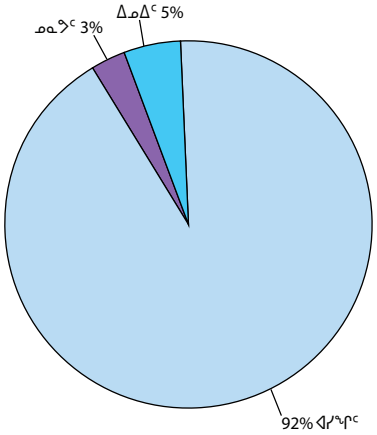

ᓄᓇᕗᑦ ᒐᕙᒪᖓ
ᑐᓂᓯᖃᑦᑕᕐᓂᖅ ᐊᑕᐅᓯᑐᐊᕐᒥ ᐱᑖᖅᑕᐅᕙᒃᑐᓂ ᐱᓕᕆᑎᑦᑎᔾᔪᑎᓂᒃ
>$25,000-ᒥ <=$100,000-ᒧ
ᖃᓄᐃᑦᑑᓂᖏᑦᑎᒍᑦ - ᐊᖏᓂᖏᑦᑎᒍᑦ
2014/15

ᑐᓂᓯᖃᑦᑕᕐᓂᐅᔪᑦ ᐊᑕᐅᓯᑐᐊᕐᒥ ᐱᑖᖅᑕᐅᕙᒃᑐᓂ ᖃᓄᐃᑦᑑᓂᖏᑦᑎᒍᑦ - ᐊᖏᓂᖏᑦᑎᒍᑦ

ᐅᑭᐅᖅ	ᑐᓂᔭᐅᔪᑦ	ᐃᓄᐃᑦ		ᓄᓇᕗᑦ		ᐊᓯᖏᑦ	
2014/15	114	6	5%	3	3%	105	92%
2013/14	116	5	4	3	3	108	93
2012/13	140	6	4	-	-	134	96

2014/15-ᒥ, ᑲᑎᓯᒪᔨᓗᑎ ᐊᖏᓂᖏᑦᑎᒍ ᐅᑯᓇᖕᒐ 455-ᓂ ᐱᓕᕆᑎᑦᑎᓂᐅᔪᑦ ᒫᓃᑦᑐᓂᒃ >$25,000-ᒥ <=$100,000-ᒧ ᑮᓇᐅᔭᑎᒍ, 114 ᐊᑕᐅᓯᑐᐊᕐᒥ ᐱᑖᖅᑕᐅᕙᒃᑐᒥ ᑐᓂᔭᐅᓂᑯᑦ (25%). ᐅᓇ ᓴᕿᑎᑦᑎᓯᒪᔪᖅ 8%-ᑐᐃᓐᓇᕐᓂ ᐱᓕᕆᑎᑦᑎᓂᐅᔪᓂ ᑐᓂᔭᐅᓂᑯᓂ 2014/15-ᒥ. ᐅᓇ ᒥᒃᓵᒋᐊᕐᓂᖃᖅᑐᖅ 1%-ᒥ 2010/11-ᒥᑦ.

2013/14-ᒥ, ᑲᑎᓯᒪᔨᓗᑎ ᐊᖏᓂᖏᑦᑎᒍ ᐅᑯᓇᖕᒐ 446-ᓂ ᐱᓕᕆᑎᑦᑎᓂᐅᔪᑦ ᒫᓃᑦᑐᓂᒃ >$25,000-ᒥ <=$100,000-ᒧ ᑮᓇᐅᔭᑎᒍ, 116 ᐊᑕᐅᓯᑐᐊᕐᒥ ᐱᑖᖅᑕᐅᕙᒃᑐᒥ ᑐᓂᔭᐅᓂᑯᑦ (26%). ᐅᓇ ᓴᕿᑎᑦᑎᓯᒪᔪᖅ 6%-ᑐᐃᓐᓇᕐᓂ ᐱᓕᕆᑎᑦᑎᓂᐅᔪᓂ ᑐᓂᔭᐅᓂᑯᓂ 2013/14-ᒥ.

2012/13-ᒥ, 478-ᖕᒍᔪᓂ ᐱᓕᕆᑎᑦᑎᓂᐅᔪᓂ ᒫᓃᑦᑐᓂ >$25,000-ᒥ <=$100,000-ᒧ ᑮᓇᐅᔭᑎᒍ, 140 ᐅᑭᑦᓱᕐᓂ 29% ᐊᑕᐅᓯᑐᐊᕐᒥ ᐱᑖᖅᑕᐅᕙᒃᑐᓄ ᑐᓂᔭᐅᓂᑰᕐᑦ. ᐅᑯᓇᖕᒐ 140-ᓂ ᐊᑕᐅᓯᑐᐊᕐᒥ ᐱᑖᖅᑕᐅᕙᒃᑐᓄ ᑐᓂᔭᐅᔪᓂ, 96% ᐅᑯᓄᖕᒐᓚᐅᕐᑦ “ᐊᓯᖏᑦ” ᓇᒥᓂᖏᓐᓄᑦ.

ᖁᓛᓂ ᓇᓗᓇᐃᒃᑯᑎ ᓴᕿᑎᑦᑎᓯᒪᕗᖅ ᒥᒃᓵᒋᐊᕐᓂᐅᔪᓂᑦ ᐅᓄᕐᓂᖏᑦᑎᒍᑦ ᐊᑕᐅᓯᑐᐊᕐᒥ ᐱᑖᖅᑕᐅᕙᒃᑐᓄ ᑐᓂᔭᐅᑲᑕᖕᓂᖏᓐᓂᑦ ᐊᓯᖏᑦ ᓇᒥᓂᖏᓐᓄᑦ. ᓯᕗᓂᖏᓐᓂ ᐅᓂᒃᑳᓕᐊᓂᑦ, ᐅᓇ 6-ᒋᔭᖕᒐ ᐊᕐᕌᒍᓂ ᑕᑯᓯᒪᔨᓗᑕ ᒥᒃᓵᒋᐊᕐᓂᐅᔪᒥ ᐊᖏᑎᒋᓂᖏᑦᑎᒍ ᐊᑕᐅᓯᑐᐊᕐᒥ ᐱᑖᖅᑕᐅᕙᒃᑐᓂ ᐅᑯᓄᖕᒐ “ᐊᓯᖏᑦ” ᓇᒥᓂᖏᓐᓄᑦ. ᐅᓇ ᓇᓗᓇᐃᕐᓯᓯᒪᑐᐃᓐᓇᕐᓇᐊᖃᖅᑐᖅ ᓂᐅᕕᕋᓱᖕᓂᐅᔪᓂ ᐱᓕᕆᕐᖅᑕᐅᕋᓱᒃᓯᒪᔪᓂ ᒥᒃᓵᒋᐊᖅᑎᑦᑎᒐᓱᖕᓂᕐᒥ ᐊᑕᐅᓯᑐᐊᕐᒥ ᐱᑖᖅᑕᐅᕙᒃᑐᓂ ᑐᓂᓯᖃᑦᑕᕐᓂᕐᒥ ᐊᑐᖅᑕᐅᕙᒃᑐᒥ ᐊᑐᓕᖅᑎᑦᑎᒐᓱᒃᓗᑎᒃ ᒐᕙᒪᒃᑯ ᐱᓕᕆᐊᒃᓴᖏᓐᓂᑦ.

ᐱᓕᕆᑦᑎᓂᐅᔪᑦ >$25,000-ᒥ <=$100,000-ᒧ, ᖃᓄᐃᑦᑑᓂᖏᑦᑎᒍᑦ, ᐊᓯᖏᑦ, ᐊᖏᓂᖏᑦᑎᒍᑦ

ᐊᑖᓂ ᑎᑎᖅᑐᒐᖅ *“ᓄᓇᕗᑦ ᒐᕙᒪᒃᑯ ᑐᓂᓯᖃᑦᑕᕐᓂᖏ ᐊᑕᐅᓯᑐᐊᕐᒥ ᐱᑖᖅᑕᐅᕙᒃᑐᓄᑦ ᐱᓕᕆᑦᑎᓂᐅᔪᑦ >$25,000-ᒥ <=$100,000-ᒧ ᖃᓄᐃᑦᑑᓂᖏᑦᑎᒍᑦ ᑐᓂᔭᐅᔪᑦ ᐊᑎᖏᑦ ᓇᖕᒥᓂᖏᓐᓄᑦ”* ᓇᐃᓈᕐᓯᒪᔪᒃᑯ ᓴᕿᑎᑦᑎᓯᒪᕗᖅ ᑐᓂᓯᖃᑦᑕᕐᓂᕐᒥ ᐊᑕᐅᓯᑐᐊᕐᒥ ᐱᑖᖅᑕᐅᕙᒃᑐᓄ ᑐᓂᔭᐅᔪᑦ ᐊᓯᖏᑦ ᓇᖕᒥᓂᖏᓐᓄᑦ.

ᓄᓇᕗᑦ ᒐᕙᒪᖓ
ᑐᓂᓯᖃᑦᑕᕐᓂᖅ ᐊᑕᐅᓯᑐᐊᕐᒥ ᐱᑖᖅᑕᐅᕙᒃᑐᓂ ᐱᓕᕆᑦᑎᔾᔪᑎᓂᒃ
>$25,000-ᒥ <=$100,000-ᒧ
ᑐᓂᔭᐅᔪᑦ ᐊᓯᖏᑦ ᓇᖕᒥᓂᖏᓐᓄᑦ - ᐊᖏᓂᖏᑦᑎᒍᑦ
2014/15

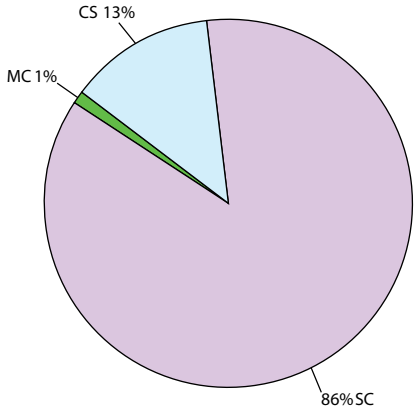

ᑐᓂᓯᖃᑦᑕᕐᓂᖅ ᐊᑕᐅᓯᑐᐊᕐᒥ ᐱᑖᖅᑕᐅᕙᒃᑐᓂ ᐱᓕᕆᑦᑎᔾᔪᑎᓂ ᑐᓂᔭᐅᔪᑦ ᐊᓯᖏᑦ ᓇᖕᒥᓂᖏᓐᓄᑦ - ᐊᖏᓂᖏᑦᑎᒍᑦ

ᐱᑖᖅᑕᐅᔪᑦ - ᐊᓯᖏᑦ ᓇᖕᒥᓂᖏᑦ	2014/15		2013/14		2012/13	
ᖃᖓᒐᓱᑰᖅᑎᑦᑎᓂᖅ (AC)	-	-%	2	2%	-	-%
ᑎᑎᕋᐅᔭᕐᓂᖅ/ᓴᓇᔭᕆᐊᓕᓕᕆᓂᖅ (AE)	-	-	-	-	-	-
ᓴᓇᓂᖅ (CON)	-	-	-	-	-	-
ᖃᐅᔨᒋᐊᕐᓂᕐᒥᑦ ᐱᔨᑦᑎᕋᐅᑎᑦ (CS)	14	13	8	7	55	4
ᒥᑭᑦᑐᑦ ᓴᓇᓂᐅᔪᑦ ᐅᑯᓐᓇᖕᓂᑦ ᐊᕿᒃᓯᒪᓂᕐᒧᑦ ᐱᔨᑦᑎᕋᐅᑎᑦ (MC)	1	1	1	1	-	-
ᐱᔨᑦᑎᕋᐅᑎᓄᑦ ᐱᓕᕆᑦᑎᓂᐅᔪᑦ (SC)	90	86	97	90	79	59
ᑲᑎᕝᕙᒋᑦ	105	100%	108	100%	134	63%

ᐊᖏᓂᖏᑦᑎᒍᑦ ᐊᒻᒪ ᐳᓴᕿᑎᖏᑦᑎᒍᑦ ᐊᑕᐅᓯᕐᒥ ᐱᑖᖅᑕᐅᕙᒃᑐᓂᑦ ᐱᓕᕆᑦᑎᓂᐅᔪᑦ ᐅᑯᓄᖓ ᐊᓯᖏᑦᓐᓄ ᐱᓕᕆᑦᑎᓂᐅᔪᖅ ᖃᓄᐃᑦᑑᓂᖓᒍᑦ ᓴᕿᔭᖅᑎᑕᐅᕗᑦ ᖁᓛᓂ ᓇᓗᓇᐃᒃᑯᑎᑎᒍᑦ.

2014/15-ᒥ, 99% ᐊᑕᐅᓯᕐᒥ ᐱᑖᖅᑕᐅᕙᒃᑐᓂᑦ ᐱᓕᕆᑦᑎᓂᐅᔪᑦ ᒪᑯᓄᖓᐅᓚᐅᖅᐳᑦ ᐱᔨᑦᑎᕋᐅᑎᓂ ᐱᓕᕆᑦᑎᓂᐅᔪᓄᑦ ᐊᒻᒪ ᖃᐅᔨᒋᐊᕋᓱᖕᓂᕐᒧᑦ ᐱᔨᑦᑎᕋᐅᑎᓄᑦ.

2013/14-ᒥ, 97%-ᖏᑦ ᐊᑕᐅᓯᕐᒥ ᐱᑖᖅᑕᐅᕙᒃᑐᑦ ᐱᓕᕆᑦᑎᑕᐅᓂᖏᑦ ᐅᑯᓄᖓ ᐊᓯᖏᑦ ᓇᖕᒥᓂᖏᓐ ᐱᔨᑦᑎᕋᐅᑎᓄᑦ ᐱᓕᕆᑦᑎᓂᐅᓚᐅᕐᐳᑦ ᐊᒻᒪ ᖃᐅᔨᒋᐊᕐᓂᕐᒥ ᐱᔨᑦᑎᕋᐅᑎᓄᑦ.

2012/13-ᒥ, 100% ᐊᖏᓂᖏᑦᑎᒍᑦ ᐊᑕᐅᓯᑐᐊᕐᒥ ᐱᑖᖅᑕᐅᕙᒃᑐᓄ ᑐᓂᔭᐅᔪᑦ ᐅᑯᓄᖓ ᐊᓯᖏᑦ (ᓇᓗᓇᐃᖅᑕᐅᓯᒪᖏᑦᑐᑦ) ᐅᑯᓄᖓᐅᓚᐅᕐᐳᑦ ᒪᕿᐃᓄᑦ ᐱᓕᕆᑦᑎᓂᐅᕙᒃᑐᓄᑦ: ᖃᐅᔨᒋᐊᕐᓂᕐᒥ ᐱᔨᑦᑎᕋᐅᑎᓄ ᐊᒻᒪ ᐱᔨᑦᑎᕋᐅᑎᓄᑦ ᐱᓕᕆᑦᑎᓂᐅᔪᓄᑦ.

ᐊᕐᕌᒍᓂ 8-ᖓᔪᔪᓂ ᖃᓄᐃᓕᐅᕐᓂᐅᔪᓂ ᓴᕿᑎᑦᑎᓯᒪᕗᖅ ᐊᖏᓂᕐᓴᐃᑦ ᐊᑕᐅᓯᑐᐊᕐᒥ ᐱᑖᖅᑕᐅᕙᒃᑐᓂ ᐱᓕᕆᑦᑎᓂᐅᔪᑦ ᑐᓂᔭᐅᔪᑦ “ᐊᓯᖏᑦ” ᓇᖕᒥᓂᖏᓐ ᐅᑯᓄᖓᐅᓯᒪᕗᑦ ᖃᐅᔨᒋᐊᕐᓂᕐᒥᑦ ᐱᔨᑦᑎᕋᐅᑎᓄᑦ ᐊᒻᒪ ᐱᔨᑦᑎᕋᐅᑎᓄᑦ ᐱᓕᕆᑦᑎᓂᐅᔪᓄᑦ.

ᐱᓕᕆᑎᑦᑎᓂᐅᔪᑦ >$100,000-ᒥ, ᐱᓕᕆᑎᑦᑎᐟᔪᑎᓕᕆᓂᒃᑯᑦ, ᐊᑭᖏᑦᑎᒍᑦ

ᐊᑖᓂ ᑎᑎᖅᑐᒐᖅ *“ᓄᓇᕗᑦ ᒐᕙᒪᒃᑯ ᑐᓂᓯᖃᑦᑕᕐᓂᖏ ᐱᓕᕆᑎᑦᑎᓂᐅᔪᓂᑦ >$100,000 ᐱᓕᕆᑎᑦᑎᐟᔪᑎᓕᕆᓂᕐᑯ”* ᓇᐃᓈᕐᓯᒪᔪᒃᑯ ᓴᕿᑎᑦᑎᓯᒪᕗᖅ ᑐᓂᓯᖃᑦᑕᕐᓂᕐᒥ ᐱᓕᕆᑎᑦᑎᐟᔪᑎᓕᕆᓂᒃᑯ - ᐊᑭᖏᑦᑎᒍᑦ. ᑕᒪᓃᑦᑐᓄ, ᐱᕐᑯᑎᓄ ᐱᓕᕆᑎᑦᑎᐟᔪᑏ ᐊᒻᒪ ᐱᓕᕆᑎᑦᑎᐟᔪᑏ ᐅᖓᕙᕆᐊᖅᑕᐅᓯᒪᔪᑦ ᓯᕗᓂᐊᓂ ᐃᓚᐅᑎᑕᐅᖏᑦᑐᑦ.

ᓄᓇᕗᑦ ᒐᕙᒪᖔ
ᑐᓂᓯᖃᑦᑕᕐᓂᖅ ᐱᓕᕆᑎᑦᑎᓂᐅᔪᓂᑦ >$100,000-ᒧ ᐱᓕᕆᑎᑦᑎᐟᔪᑎᓕᕆᓂᒃᑯᑦ
- ᐊᖏᓂᖏᑦᑎᒍᑦ
2014/15

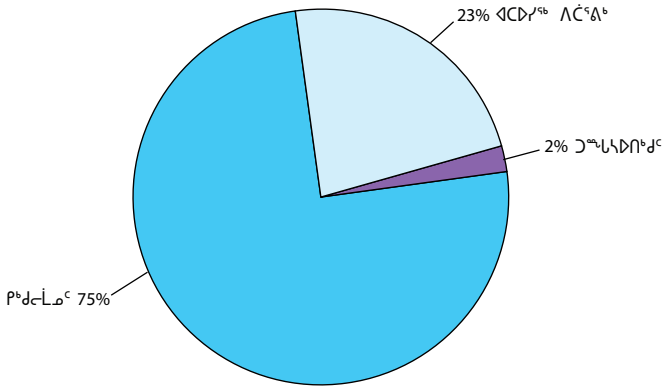

ᑐᓂᓯᖃᑦᑕᕐᓂᖅ ᐱᓕᕆᑎᑦᑎᐟᔪᑎᓂ >$100,000 ᐱᓕᕆᑎᑦᑎᐟᔪᑎᑎᒍᑦ - ᐊᑭᖏᑦᑎᒍᑦ (ᑕᐅᔭᖏᓐᓂᑦ)

ᐅᑭᐅᖅ	ᑐᓂᔭᐅᔪᑦ	ᑭᒃᑯᓕᒫᓄᑦ		ᑐᙵᕕᐅᑎᒃᑯᑦ		ᐊᑕᐅᓯᖅ ᐱᑖᕐᕕᒃ	
2014/15	$155,042	$116,529	75%	$2,749	2%	$35,764	23%
2013/14	272,249	246,818	91	2,479	1	22,952	8
2012/13	266,682	233,658	88	4,858	2	28,166	11

ᐅᓇ ᓴᕿᔭᖅᑎᑦᑎᓯᒪᔪᖅ ᖃᓄᖅ ᐱᓕᕆᑎᑦᑎᓕᖃᑦᑕᕐᒪᖔᒃ, ᐃᓚᐅᖏᓗᑎᒃ ᐱᕐᑯᑎᑖᕈᑏ ᐊᒻᒪ ᐱᓕᕆᑎᑦᑎᐟᔪᑏ ᐅᖓᕙᕆᐊᖅᑕᐅᓯᒪᔪᑦ ᓯᕗᓂᐊᓂ ᐊᕐᕌᒍᓂ, ᐱᓕᕆᑎᑦᑎᐟᔪᑎᓕᕆᓂᒃᑯᑦ ᒪᑯᓂᖓ ᐊᖏᓂᕐᓴᓂᒃ $100,000 ᐊᑭᖏᑦᓃᑦᑐᓂᑦ.

2014/15-ᒥ, ᑲᑎᓯᒪᔪᓂ ᐊᑭᖏᑦᑎᒍᑦ ᐅᑯᖓ $155,042,000, ᑭᒃᑯᓕᒫᓂ ᑐᙵᕕᐅᑎᒃᑯᓪᓗᓐᓃᑦ ᑐᒃᓯᕋᐅᑎᓂ ᐊᑭᑦᑐᕋᐅᑎᒍᑎᓂ ᑲᑎᖕᓗᑎᒃ $119,278,000 ᐅᑭᖕᓗᓐᓃ 77%; ᐊᒻᒪ ᐊᑕᐅᓯᑐᐊᕐᒥ ᐱᑖᕐᕕᐅᑭᒃᑐᓄᑦ ᑲᑎᓯᒪᓪᓗᑎᒃ $35,764,000 ᐅᑭᖕᓗᓐᓃ 23%.

2013/14-ᒥ, ᑲᑎᓯᒪᔪᓂ ᐊᑭᖏᑦᑎᒍᑦ ᐅᑯᖓ $272,249,000, ᑭᒃᑯᓕᒫᓂ ᑐᙵᕕᐅᑎᒃᑯᓪᓗᓐᓃᑦ ᑐᒃᓯᕋᐅᑎᓂ ᐊᑭᑦᑐᕋᐅᑎᒍᑎᓂ ᑲᑎᖕᓗᑎᒃ $249,297,000 ᐅᑭᖕᓗᓐᓃ 92%; ᐊᒻᒪ ᐊᑕᐅᓯᑐᐊᕐᒥ ᐱᑖᕐᕕᐅᑭᒃᑐᓄᑦ ᑲᑎᓯᒪᓪᓗᑎᒃ $22,952,000 ᐅᑭᖕᓗᓐᓃ 8%.

2012/13-ᒥ, ᑲᑎᓯᒪᔪᓂ ᐊᑭᖏᑦᑎᒍᑦ ᐅᑯᖓ $266,682,000, ᑭᒃᑯᓕᒫᓂ ᑐᙵᕕᐅᑎᒃᑯᓪᓗᓐᓃᑦ ᑐᒃᓯᕋᐅᑎᓂ ᐊᑭᑦᑐᕋᐅᑎᒍᑎᓂ ᑲᑎᖕᓗᑎᒃ ᐃᒪᓐᓇᐅᓚᐅᕐᐳᑦ $238,516,000 ᐅᑭᖕᓗᓐᓃ 89%; ᐊᒻᒪ ᐊᑕᐅᓯᑐᐊᕐᒥ ᐱᑖᕐᕕᐅᑭᒃᑐᓄᑦ ᑲᑎᓯᒪᓪᓗᑎᒃ $28,166,000 ᐅᑭᖕᓗᓐᓃ 11%.

ᐊᕐᕌᒍᓂ ᐱᖓᓯᓂ ᐅᓂᒃᑳᓕᐊᓇᔭᐅᓯᒪᔪᓂ ᐅᑭᓂ ᐅᓂᒃᑳᒥ ᐊᒻᒪ ᖁᓛᓂ ᓇᓗᓇᐃᒃᑯᑎᒥ ᑕᑯᕗᒍᑦ ᐊᑕᐅᓯᑐᕐᒥ ᐱᑖᕐᕕᐅᑭᒃᑐᑦ ᑕᒫᓂ ᐊᑭᖅᑐᑦ ᐊᖏᓕᒋᐊᖅᐹᓕᖅᓯᒪᓂᖓᓂ 56%-ᒥ ᑮᓇᐅᔭᓪᓕᓇᒃᑎᒍᑎ ᐅᑭᐅᕐᒧᑦ 2014/15-ᒧᑦ.

ᐱᓕᕆᑦᑎᓂᐅᔪᑦ >$100,000-ᒥ, ᐱᓕᕆᑦᑎᔾᔪᑎᓕᕆᓂᒃᑯᑦ, ᐊᖏᓂᖏᑦᑎᒍᑦ

ᐊᑖᓂ ᑎᑎᖅᑐᒐᖅ *"ᓄᓇᕗᑦ ᒐᕙᒪᒃᑯ ᑐᓂᓯᖃᑦᑕᕐᓂᖏ ᐱᓕᕆᑦᑎᓂᐅᔪᓂᑦ >$100,000 ᐱᓕᕆᑦᑎᔾᔪᑎᓕᕆᓂᕐᑯ"* ᓇᐃᓈᕐᓯᒪᔪᒃᑯ ᓴᕿᑎᑦᑎᓯᒪᕗᖅ ᑐᓂᓯᖃᑦᑕᕐᓂᕐᒥ ᐱᓕᕆᑦᑎᔾᔪᑎᓕᕆᓂᒃᑯ - ᐊᖏᓂᖏᑦᑎᒍᑦ. ᐱᕐᑯᑎᓄ ᐱᓕᕆᑦᑎᔾᔪᑏᑦ ᐊᒻᒪ ᐱᓕᕆᑦᑎᔾᔪᑏᑦ ᐅᖓᓕᕆᐊᖅᑕᐅᓯᒪᔪᑦ ᓯᕗᓂᐊᓂ ᐃᓚᐅᑎᑕᐅᖏᑦᑐᑦ ᐅᓕᓂ ᖃᐅᔨᓴᕈᑎᒥ.

ᓄᓇᕗᑦ ᒐᕙᒪᖓ
ᑐᓂᓯᖃᑦᑕᕐᓂᖅ ᐱᓕᕆᑦᑎᓂᐅᔪᓂᑦ >$100,000-ᒧ ᐱᓕᕆᑦᑎᔾᔪᑎᓕᕆᓂᒃᑯᑦ
- ᐊᖏᓂᖏᑦᑎᒍᑦ
2014/15

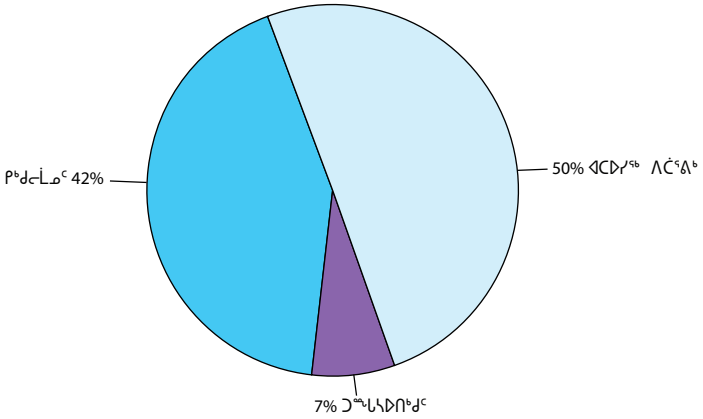

ᑐᓂᓯᖃᑦᑕᕐᓂᖅ ᐱᓕᕆᑦᑎᔾᔪᑎᓂ >$100,000 ᐱᓕᕆᑦᑎᔾᔪᑎᑎᒍᑦ - ᐊᑭᖏᑦᑎᒍᑦ

ᐅᑭᐅᖅ	ᑐᓂᔭᐅᔪᑦ	ᑭᒃᑯᓕᒫᓄᑦ		ᑐᙵᕕᐅᑎᒃᑯᑦ		ᐊᑕᐅᓯᖅ ᐱᑖᕐᕕᒃ	
2014/15	202	85	42%	15	7%	102	50%
2013/14	201	108	54	12	6	81	40
2012/13	184	68	37	18	10	98	53

2013/14-ᒥ, 201-ᓂ ᐱᓕᕆᑦᑎᓂᐅᔪᓂ ᑐᓂᔭᐅᔪᓂ ᒫᓃᑦᑐᓂ >$100,000 ᐊᑭᖏᑦᑎᒍᑦ, 120 ᐅᑯᑖᕐᓃ 60% ᒪᑯᓐᖓ ᑭᒃᑯᓕᒫᓄ ᐊᒻᒪ ᑐᙵᕕᐅᑎᒃᑯ ᐱᒡᒍᕕᐅᑎᓂᒃᑯ ᑐᓂᓯᓂᕐᒧ ᐱᓕᕆᓂᒃᑯ ᐊᒻᒪ 81 ᐅᑯᑖᕐᓃ 40% ᐊᑕᐅᓯᑐᐊᕐᒥ ᐱᑖᕐᕕᐅᑯᒃᑐᓄᑦ ᐱᓕᕆᑦᑎᓂᕐᓄᑦ.

2012/13-ᒥ, 184-ᓂ ᐱᓕᕆᑦᑎᓂᐅᔪᓂ ᑐᓂᔭᐅᔪᓂ ᒫᓃᑦᑐᓂ >$100,000 ᐊᑭᖏᑦᑎᒍᑦ, 86 ᐅᑯᑖᕐᓃ 47% ᒪᑯᓐᖓ ᐱᒡᒍᕕᐅᑎᓂᒃᑯ ᐊᒻᒪ 98 ᐅᑯᑖᕐᓃ 53% ᐊᑕᐅᓯᑐᐊᕐᒥ ᐱᑖᕐᕕᐅᑯᒃᑐᓄᑦ ᐱᓕᕆᑦᑎᓂᕐᓄᑦ.

2014/15-ᒥ, 202-ᓂ ᐱᓕᕆᑦᑎᓂᐅᔪᓂ ᑐᓂᔭᐅᔪᓂ ᒫᓃᑦᑐᓂ >$100,000 ᐊᑭᖏᑦᑎᒍᑦ, 100 ᐅᑯᑖᕐᓃ 49% ᒪᑯᓐᖓ ᐱᒡᒍᕕᐅᑎᓂᒃᑯ ᐊᒻᒪ 102 ᐅᑯᑖᕐᓃ 51% ᐊᑕᐅᓯᑐᐊᕐᒥ ᐱᑖᕐᕕᐅᑯᒃᑐᓄᑦ ᐱᓕᕆᑦᑎᓂᕐᓄᑦ.

ᐸᖏᓂᖏᑦᑎᒍᑦ ᐊᑕᐅᓯᑐᐊᕐᒥ ᐱᑖᕐᕕᐅᔪᓐᓇᖅᑐᓄᑦ ᐱᓕᕆᑦᑎᓂᐅᔪᑦ ᒥᒃᓵᒋᐊᒃᑕᒃᓯᒪᔪᑦ 2009/10-ᒥ 2013/14-ᒧ. ᑭᓯᐊᓂᓕ ᑕᑯᓯᒪᔪᑦ 2014/15-ᒥ 26%-ᒥ ᐊᖏᒡᓕᒋᐊᕐᓂᐅᔪᒥᑦ ᐊᖏᓂᖏᑦᑎᒍᑦ ᐊᑕᐅᓯᑐᐊᕐᒥ ᐱᑖᕐᕕᔪᓐᓇᖅᑐᑦ ᐱᓕᕆᑦᑎᓂᖏᓐᓂᑦ ᑕᒪᐅᓇ.

ᐊᑕᐅᓯᑐᐊᒥ ᐱᑖᕐᕕᐅᕙᒃᑐᓂᑦ ᐱᓕᕆᑎᑦᑎᓂᐅᔪᑦ >$100,000-ᒥ, ᐱᓕᕆᑎᑦᑎᔾᔪᑎᓕᕆᓂᒃᑯᑦ, ᐊᑭᖏᑦᑎᒍᑦ

ᐊᑖᓂ ᑎᑎᖅᑐᒐᖅ *“ᓄᓇᕗᑦ ᒐᕙᒪᒃᑯ ᑐᓂᓯᖃᑦᑕᕐᓂᖏ ᐱᓕᕆᑎᑦᑎᓂᐅᔪᓂᑦ >$100,000 ᖃᓄᐃᑦᑑᓂᖏᑦᑎᒍᑦ”* ᓇᐃᓈᕐᓯᒪᔪᒃᑯ ᓴᕿᑎᑦᑎᓯᒪᕗᖅ ᑐᓂᓯᖃᑦᑕᕐᓂᕐᒥ ᐊᑕᐅᓯᑐᐊᕐᒥ ᐱᑖᕐᕕᐅᕙᒃᑐᓂᑦ ᐱᓕᕆᑎᑦᑎᓂᕐᒥ ᖃᓄᐃᑦᑑᓂᖏᑦᑎᒍᑦ-ᐊᖏᓂᖏᑦᑎᒍᑦ. ᓂᐅᕕᕈᓐᓇᐅᑎᑦ ᐊᒻᒪ ᐱᓕᕆᑎᑦᑎᓂᐅᔪᑦ ᑭᖑᓪᓚᕆᐊᕐᓯᒪᔪᑦ ᐊᕐᕌᒍᓂ ᓯᕗᓂᐊᓂ ᐃᓚᐅᖏᑦᑐᑦ.

ᓄᓇᕗᑦ ᒐᕙᒪᖔ
ᑐᓂᓯᖃᑦᑕᕐᓂᖅ ᐱᓕᕆᑎᑦᑎᓂᐅᔪᓂᑦ >$100,000-ᒧ ᖃᓄᐃᑦᑑᓂᖏᑦᑎᒍᑦ
- ᐊᑭᖏᑦᑎᒍᑦ
2014/15

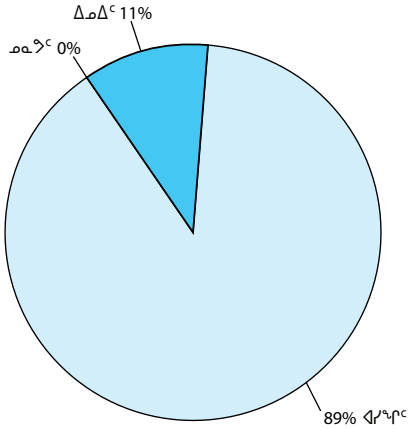

ᑐᓂᓯᖃᑦᑕᕐᓂᖅ ᐊᑕᐅᓯᑐᐊᕐᒥ ᐱᑖᕐᕕᐅᕙᒃᑐᓂᑦ ᐱᓕᕆᑎᑦᑎᓂᒃᑯ ᖃᓄᐃᑦᑑᓂᖏᑦᑎᒍᑦ - ᐊᑭᖏᑦᑎᒍᑦ (ᑕᐅᔾᖏᓐᓂᑦ)

ᐅᑭᐅᖅ	ᑐᓂᔭᐅᔪᑦ	ᐃᓄᐃᑦ		ᓄᓇᕗᑦ		ᐊᓯᖏᑦ	
2014/15	$35,764	$3,889	11%	$150	-%	$31,725	89%
2013/14	22,952	2,146	9	175	1	20,631	90
2012/13	28,166	651	2	450	2	27,065	96

ᑎᑎᖅᑐᒐᖅ ᐊᒻᒪ ᓇᓗᓇᐃᒃᑯᑎ ᖁᓛᓂ ᓴᕿᑎᑦᑎᓯᒪᕗᖅ ᐊᑕᐅᓯᑐᐊᕐᒥ ᐱᑖᕐᕕᐅᕙᒃᑐᓂᑦ ᐱᓕᕆᑎᑦᑎᓂᕐᓂ ᐊᑭᖃᖅᑐᓂ $100,000 ᐅᖓᑖᓂ ᑐᓂᔭᐅᓯᒪᓂᖅᓴᐅᔪᑦ ᐊᓯᖏᑦ ᓇᖏᓂᖏᓐᓂᑦ (ᐃᓄᐃᑦ ᐊᒻᒪ ᓄᓇᕗᑦ ᓇᖏᓂᕆᖏᑦᑕᖏ). ᑕᒪᓐᓇ ᑕᐃᒪᐃᖏᓐᓇᖅ ᐊᕐᕌᒍ 7-ᓂ ᐅᓂᒃᑳᓂᑦ.

ᖃᐅᔨᒪᑦᑎ ᓄᓇᕗᑦ ᓇᖏᓂᖏ ᓇᓗᓇᐃᕐᑕᐅᓯᒪᖏᔪᑦ ᐃᓄᐃᑦ ᓇᖏᓂᖏᑦᑎᑐᑦ, ᑕᐃᒪᓕ ᐃᓚᐅᑎᑕᐅᔪᑦ ᐃᓄᐃᑦ ᓇᖏᓂᖏᑦᑎᑐᑦ.

ᐱᓕᕆᑦᑎᓂᐅᔪᑦ >$100,000-ᒥ ᐊᑕᐅᓯᑐᐊᕐᒥ ᐱᑖᕐᕕᐅᕙᒃᑐᓂᑦ - ᖃᓄᐃᑦᑑᓂᖏᑦᑎᒍᑦ, ᐊᑭᖏᑦᑎᒍᑦ

ᐊᑖᓂ ᑎᑎᖅᑐᒐᖅ *“ᓄᓇᕗᑦ ᒐᕙᒪᒃᑯ ᑐᓂᓯᖃᑦᑕᕐᓂᖏ ᐊᑕᐅᓯᑐᐊᕐᒥ ᐱᑖᕐᕕᐅᕙᒃᑐᓂ ᐱᓕᕆᑦᑎᓂᐅᔪᓄᑦ >$100,000 ᖃᓄᐃᑦᑑᓂᖏᑦᑎᒍ ᑐᓂᔭᐅᔪᑦ ᐊᓯᖏᑦ ᓇᒥᓂᖏᓐᓄ”* ᓇᐃᓈᕐᓯᒪᔪᒃᑯ ᓴᕿᑎᑦᑎᓯᒪᕗᖅ ᑐᓂᓯᖃᑦᑕᕐᓂᕐᒥ ᐊᑕᐅᓯᑐᐊᕐᒥ ᐱᑖᕐᕕᐅᕙᒃᑐᓂᑦ ᐱᓕᕆᑦᑎᓂᕐᒥ ᖃᓄᐃᑦᑑᓂᖏᑦᑎᒍᑦ- ᐊᑭᖏᑦᑎᒍᑦ.

ᓄᓇᕗᑦ ᒐᕙᒪᖓ
ᑐᓂᓯᖃᑦᑕᕐᓂᖅ ᐱᓕᕆᑦᑎᓂᐅᔪᓂᑦ >$100,000-ᒧ ᖃᓄᐃᑦᑑᓂᖏᑦᑎᒍᑦ
ᑐᓂᔭᐅᔪᑦ ᐊᓯᖏᑦ ᓇᒥᓂᖏᓐᓄ - ᐊᑭᖏᑦᑎᒍᑦ
2014/15

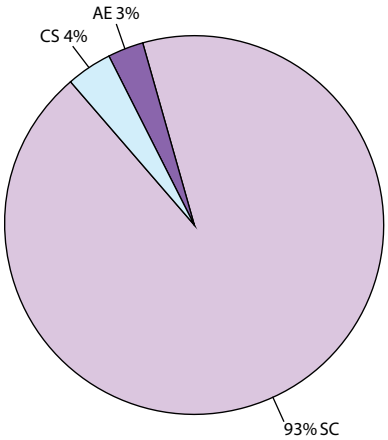

ᑐᓂᓯᖃᑦᑕᕐᓂᖅ ᐊᑕᐅᓯᑐᐊᕐᒥ ᐱᑖᕐᕕᐅᕙᒃᑐᓂ ᐱᓕᕆᑦᑎᓂᕐᒧ >$100,000 ᑐᓂᔭᐅᔪᑦ ᐊᓯᖏᑦ ᓇᒥᓂᖏᓐᓄᑦ - ᐊᑭᖏᑦᑎᒍᑦ (ᑕᐅᔾᖏᓐᓂᑦ)

ᐊᑕᐅᓯᑐᐊᕐᒥ ᐱᑖᕐᕕᐅᕙᒃᑐᑦ - ᐊᓯᖏ	2014/15		2013/14		2012/13	
ᖃᖓᑕᓗᒍᕐᑎᑦᑎᓂᖅ (AC)	$ -	-%	$ 258	1%	$ -	-%
ᑎᑎᕋᐅᔭᕐᓂᖅ/ᓴᓇᔭᕆᐊᓕᓕᕆᓂᖅ (AE)	902	3	218	1	142	1
ᓴᓇᓂᖅ (CON)	-	-	-	-	690	3
ᖃᐅᔨᒋᐊᕐᓂᕐᒥᑦ ᐱᔨᑦᑎᕋᐅᑎᑦ (CS)	1,200	4	1,275	6	5,238	19
ᒥᑭᑦᑐᑦ ᓴᓇᓂᐅᔪᑦ ᐅᑯᑭᓐᓂᑦ ᐊᕿᒃᓯᒪᓂᕐᒧᑦ ᐱᔨᑦᑎᕋᐅᑎᑦ (MC)	-	-	465	2	-	-
ᐱᔨᑦᑎᕋᐅᑎᓄᑦ ᐱᓕᕆᑦᑎᓂᐅᔪᑦ (SC)	29,623	93	18,414	89	20,996	78
ᑲᑎᖕᓗᒋᑦ	$31,725	100%	$20,630	100%	$27,066	101%

2014/15-ᒥ, ᐅᑯᖓ $35,764,000-ᓂ ᑐᓂᔭᐅᓯᒪᔪᓂ ᐊᑕᐅᓯᑐᐊᕐᒥ ᐱᑖᕐᕕᐅᕙᒃᑐᓂ ᐱᓕᕆᑦᑎᓂᐅᔪᓂᑦ, $31,725,000 ᑐᓂᔭᐅᓚᐅᕐᑐᑦ ᐊᓯᖏᑦ ᓇᒥᓂᖏᓐᓄᑦ. ᐅᑯᓇᖓ ᑐᓂᔭᐅᔪᓂ ᐊᓯᖏᑦ ᓇᒥᓂᖏᓐᓄᑦ, 93% ᐱᔨᑦᑎᕋᐅᑎᓄ ᐱᓕᕆᑦᑎᓂᕐᒨᖓᓯᒪᔪᑦ. ᐅᓇ ᖁᑦᑎᒃᑐᒥᑦᑐᖅ ᐳᓴᕿᑎᑦᑎᒍᑦ ᑕᐃᒪᐃᖏᓐᓇᕐᐳᑦ ᐊᕐᕌᒍ ᐱᖓᓱᓂ ᓇᓗᓇᐃᖅᑕᐅᓯᒪᔪᓂ ᖁᓛᓂ ᑎᑎᖅᑐᖓᕐᒥ.

ᐱᓕᕆᑦᑎᓂᐅᔪᑦ >$100,000-ᒥ ᖃᓄᐃᑦᑑᓂᖏᑦᑎᒍᑦ, ᐊᖏᓂᖏᑦᑎᒍᑦ

ᐊᑖᓂ ᑎᑎᖅᑐᒐᖅ *“ᓄᓇᕗᑦ ᒐᕙᒪᒃᑯ ᑐᓂᓯᖃᑦᑕᕐᓂᖏ ᐊᑕᐅᓯᑐᐊᕐᒥ ᐱᑖᕐᕕᐅᕙᒃᑐᓂ ᐱᓕᕆᑦᑎᓂᐅᔪᓄᑦ >$100,000 ᖃᓄᐃᑦᑑᓂᖏᑦᑎᒍ”* ᓇᐃᓈᕐᓯᒪᔪᒃᑯ ᓴᕿᑎᑦᑎᓯᒪᕗᖅ ᑐᓂᓯᖃᑦᑕᕐᓂᕐᒥ ᐊᑕᐅᓯᑐᐊᕐᒥ ᐱᑖᕐᕕᐅᕙᒃᑐᓂᑦ ᐱᓕᕆᑦᑎᓂᕐᒥ ᖃᓄᐃᑦᑑᓂᖏᑦᑎᒍᑦ- ᐊᖏᓂᖏᑦᑎᒍᑦ ᐃᓚᐅᖏᓗᑎᒃ ᐱᕐᑯᑎᑖᕈᑏᑦ ᐊᒻᒪ ᐊᕐᕌᒍᓂ ᓯᕗᓂᐊᓂ ᐱᓕᕆᑦᑎᓂᐅᔪᑦ.

ᓄᓇᕗᑦ ᒐᕙᒪᖔ
ᑐᓂᓯᖃᑦᑕᕐᓂᖅ ᐱᓕᕆᑦᑎᓂᐅᔪᓂᑦ >$100,000-ᒧ ᖃᓄᐃᑦᑑᓂᖏᑦᑎᒍᑦ
- ᐊᖏᓂᖏᑦᑎᒍᑦ
2014/15

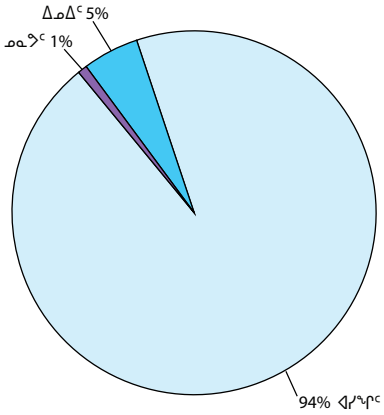

ᑐᓂᓯᖃᑦᑕᕐᓂᖅ ᐊᑕᐅᓯᑐᐊᕐᒥ ᐱᑖᕐᕕᐅᕙᒃᑐᓂ ᐱᓕᕆᑦᑎᓂᕐᒧ ᑐᓂᔭᐅᔪᑦ ᖃᓄᐃᑦᑑᓂᖏᑦᑎᒍᑦ - ᐊᖏᓂᖏᑦᑎᒍᑦ

ᐅᑭᐅᖅ	ᑐᓂᔭᐅᔪᑦ	ᐃᓄᐃᑦ		ᓄᓇᕗᑦ		ᐊᓯᖏᑦ	
2014/15	102	5	5%	1	1%	96	94%
2013/14	81	8	10	1	1	72	89
2012/13	98	3	3	1	1	94	96

ᖁᓛᓂ ᑎᑎᑐᒐᖅᑎᒍᑦ, 2013/14-ᒥ 81-ᓂ ᐊᑕᐅᓯᑐᐊᕐᒥ ᐱᑖᕐᕕᐅᕙᒃᑐᓂ ᐱᓕᕆᑦᑎᓂᐅᔪᑦ ᑐᓂᔭᐅᔪᑦ 72 ᐅᕝᕙᓘᓐᓃ 89% ᑐᓂᔭᐅᓚᐅᕐᑐᑦ ᐊᓯᖏᑦ ᓇᒥᓂᖏᓐᓄ (ᓇᓗᓇᐃᕐᑕᐅᓯᒪᖏᑦᑐᑦ ᐃᓄᐃᑦ ᐅᕝᕙᓘᓐᓃ ᓄᓇᕗᑦ ᓇᒥᓂᓇᓂᖏᓐᓂᑦ).

ᖁᓛᓂ ᑎᑎᑐᒐᖅᑎᒍᑦ, 2012/13-ᒥ 98-ᓂ ᐊᑕᐅᓯᑐᐊᕐᒥ ᐱᑖᕐᕕᐅᕙᒃᑐᓂ ᐱᓕᕆᑦᑎᓂᐅᔪᑦ ᑐᓂᔭᐅᔪᑦ 94 ᐅᕝᕙᓘᓐᓃ 96% ᑐᓂᔭᐅᓚᐅᕐᑐᑦ ᐊᓯᖏᑦ ᓇᒥᓂᖏᓐᓄ (ᓇᓗᓇᐃᕐᑕᐅᓯᒪᖏᑦᑐᑦ ᐃᓄᐃᑦ ᐅᕝᕙᓘᓐᓃ ᓄᓇᕗᑦ ᓇᒥᓂᓇᓂᖏᓐᓂᑦ).

ᖁᓛᓂ ᑎᑎᑐᒐᖅᑎᒍᑦ, 2014/15-ᒥ 102-ᓂ ᐊᑕᐅᓯᑐᐊᕐᒥ ᐱᑖᕐᕕᐅᕙᒃᑐᓂ ᐱᓕᕆᑦᑎᓂᐅᔪᑦ ᑐᓂᔭᐅᔪᑦ 96 ᐅᕝᕙᓘᓐᓃ 94% ᑐᓂᔭᐅᓚᐅᕐᑐᑦ ᐊᓯᖏᑦ ᓇᒥᓂᖏᓐᓄ (ᓇᓗᓇᐃᕐᑕᐅᓯᒪᖏᑦᑐᑦ ᐃᓄᐃᑦ ᐅᕝᕙᓘᓐᓃ ᓄᓇᕗᑦ ᓇᒥᓂᓇᓂᖏᓐᓂᑦ).

ᒫᓃᑲᑕᖕᓂᖓ 90-95%-ᖏᓐᓂ ᐊᕕᒃᑐᕐᓯᒪᓂᒃᑯ ᓱᕐᑯᓯᖅᓯᒪᓗᐊᖏᑦᑐᖅ ᐊᕐᕌᒍᓂ 8-ᓂ.

ᐱᓕᕆᑦᑎᓂᐅᔪᑦ >$100,000-ᒥ ᖃᓄᐃᑦᑑᓂᖏᑦᑎᒍᑦ, ᐊᖏᓂᖏᑦᑎᒍᑦ

ᐊᑖᓂ ᑎᑎᖅᑐᒐᖅ *“ᓄᓇᕗᑦ ᒐᕙᒪᒃᑯ ᑐᓂᓯᖃᑦᑕᕐᓂᖏ ᐊᑕᐅᓯᑐᐊᕐᒥ ᐱᑖᕐᕕᐅᕙᒃᑐᓂ ᐱᓕᕆᑦᑎᓂᐅᔪᓄᑦ >$100,000 ᖃᓄᐃᑦᑑᓂᖏᑦᑎᒍ ᑐᓂᔭᐅᔪᑦ ᐊᓯᖏᑦ ᓇᖏᓂᖏᓐᓄᑦ”* ᓴᕿᑎᑦᑎᓯᒪᔾᖅ ᑐᓂᓯᖃᑦᑕᕐᓂᕐᒥ ᐊᑕᐅᓯᑐᐊᕐᒥ ᐱᑖᕐᕕᐅᕙᒃᑐᓂᑦ ᐱᓕᕆᑦᑎᓂᕐᒥ ᐊᓯᖏᑦ ᓇᖏᓂᖏᓐᓄᑦ.

ᓄᓇᕗᑦ ᒐᕙᒪᖓ
ᑐᓂᓯᖃᑦᑕᕐᓂᖅ ᐱᓕᕆᑦᑎᓂᐅᔪᓂᑦ >$100,000-ᒧ ᖃᓄᐃᑦᑑᓂᖏᑦᑎᒍᑦ
ᑐᓂᔭᐅᔪᑦ ᐊᓯᖏᑦ ᓇᖏᓂᖏᓐᓄᑦ - ᐊᖏᓂᖏᑦᑎᒍᑦ
2014/15

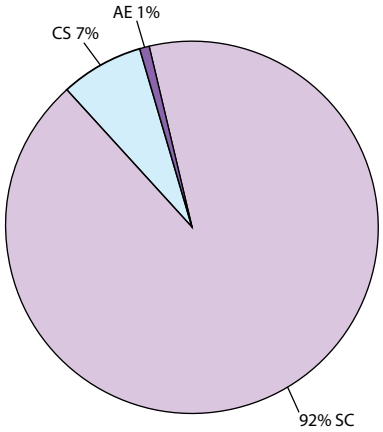

ᑐᓂᓯᖃᑦᑕᕐᓂᖅ ᐊᑕᐅᓯᑐᐊᕐᒥ ᐱᑖᕐᕕᐅᕙᒃᑐᓂ ᐱᓕᕆᑦᑎᓂᕐᒧ ᑐᓂᔭᐅᔪᑦ ᐊᓯᖏᑦ ᓇᖏᓂᖏᓐᓄᑦ - ᐊᖏᓂᖏᑦᑎᒍᑦ

ᐊᑕᐅᓯᑐᐊᕐᒥ ᐱᑖᕐᕕᐅᕙᒃᑐᑦ - ᐊᓯᖏ	2014/15		2013/14		2012/13	
ᖃᖓᑕᓲᑰᕐᑎᑦᑎᓂᖅ (AC)	-	-%	2	3%	-	-%
ᑎᑎᕋᐅᔭᕐᓂᖅ/ᓴᓇᔭᕆᐊᓕᕆᓂᖅ (AE)	1	1	1	1	1	1
ᓴᓇᓂᖅ (CON)	-	-	-	-	1	1
ᖃᐅᔨᒋᐊᕐᓂᕐᒥᑦ ᐱᔨᑦᑎᕋᐅᑎᑦ (CS)	7	7	4	6	21	5
ᒥᑭᑦᑐᑦ ᓴᓇᓂᐅᔪᑦ ᐅᓐᓅᓐᓃᑦ ᐊᕿᒃᓯᒪᓂᕐᒧᑦ ᐱᔨᑦᑎᕋᐅᑎᑦ (MC)	-	-	1	1	-	-
ᐱᔨᑦᑎᕋᐅᑎᓄᑦ ᐱᓕᕆᑦᑎᓂᐅᔪᑦ (SC)	88	92	64	89	71	76
ᑲᑎᑦᓗᒋᑦ	96	100%	72	100%	94	83%

ᖁᓛᓂ ᑎᑎᖅᑐᒐᖅᓯᒪᔪᒥᑦ ᐊᒻᒪ ᐊᕐᕌᒍᓕᖅᑐᓂᑦ 8-ᓂᑦ ᐅᓂᒃᑳᓕᐅᑲᑕᖕᓂᖅ ᑖᔅᓱᒥᖓ, ᐊᑕᐃᓯᑐᐊᕐᒥ ᐱᑖᕐᕕᐅᕙᒃᑐᓄᑦ ᐱᓕᕆᑦᑎᕝᔪᑏᑦ ᑕᒪᐅᓈᖓᔪᑦ ᒪᑯᓄᖓᐅᑲᑕᐃᓐᓇᖅᐳᖅ ᐱᔨᑦᑎᕋᐅᑎᓂᑦ ᐱᓕᕆᑦᑎᕝᔪᑎᓄᑦ.

4. ᐊᖏᖅᑲᑎᒌᖕᓂᒃᑯᑦ ᐱᓕᕆᑎᑦᑎᓂᖅ ᓇᒥᓂᕆᔭᐅᔪᓂ ᓄᓇᓕᖕᓂ

ᐊᑖᓂ ᑎᑎᖅᑐᒐᖅ *"ᓄᓇᕗᑦ ᒐᕙᒪᒃᑯ ᐱᓕᕆᑎᑦᑎᔾᔪᑎᖏ ᑐᓂᔭᐅᔪ ᓇᒥᓂᕆᔭᐅᔪᓂ ᓄᓇᓕᖕᓂ - ᐊᑭᖏᑦᑎᒍᑦ - ᐱᓕᕆᑎᑦᑎᓂᐅᔪᓄᑦ >$25,000-ᓂ <=$100,000 ᐃᓚᐅᖏᓗᑎ ᐱᕐᒍᑎᑖᕈᑎᑦ" ᓇᐃᓈᓯᒪᔪᑦ ᑐᓂᓯᖃᑦᑕᕐᓂᐅᔪᑦ **ᐱᓕᕆᑎᑦᑎᔾᔪᑎᓂ ᑐᓂᔭᐅᔪᓂ ᓄᓇᓕᖕᓂ ᓇᒥᓂᕆᔭᐅᔪᓄᑦ, ᒪᓕᒃᑐᓂ ᐊᑭᖏᑦᑎᒍᑦ ᐱᓕᕆᑎᑦᑎᓂᐅᔪᑦ ᐊᖏᓂᖅᓴᐃ $25,000-ᓂ ᒥᑭᓐᓂᖅᓴᐅᓪᓗᑎ ᓇᓕᒧᒃᓗᑎᓛᓐᓂ $100,000 ᐱᕐᒍᑎᑖᕈᑎᑦ ᐃᓚᐅᖏᓗᑎᒃ.**

ᓄᓇᕗᑦ ᒐᕙᒪᖕᒐ
ᐱᓕᕆᑎᑦᑎᓂᐅᔪᑦ ᑐᓂᔭᐅᔪᑦ ᓄᓇᓕᖕᓂ ᓇᒥᓂᕆᔭᐅᔪᓄᑦ - ᐊᑭᖏᑦᑎᒍᑦ
ᐱᓕᕆᑎᑦᑎᓂᐅᔪᓄᑦ >$25,000-ᒥ <=$100,000
ᐱᕐᒍᑎᑖᕈᑎᑦ ᐃᓚᐅᖏᓗᑎᒃ
2014/15

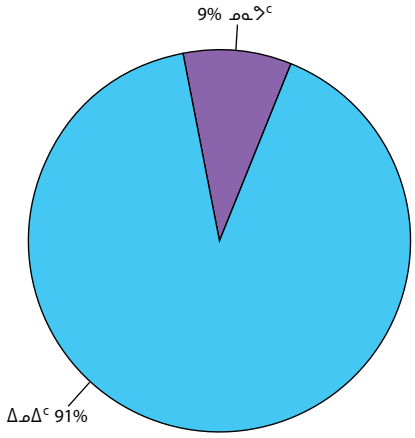

ᐱᓕᕆᑎᑦᑎᓂᐅᔪᑦ ᑐᓂᔭᐅᒧᑦ ᓄᓇᓕᖕᓂ ᓇᒥᓂᕆᔭᐅᔪᓄᑦ - ᐊᑭᖏᑦᑎᒍᑦ ᐱᓕᕆᑎᑦᑎᓂᐅᔪᓄᑦ >$25,000-ᒥ <=$100,000 - ᐃᓚᐅᖏᓗᑎᒃ ᐱᕐᒍᑎᑖᕈᑎᑦ (ᑕᐅᔾᔭᖏᓐᓂᑦ)

ᖃᓄᐃᑦᑑᓂᖕᒐ	2014/15		2013/14		2012/13	
ᐃᓄᐃᑦ	$4,260	91%	$2,648	81%	$2,767	71%
ᓄᓇᕗᑦ	442	9	626	19	1,129	29
ᑲᑎᓗᑎ	$4,702	100%	$3,274	100%	$3,896	100%

ᐅᓇ ᓇᓗᓇᐃᕐᓯᓯᒪᔪᖅ ᐊᑭᖏᓐᓂ ᐱᓕᕆᑎᑦᑎᓂᐅᔪ ᒫᓃᑦᑐᑦ >$25,000-ᒥ <=$100,000 ᑮᓇᐅᔭᓪᓚᕆᑎᒍᑦ, ᐃᓚᐅᖏᓗᑎᒃ ᓂᐅᕕᕈᓐᓇᐅᑏᑦ, ᑐᓂᔭᐅᓂᑯᑦ ᐃᓄᐃᑦ ᐊᒻᒪ ᓄᓇᕗᑦ ᓇᒥᓂᖏᓐᓄᑦ ᓄᓇᓕᖕᓃᑦᑐᓂ ᐱᓕᕆᕝᕕᐅᔭᕆᐊᓕᖕᓂᑦ.

2014/15-ᒥ, ᐅᑯᓐᖓ $24,981,000 ᐱᓕᕆᑎᑦᑎᓂᐅᔪᓂᑦ ᒫᓃᑦᑐᓂ >$25,000-ᒥ <=$100,000 ᑮᓇᐅᔭᑎᒍ, ᐃᓚᐅᖏᓗᑎᒃ ᓂᐅᕕᕈᓐᓇᐅᑏᑦ, ᑲᑎᓯᒪᔪᓗᑎᒃ $4,702,000 ᑐᓂᔭᐅᓯᒪᔪᑦ ᓄᓇᓕᖕᓂ ᐃᓄᐃᑦ ᐊᒻᒪ ᓄᓇᕗᑦ ᓇᒥᓂᖏᓐᓄᑦ. ᐅᑯᓐᖓ $4,702,000 ᐊᑭᖏᑦᑎᒍᑦ, $4,260,000 ᑐᓂᔭᐅᓯᒪᔪᑦ ᓄᓇᓕᖕᓂ ᐃᓄᐃᑦ ᓇᒥᓂᖏᓐᓄᑦ (91%) ᐊᒻᒪ $442,000 ᑐᓂᔭᐅᓯᒪᔪᓗᑎᒃ ᓄᓇᓕᖕᓂ ᓄᓇᕗᒻᒥ ᓇᒥᓂᕆᔭᐅᔪᓄᑦ (9%).

2013/14-ᒥ, ᐅᑯᓐᖓ $24,603,000 ᐱᓕᕆᑎᑦᑎᓂᐅᔪᓂᑦ ᒫᓃᑦᑐᓂ >$25,000-ᒥ <=$100,000 ᑮᓇᐅᔭᑎᒍ, ᐃᓚᐅᖏᓗᑎᒃ ᓂᐅᕕᕈᓐᓇᐅᑏᑦ, ᑲᑎᓯᒪᔪᓗᑎᒃ $3,274,000 ᑐᓂᔭᐅᓯᒪᔪᑦ ᓄᓇᓕᖕᓂ ᐃᓄᐃᑦ ᐊᒻᒪ ᓄᓇᕗᑦ ᓇᒥᓂᖏᓐᓄᑦ. ᐅᑯᓐᖓ $3,274,000 ᐊᑭᖏᑦᑎᒍᑦ, $2,648,000 ᑐᓂᔭᐅᓯᒪᔪᑦ ᓄᓇᓕᖕᓂ ᐃᓄᐃᑦ ᓇᒥᓂᖏᓐᓄᑦ (81%) ᐊᒻᒪ $626,000 ᑐᓂᔭᐅᓯᒪᔪᓗᑎᒃ ᓄᓇᓕᖕᓂ ᓄᓇᕗᒻᒥ ᓇᒥᓂᕆᔭᐅᔪᓄᑦ (19%).

2012/13-ᒥ, ᐅᑯᓐᖓ $25,842,000 ᐱᓕᕆᑎᑦᑎᓂᐅᔪᓂᑦ ᒫᓃᑦᑐᓂ >$25,000-ᒥ <=$100,000 ᑮᓇᐅᔭᑎᒍ, ᐃᓚᐅᖏᓗᑎᒃ ᓂᐅᕕᕈᓐᓇᐅᑏᑦ, ᑲᑎᓯᒪᔪᓗᑎᒃ $3,896,000 ᑐᓂᔭᐅᓯᒪᔪᑦ ᓄᓇᓕᖕᓂ ᐃᓄᐃᑦ ᐊᒻᒪ ᓄᓇᕗᑦ ᓇᒥᓂᖏᓐᓄᑦ. ᐅᑯᓐᖓ $3,896,000 ᐊᑭᖏᑦᑎᒍᑦ, $2,767,000 ᑐᓂᔭᐅᓯᒪᔪᑦ ᓄᓇᓕᖕᓂ ᐃᓄᐃᑦ ᓇᒥᓂᖏᓐᓄᑦ (71%) ᐊᒻᒪ $1,129,000 ᑐᓂᔭᐅᓯᒪᔪᓗᑎᒃ ᓄᓇᓕᖕᓂ ᓄᓇᕗᒻᒥ ᓇᒥᓂᕆᔭᐅᔪᓄᑦ.

ᑖᒃᑯᓐᖓ ᐱᖓᓱᓂ ᐱᓕᕆᓂᐅᔪᓂ, ᑕᑯᔪᓐᓇᖅᐳᒍ ᓄᓇᓕᖕᓂ ᐃᓄᐃᑦ ᓇᒥᓂᖏ ᑐᓂᔭᐅᓂᖅᓴᐅᓯᒪᕗᑦ ᐅᓄᕐᓂᓴᓂ ᓄᓇᓕᖕᓄ ᑐᓂᔭᐅᔪᓂ ᐱᓕᕆᑎᑦᑎᓂᐅᔪᓂ ᐅᑯᓐᖓᐅᖓᓂ ᓄᓇᕗᒻᒥ ᓇᒥᓂᕆᔭᐅᔪᓂ. ᑕᐃᒪᓕ ᖃᐅᔭᒪᒋᑦᑎ ᐃᓄᐃᑦ ᓇᒥᓂᖏᑦ ᓇᓗᓇᐃᖅᑕᐅᓯᒪᔪᑦ ᐅᑦᑐᓇ ᓄᓇᕗᒻᒥ ᓇᒥᓂᖅᖃᖅᑐᓂ ᐃᑲᔫᑎ ᐊᑐᐊᒐᖅᑎᒍ ᐊᖏᖅᑕᐅᓯᒪᓂᖏᓐᓂ ᓄᓇᕗᒻᒥ ᓇᒥᓂᕆᔭᐅᓂᖏᓐᓂ ᐊᔪᖏᑎᑕᐅᔪᑦ ᑕᒪᐃᓐᓂ 21%-ᒥ ᐋᕿᒋᐊᕈᑎᓂ ᓄᓇᕗᒻᒥ ᓇᒥᓂᖅᖃᖅᑐᓂ ᐃᑲᔫᑎ ᐊᑐᐊᒐᖅᑎᒍᑦ.

ᖃᐅᔨᒪᒋᑦᑎ: ᐄᐊᒻᒪᓚᐅᔪᑦ, ᐃᒡᓗᓕᕆᔨᒃᑯᑦ, ᓄᓇᕗᑦᒥ ᓱᓚᑦᑐᖅᓴᕐᕕᒃ ᐊᒻᒪ ᐃᓄᐃᑦ ᑲᑐᔾᔨᖃᑎᒌᖏ ᐃᓕᓴᕆᔭᐅᓯᒪᖏᑦᑐᑦ ᐅᕝᓇ ᓄᓇᕗᒻᒥ ᓇᒥᓂᖃᖅᑐᓂ ᐃᑲᔫᑎ ᐊᑐᐊᒐᕐᓂ ᓲᖅᑲᐃᒻᒪ ᓇᒥᓂᕆᔭᐅᖕᒪᑕ ᐊᑎᓕᐅᖅᓯᒪᖏᓗᑎᒃ ᓄᓇᕗᑦ ᑐᖕᒐᕕᒃᑯᑎᒍ ᐃᒪᓐᓇ ᐃᓄᐃᑦ ᓇᒥᓂᕆᓂᖏᓐᓂᑦ, ᐅᑭᒋᔫᓐᓂ ᓄᓇᕗᑦ ᒐᕙᒪᒃᑯᑎᒍᑦ ᐃᒪᓐᓇ ᓄᓇᕗᑦ ᓇᒥᓂᖏᑦ.

ᐱᓕᕆᑎᑦᑎᓂᐅᔪᑦ >$25,000 <=$100,000, ᓄᓇᓕᖕᓂ, ᐊᖏᓂᖏᑦᑎᒍᑦ

ᐊᑖᓂ ᑎᑎᖅᑐᒐᖅ *“ᓄᓇᕗᑦ ᒐᕙᒪᒃᑯ ᑐᓂᓯᖃᑦᑕᕐᓂᖏ ᓄᓇᓕᖕᓂ ᓇᒥᓂᖃᖅᑐᓂᑦ - ᐊᖏᓂᖏᑦᑎᒍᑦ - ᐱᓕᕆᑎᑦᑎᓂᐅᔪᓂᑦ >$25,000 <=$100,000 - ᐃᓚᐅᖏᓗᑎ ᐱᕐᑯᑎᑖᕈᑎᑦ” ᓇᐃᓈᕐᓯᒪᔪᑦ ᑐᓂᓯᖃᑦᑕᕐᓂᐅᔪᑦ ᐱᓕᕆᑎᑦᑎᔾᔪᑎᓂ ᓄᓇᓕᖕᓂ ᓇᒥᓂᕆᔭᐅᔪᓄᑦ, ᐊᖏᑎᒋᓂᖕᒐᒍ ᐱᓕᕆᑎᑦᑎᓂᐅᔪᑦ ᐊᑭᑐᓂᖅᓴᓄᑦ $25,000-ᓂ ᐊᒻᒪ ᒥᑭᓐᓂᖅᓴᓂ ᐅᑭᒋᔫᓐᓂ ᓇᓚᒧᑦᑐᓂᑦ $100,000 ᐱᕐᑯᑎᑦ ᐃᓚᐅᖏᓗᑎᒃ.

ᓄᓇᕗᑦ ᒐᕙᒪᖔ
ᐱᓕᕆᑎᑦᑎᓂᐅᔪᑦ ᓄᓇᓕᖕᓂ ᓇᒥᓂᖃᖅᑐᓄᑦ - ᐊᖏᓂᖏᑦᑎᒍᑦ
ᐱᓕᕆᑎᑦᑎᓂᐅᔪᑦ >$25,000-ᓂ <=$100,000
ᐱᕐᑯᑎᑦ ᐃᓚᐅᖏᓗᑎᒃ
2014/15

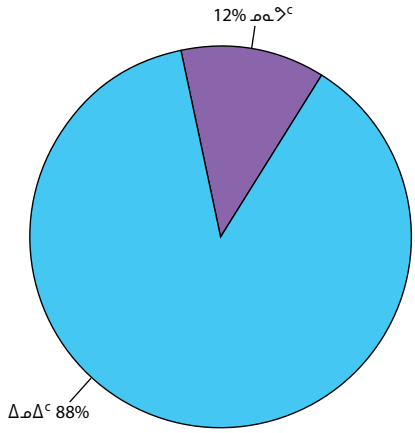

ᐱᓕᕆᑎᑦᑎᓂᐅᔪᑦ ᑐᓂᔭᐅᔪᑦ ᓄᓇᓕᖕᓂ ᓇᒥᓂᕆᔭᐅᔪᓄᑦ - ᐊᖏᓂᖏᑦᑎᒍᑦ ᐱᓕᕆᑎᑦᑎᓂᐅᔪᑦ >25,000-ᒥ <=100,000 - ᐃᓚᐅᖏᓗᑎ ᐱᕐᑯᑎᑦ

ᖃᓄᐃᑦᑑᓂᖕᒐ	2014/15		2013/14		2012/13	
ᐃᓄᐃᑦ	74	88%	53	84%	52	75%
ᓄᓇᕗᑦ	10	12	10	16	17	25
ᑲᑎᓗᑎ	84	100%	63	100%	69	100%

ᐅᓄᕐᓴᐃᑦ ᓵᓚᒃᓴᖅᓯᒪᔪᑦ ᐱᓕᕆᑎᑦᑎᔾᔪᑎᓂ ᐃᓄᐃᑦ ᓇᒥᓂᖏ ᓄᓇᕗᑦ ᓇᒥᓂᖕᒥᖕᒪᒋᑦ, ᑭᓯᐊᓂᓕ ᐱᓕᕆᑎᑦᑎᓂᕐᒧ ᓵᓚᒃᓴᖅᓯᒪᔪ ᓇᓗᓇᐃᕐᓯᒪᔪᑦ ᓄᓇᕗᑦ ᓇᒥᓂᕆᔭᐅᓂᕋᖅᓗᑎ ᐃᓄᐃᑦ ᓇᒥᓂᖏᑦᑎᒍᕐᓯᒪᖏᑦᑐᑦ.

2014/15-ᒥ, ᐅᑯᓐᖓ 455 ᐱᓕᕆᑎᑦᑎᓂᐅᔪᓂ ᐃᓚᐅᖏᓗᑎ ᓂᐅᕕᒋᓐᓇᐅᑎ ᑕᒫᓂ ᐊᑭᓐᓂ, 84 ᑐᓂᔭᐅᓚᐅᕐᑐᑦ ᓄᓇᓕᖕᓂ ᐃᓄᐃᑦ ᐊᒻᒪ ᓄᓇᕗᑦ ᓇᒥᓂᖏᓐ (18%). 84-ᓂ ᐱᓕᕆᑎᑦᑎᓂᐅᔪᓂ, 74 ᑐᓂᔭᐅᓚᐅᕐᑐᑦ ᐃᓄᐃᑦ ᓇᒥᓂᖏᓐ (88%) ᐊᒻᒪ 12 ᑐᓂᔭᐅᓚᐅᕐᑐᑦ ᓄᓇᓕᖕᓂ ᓇᒥᓂᖏᓐᓄᑦ (10%).

2013/14-ᒥ, ᐅᑯᓐᖓ 446 ᐱᓕᕆᑎᑦᑎᓂᐅᔪᓂ ᐃᓚᐅᖏᓗᑎ ᓂᐅᕕᒋᓐᓇᐅᑎ ᑕᒫᓂ ᐊᑭᓐᓂ, 63 ᑐᓂᔭᐅᓚᐅᕐᑐᑦ ᓄᓇᓕᖕᓂ ᐃᓄᐃᑦ ᐊᒻᒪ ᓄᓇᕗᑦ ᓇᒥᓂᖏᓐ (14%). 63-ᓂ ᐱᓕᕆᑎᑦᑎᓂᐅᔪᓂ, 53 ᐅᑭᒋᔫᓐᓂ 84% ᑐᓂᔭᐅᓚᐅᕐᑐᑦ ᐃᓄᐃᑦ ᓇᒥᓂᖏᓐ ᐊᒻᒪ 10 ᐅᑭᒋᔫᓐᓂ 16% ᑐᓂᔭᐅᓚᐅᕐᑐᑦ ᓄᓇᕗᑦ ᓇᒥᓂᖏᓐᓄᑦ.

2012/13-ᒥ, ᐅᑯᓐᖓ 478 ᐱᓕᕆᑎᑦᑎᓂᐅᔪᓂ ᐃᓚᐅᖏᓗᑎ ᓂᐅᕕᒋᓐᓇᐅᑎ ᑕᒫᓂ ᐊᑭᓐᓂ, 69 ᑐᓂᔭᐅᓚᐅᕐᑐᑦ ᓄᓇᓕᖕᓂ ᐃᓄᐃᑦ ᐊᒻᒪ ᓄᓇᕗᑦ ᓇᒥᓂᖏᓐ (14%). 69-ᓂ ᐱᓕᕆᑎᑦᑎᓂᐅᔪᓂ, 52 ᑐᓂᔭᐅᓚᐅᕐᑐᑦ ᓄᓇᓕᖕᓂ ᐃᓄᐃᑦ ᓇᒥᓂᖏᓐ (75%) ᐊᒻᒪ 17 ᑐᓂᔭᐅᓗᑎ ᓄᓇᓕᖕᓂ ᓄᓇᕗᒻᒥ ᓇᒥᓂᕆᔭᐅᔪᓄ (25%).

ᐱᓕᕆᑦᑎᓂᐅᔪᑦ >$100,000-ᒥ, ᓄᓇᕗᓐᓂ, ᐊᑭᖏᑦᑎᒍᑦ

ᐊᑖᓂ ᑎᑎᖅᑐᒐᖅ *“ᓄᓇᕗᑦ ᒐᕙᒪᒃᑯ ᑐᓂᓯᖃᑦᑕᕐᓂᖏ ᓄᓇᕗᓐᓂ ᓇᒻᒥᓂᖃᖅᑐᓂᑦ - ᐊᑭᖏᑦᑎᒍᑦ - ᐱᓕᕆᑦᑎᓂᐅᔪᓂᑦ >$100,000 - ᐃᓚᐅᖏᓗᑎ ᐱᕐᑯᑎᑖᑭᑎᑦ”* ᓇᐃᓈᕐᓯᒪᔪᑦ ᑐᓂᓯᖃᑦᑕᕐᓂᐅᔪᑦ ᐱᓕᕆᑦᑎᔾᔪᑎᓂ ᓄᓇᕗᓐᓂ ᓇᒻᒥᓂᕆᐅᔪᓄᑦ, ᐊᑭᖏᑦᑎᒍᑦ ᐱᓕᕆᑦᑎᓂᐅᔪᑦ ᐊᖏᓂᖅᓴᓄᑦ $100,000 ᐱᕐᑯᑎᑦ ᐃᓚᐅᖏᓗᑎᒃ.

ᓄᓇᕗᑦ ᒐᕙᒪᖔ
ᐱᓕᕆᑦᑎᓂᐅᔪᑦ ᓄᓇᕗᓐᓂ ᓇᒻᒥᓂᖃᖅᑐᓄᑦ - ᐊᑭᖏᑦᑎᒍᑦ
ᐱᓕᕆᑦᑎᓂᐅᔪᑦ >$100,000
ᐱᕐᑯᑎᑦ ᐃᓚᐅᖏᓗᑎᒃ
2014/15

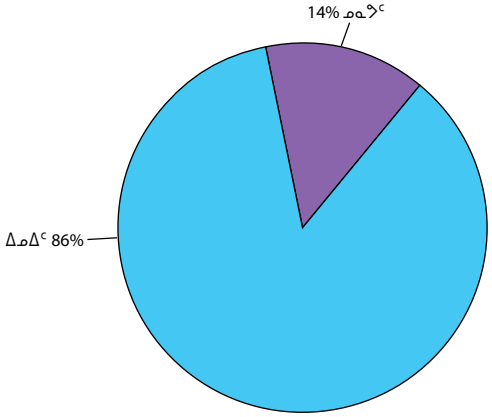

ᐱᓕᕆᑦᑎᓂᐅᔪᑦ ᑐᓂᔭᐅᔪᑦ ᓄᓇᕗᓐᓂ ᓇᒻᒥᓂᕆᐅᔪᓄᑦ - ᐊᑭᖏᑦᑎᒍᑦ ᐱᓕᕆᑦᑎᓂᐅᔪᓄ >$100,000 - ᐃᓚᐅᖏᓗᑎ ᐱᕐᑯᑎᑦ (ᑕᐅᔾᖏᓐᓂᑦ)

ᖃᓄᐃᑦᑑᓂᖏ	2014/15		2013/14		2012/13	
ᐃᓄᐃᑦ	$20,135	86%	$17,818	48%	$106,156	95%
ᓄᓇᕗᑦ	3,291	14	19,139	52	5,069	5
ᖃᑎᒌᑎ	$23,426	100%	$36,957	100%	$111,225	100%

ᒫᓂ ᖃᐅᔨᓴᓂᐅᔪᖅ ᐊᑭᖏᑦᑎᒍᑦ ᐱᓕᕆᑦᑎᓂᐅᔪᓂ ᖁᓛᓂ >$100,000 ᑮᓇᐅᔭᑎᒍᑦ, ᐃᓚᐅᖏᓗᑎ ᓂᐅᕕᒋᓐᓇᐅᑎᑦ, ᑐᓂᔭᐅᓂᑯᓂ ᓄᓇᕗᓐᓂ ᐃᓄᐃ ᐅᑭᕈᓐᓂ ᓄᓇᕗᑦ ᓇᒻᒥᓂᖏᓐᓄᑦ.

2014/15-ᒥ, ᐅᑯᓐᖓ $228,686,000-ᓂ ᐱᓕᕆᑦᑎᓂᕐᓂ ᖁᓛᓂ ᒫᓂ >$100,000-ᖏᓐᓂ ᑮᓇᐅᔭᑎᒍᑦ, ᐃᓚᐅᖏᓗᑎ ᓂᐅᕕᒋᓐᓇᐅᑎᑦ, $23,426,000 ᐅᑭᕈᓐᓂ 12% ᑐᓂᔭᐅᓚᐅᕐᑐᑦ ᓄᓇᕗᓐᓂ ᐃᓄᐃᑦ ᐊᒻᒪ ᓄᓇᕗᑦ ᓇᒻᒥᓂᖏᓐᓄᑦ (10%). ᐅᑭᖓ $23,426,000-ᓂ, $20,135,000 ᑐᓂᔭᐅᓚᐅᕐᑐᑦ ᓄᓇᕗᓐᓂ ᐃᓄᐃᑦ ᓇᒻᒥᓂᖏᓐᓄᑦ (86%), ᐊᒻᒪ $3,291,000 ᑐᓂᔭᐅᓗᑎᒃ ᓄᓇᕗᓐᓂ ᓄᓇᕗᒻᒥ ᓇᒻᒥᓂᕆᐅᔪᓄᑦ (14%).

2013/14-ᒥ, ᐅᑯᓐᖓ $300,608,000-ᓂ ᐱᓕᕆᑦᑎᓂᕐᓂᑦ ᖁᓛᓂ ᒫᓂ >$100,000-ᖏᓐᓂ ᑮᓇᐅᔭᑎᒍᑦ, ᐃᓚᐅᖏᓗᑎ ᓂᐅᕕᒋᓐᓇᐅᑎᑦ, $36,957,000 ᐅᑭᕈᓐᓂ 12% ᑐᓂᔭᐅᓚᐅᕐᑐᑦ ᓄᓇᕗᓐᓂ ᐃᓄᐃᑦ ᐊᒻᒪ ᓄᓇᕗᑦ ᓇᒻᒥᓂᖏᓐᓄᑦ. ᑕᕝᕙᖓ 48% ᐅᑭᕈᓐᓂ $17,818,000 ᑐᓂᔭᐅᓚᐅᕐᑐᑦ ᐃᓄᐃᑦ ᓇᒻᒥᓂᖏᓐᓄᑦ ᐊᒻᒪ 52% ᐅᑭᕈᓐᓂ $19,139,000 ᑐᓂᔭᐅᓚᐅᕐᑐᑦ ᓄᓇᕗᑦ ᓇᒻᒥᓂᖏᓐᓄᑦ. ᐅᓇ ᐊᔾᔨᒌᖏᒻᒪᓇᒃᑕᖓ ᓯᕗᓂᐊᓂ ᐊᕐᕌᒍᖕᓂ ᒪᕐᕉᓚᐅᕐᑑᖕᓂ.

2012/13-ᒥ, ᐅᑯᓐᖓ $298,851,000-ᓂ ᐱᓕᕆᑦᑎᓂᐅᔪᓂ ᑕᒫᓂ ᐊᑭᓕᖕᓂ $111,225,000 ᑐᓂᔭᐅᓚᐅᕐᑐᑦ ᓄᓇᕗᓐᓂ ᐃᓄᐃᑦ ᐅᑭᕈᓐᓂ ᓄᓇᕗᑦ ᓇᒻᒥᓂᖏᓐᓄᑦ (37%). ᐅᑯᓐᖓ $111,225,000-ᓂ, 95% ᐅᑭᕈᓐᓂ $106,156,000 ᑐᓂᔭᐅᓚᐅᕐᑐᑦ ᓄᓇᕗᓐᓂ ᐃᓄᐃᑦ ᓇᒻᒥᓂᖏᓐᓄᑦ, ᐊᒻᒪ 5% ᐅᑭᕈᓐᓂ $5,069,000 ᑐᓂᔭᐅᓗᑎ ᓄᓇᕗᓐᓂ ᓄᓇᕗᑦ ᓇᒻᒥᓂᖏᓐᓄᑦ.

ᐊᕐᕌᒍ 9-ᓂ ᐃᖏᕐᕋᓂᐅᔪᑦ ᓴᕿᑎᑦᑎᓯᒪᓪᓚᒃᐳᑦ ᐃᓄᐃᑦ ᓇᒻᒥᓂᖏ ᑐᓂᔭᐅᓂᕐᓴᐅᖏᓐᓇᖅᑐᑦ ᐊᒥᓲᓂᕐᓴᓂ ᐱᓕᕆᑦᑎᓂᐅᔪᓂᑦ (ᐊᖏᓂᖏᑦᑎᒍᑦ) ᐊᒻᒪ ᑮᓇᐅᔭᑎᒍᑦ, ᑕᒪᐅᓇᓕ ᑮᓇᐅᔭᑎᒍᑦ ᓄᓇᕗᑦ ᓇᒻᒥᓂᖏᓐᓂᐅᖓᓂᑦ, ᑭᓯᐊᓂᓕ, ᓇᒻᒥᓂᕆᐅᔪᑦ ᓇᓗᓇᐃᕐᑕᐅᓯᒪᔪᑦ ᐃᓄᐃᑦ ᐊᒻᒪ ᓄᓇᕗᑦ ᓇᒻᒥᓂᕆᓂᖏᑦᑎᒍᑦ ᐃᓚᐅᑎᑕᐅᔪᑦ ᐃᓄᐃᑦ ᓇᓗᓇᐃᒃᑯᑎᖏᑦᑎᒍᑦ.

ᐱᓕᕆᑦᑎᓂᐅᔪᑦ >$100,000-ᒥ, ᓄᓇᕗᖕᓂ, ᐊᖏᓂᖏᑦᑎᒍᑦ

ᐊᑖᓂ ᑎᑎᖅᑐᒐᖅ *"ᓄᓇᕗᑦ ᒐᕙᒪᒃᑯ ᑐᓂᓯᖃᑦᑕᕐᓂᖏ ᓄᓇᕗᖕᓂ ᓇᖏᓂᖃᖅᑐᓂᑦ - ᐊᖏᓂᖏᑦᑎᒍᑦ - ᐱᓕᕆᑦᑎᓂᐅᔪᓂᑦ >$100,000 - ᐃᓚᐅᖏᓗᑎ ᐱᕋᑎᑖᕈᑎᑦ"* ᓇᐃᓈᕐᓯᒪᔪᑦ ᑐᓂᓯᖃᑦᑕᕐᓂᐅᔪᑦ ᐱᓕᕆᑦᑎᔾᔪᑎᓂ ᓄᓇᕗᖕᓂ ᓇᖏᓂᕆᐅᔪᓄᑦ, ᐊᑭᖏᑦᑎᒍᑦ ᐱᓕᕆᑦᑎᓂᐅᔪᑦ ᐊᖏᓂᖅᓴᓄᑦ $100,000 ᐱᕋᑎᑦ ᐃᓚᐅᖏᓗᑎᒃ.

ᓄᓇᕗᑦ ᒐᕙᒪᖓ
ᐱᓕᕆᑦᑎᓂᐅᔪᑦ ᓄᓇᕗᖕᓂ ᓇᖏᓂᖃᖅᑐᓄᑦ - ᐊᖏᓂᖏᑦᑎᒍᑦ
ᐱᓕᕆᑦᑎᓂᐅᔪᑦ >$100,000
ᐱᕋᑎᑦ ᐃᓚᐅᖏᓗᑎᒃ
2014/15

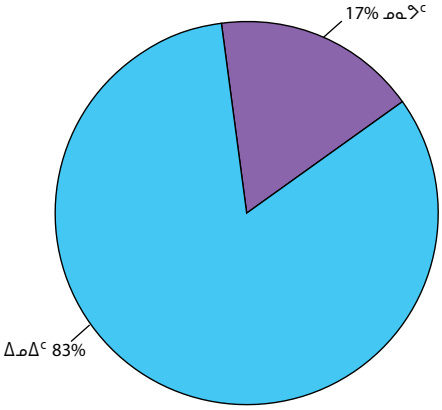

ᐱᓕᕆᑦᑎᓂᐅᔪᑦ ᑐᓂᔭᐅᔪᑦ ᓄᓇᕗᖕᓂ ᓇᖏᓂᕆᔭᐅᔪᓄᑦ - ᐊᑭᖏᑦᑎᒍᑦ ᐱᓕᕆᑦᑎᓂᐅᔪᓄ >$100,000 - ᐃᓚᐅᖏᓗᑎ ᐱᕋᑎᑦ

ᖃᓄᐃᑦᑑᓂᖏ	2014/15		2013/14		2012/13	
ᐃᓄᐃᑦ	38	83%	35	69%	20	71%
ᓄᓇᕗᑦ	8	17	16	31	8	29
ᑲᑎᓗᑎᒃ	46	100%	51	100%	28	100%

2013/14-ᒥ, 324-ᓂ ᑐᓂᔭᐅᔪᓂ ᐱᓕᕆᑦᑎᔾᔪᑎᓂ ᒫᓃᑦᑐᓂ >$100,000 ᐊᑭᖏᑦᑎᒍᑦ, ᐃᓚᐅᖏᓗᑎᒃ ᓂᐅᕕᕈᓐᓇᐅᑎᑦ, 51 ᐅᑯᑦᓗᓐᓃ 16% ᑐᓂᔭᐅᓚᐅᕐᑐᑦ ᐃᓄᐃᑦ ᐊᒻᒪ ᓄᓇᕗᑦ ᓇᖏᓂᖏᓐᓄᑦ.

2012/13-ᒥ, 286-ᓂ ᑐᓂᔭᐅᔪᓂ ᐱᓕᕆᑦᑎᔾᔪᑎᓂ ᒫᓃᑦᑐᓂ >$100,000 ᐊᑭᖏᑦᑎᒍᑦ, ᐃᓚᐅᖏᓗᑎᒃ ᓂᐅᕕᕈᓐᓇᐅᑎᑦ, 28 ᑐᓂᔭᐅᓚᐅᕐᑐᑦ ᓄᓇᕗᖕᓂ ᐃᓄᐃᑦ ᐊᒻᒪ ᓄᓇᕗᑦ ᓇᖏᓂᖏᓐᓄᑦ (10%). ᐅᓇ ᓴᕿᑎᑦᑎᓯᒪᔪᖅ ᒥᒃᓵᒋᐊᖅᓯᒪᓂᕐᒥ ᐊᖏᓂᖏᑦᑎᒍᑦ 2009/10-ᒥ ᐊᒻᒪ 2011/12-ᒥ.

2014/15-ᒥ, 357-ᓂ ᑐᓂᔭᐅᔪᓂ ᐱᓕᕆᑦᑎᔾᔪᑎᓂ ᒫᓃᑦᑐᓂ >$100,000 ᐊᑭᖏᑦᑎᒍᑦ, ᐃᓚᐅᖏᓗᑎᒃ ᓂᐅᕕᕈᓐᓇᐅᑎᑦ, 46 ᑐᓂᔭᐅᓚᐅᕐᑐᑦ ᓄᓇᕗᖕᓂ ᐃᓄᐃᑦ ᐊᒻᒪ ᓄᓇᕗᑦ ᓇᖏᓂᖏᓐᓄᑦ (17%). ᐅᑯᓐᓇᖕᒐᑦ 46-ᓂ ᐱᓕᕆᑦᑎᓂᐅᔪᓂᑦ, 38 ᑐᓂᔭᐅᓚᐅᖅᑐᑦ ᓄᓇᕗᖕᓂ ᐃᓄᐃᑦ ᓇᖏᓂᖏᓐᓄᑦ (83%) ᐊᒻᒪ 8 ᑐᓂᔭᐅᓪᓗᑎᒃ ᓄᓇᕗᖕᓂ ᓄᓇᕗᑦ ᓇᖏᓂᖏᓐᓄᑦ (17%).

5. ᐆᒃᑐᕈᑎᒋᔭᐅᓯᒪᔪᑦ

ᐊᑖᓂ ᑎᑎᖅᑐᒐᖅ *“ᓄᓇᕗᑦ ᒐᕙᒪᒃᑯ ᑐᓂᓯᖃᑦᑕᖕᖏ ᓄᓇᓕᖕᓂ ᐆᒃᑑᑎᐅᓯᒪᔪᓂ ᐱᔭᐅᔪᓂ ᐃᓄᐃᑦ ᓇᖕᒥᓂᖏᖕᓂ ᐊᒻᒪ ᐃᓄᐃᑦ ᓇᖕᒥᓂᕆᖏᑦᑕᖏᖕᓂᑦ - ᐊᖏᓂᖏᑦᑎᒍᑦ - ᐃᓚᐅᖏᓗᑎᒃ ᐱᖑᑎᑦ ᐊᒻᒪ ᐊᑕᐅᓯᑐᐊᖅᒥ ᐱᑖᖅᐊᐅᕙᒃᑐᑦ”* ᓇᐃᓈᖅᓯᒪᔪᓂ ᑐᓂᓯᖃᑦᑕᖕᖏ ᐆᒃᑐᕈᑎᒋᔭᐅᓯᒪᔪᓂ ᐅᑯᓇᖕᒐᖅ ᐃᓄᐃᑦ ᓇᖕᒥᓂᖏᖕᓂ ᐊᒻᒪ ᐃᓄᐃᑦ ᓇᖕᒥᓂᕆᖏᑦᑕᖏᖕᓂᑦ ᐊᖏᓂᖏᑦᑎᒍᑦ.

ᓄᓇᕗᑦ ᒐᕙᒪᖕᒐᖅ
ᑐᓂᓯᖃᑦᑕᖕᖏ ᐆᒃᑐᕈᑎᒋᔭᐅᓯᒪᔪᓂ ᐅᑯᓇᖕᒐᖅ ᐃᓄᐃᑦ ᓇᖕᒥᓂᖏᖕᓂ ᐊᒻᒪ ᐃᓄᐃᑦ ᓇᖕᒥᓂᕆᖏᑦᑕᖏᖕᓂᑦ
ᐊᖏᓂᖏᑦᑎᒍᑦ
ᐱᖑᑎᑦ ᐃᓚᐅᖏᓗᑎᒃ
2014/15

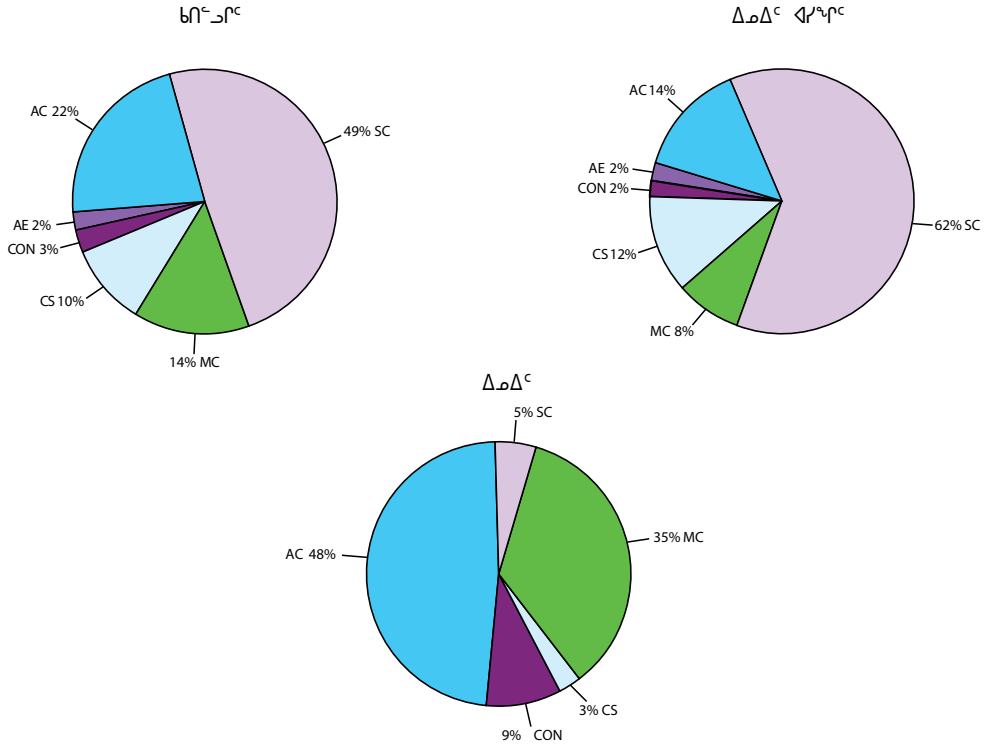

ᑐᓂᓯᖃᑦᑕᖕᖏᖅ ᐆᒃᑐᕈᑎᐅᔪᓂ ᐱᔭᐅᔪᓂ ᐃᓄᐃᑦ ᓇᖕᒥᓂᖏᖕᓂ ᐊᒻᒪ ᐃᓄᐃᑦ ᓇᖕᒥᓂᕆᖏᑦᑕᖏᖕᓂᑦ ᐊᖏᓂᖏᑦᑎᒍᑦ - ᐱᖑᑎᑦ ᐊᑕᐅᓯᑐᐊᖅᒥᓗ ᐱᑖᖅᐊᐅᕙᒃᑐᑦ ᐃᓚᐅᖏᓗᑎᒃ

2014/15

ᖃᓄᐃᑦᑑᓂᖕᖏ	ᑲᑎᑦᓗᒋᑦ		ᐃᓄᐃᑦ		ᐃᓄᐃᑦ ᐊᓯᖏᑦ	
ᖃᖕᒐᑕᓲᑦᑎᑦᑎᓂᖅ (AC)	309	22%	162	48%	147	14%
ᑎᑎᕋᐅᔭᖅᓂᖅ/ᓴᓇᔭᕆᐊᓕᕆᓂᖅ (AE)	22	2	-	-	22	2
ᓴᓇᓂᖅ (CON)	49	3	31	9	18	2
ᖃᐅᔨᒋᐊᖅᓂᕐᒥᑦ ᐱᔨᑦᑎᕋᐅᑎᑦ (CS)	142	10	9	3	133	12
ᒥᑭᑦᑐᑦ ᓴᓇᓂᐅᔪᑦ ᐅᑭᕈᓗᓐᓂᑦ ᐋᖅᑭᒃᓯᒪᓂᕐᒧᑦ ᐱᔨᑦᑎᕋᐅᑎᑦ (MC)	200	14	116	35	84	8
ᐱᔨᑦᑎᕋᐅᑎᓄᑦ ᐱᓕᕆᑎᑦᑎᓂᐅᔪᑦ (SC)	682	49	18	5	664	62
ᑲᑎᑦᓗᒋᑦ	1,404	100%	336	100%	1,068	100%

2013/14

ᖃᓄᐃᑦᑑᓂᖓ	ᑲᑎᕝᕗᒋᑦ		ᐃᓄᐃᑦ		ᐃᓄᐃᑦ ᐊᓯᖏᑦ	
ᖃᖓᑕᓲᑰᕐᑎᑦᑎᓂᖅ (AC)	294	26%	139	47%	155	53%
ᑎᑎᕋᐅᔭᕐᓂᖅ/ᓴᓇᔭᕆᐊᓕᓕᕆᓂᖅ (AE)	45	4	3	7	42	93
ᓴᓇᓂᖅ (CON)	64	6	43	67	21	33
ᖃᐅᔨᒋᐊᕐᓂᕐᒥᑦ ᐱᔨᑦᑎᕋᐅᑎᑦ (CS)	123	11	6	5	117	95
ᒥᑭᑦᑐᑦ ᓴᓇᓂᐅᔪᑦ ᐅᑭᕐᓗᖕᓃᑦ ᐊᕐᑭᒃᓯᒪᓂᕐᒧᑦ ᐱᔨᑦᑎᕋᐅᑎᑦ (MC)	158	14	105	66	53	34
ᐱᔨᑦᑎᕋᐅᑎᓄᑦ ᐱᓕᕆᑎᑦᑎᓂᐅᔪᑦ (SC)	456	40	16	4	440	96
ᑲᑎᕝᕗᒋᑦ	1,140	100%	312	27%	828	73%

2012/13

ᖃᓄᐃᑦᑑᓂᖓ	ᑲᑎᕝᕗᒋᑦ		ᐃᓄᐃᑦ		ᐃᓄᐃᑦ ᐊᓯᖏᑦ	
ᖃᖓᑕᓲᑰᕐᑎᑦᑎᓂᖅ (AC)	195	16%	81	42%	114	58%
ᑎᑎᕋᐅᔭᕐᓂᖅ/ᓴᓇᔭᕆᐊᓕᓕᕆᓂᖅ (AE)	47	4	-	-	47	100
ᓴᓇᓂᖅ (CON)	56	5	34	61	22	39
ᖃᐅᔨᒋᐊᕐᓂᕐᒥᑦ ᐱᔨᑦᑎᕋᐅᑎᑦ (CS)	193	16	15	8	178	92
ᒥᑭᑦᑐᑦ ᓴᓇᓂᐅᔪᑦ ᐅᑭᕐᓗᖕᓃᑦ ᐊᕐᑭᒃᓯᒪᓂᕐᒧᑦ ᐱᔨᑦᑎᕋᐅᑎᑦ (MC)	112	9	64	57	48	43
ᐱᔨᑦᑎᕋᐅᑎᓄᑦ ᐱᓕᕆᑎᑦᑎᓂᐅᔪᑦ (SC)	611	50	38	6	573	94
ᑲᑎᕝᕗᒋᑦ	1,214	100%	232	19%	982	81%

ᐊᕐᕌᒍᒥ 2013/14, ᑕᑯᓯᒪᔪᒍᑦ ᐊᖏᓂᖏᑦᑎᒍᑦ ᐊᖏᒡᓕᕝᕙᓪᓕᖅᓯᒪᔪᒥ ᐆᒃᑐᕈᑎᐅᓯᒪᔪᓂ ᐃᓄᐃᑦ ᓇᒥᓂᖏᓐᓂᑦ. ᐅᓇ ᐊᖏᒡᓕᒋᐊᕐᓂᖅ 34% (ᐅᕙᖓ 232-ᒥ 312-ᒧ ᐆᒃᑐᕈᑎᐅᔪᑦ) ᓇᓗᓇᖏᓪᓕᓇᒃᐳᑦ. 2012/13-ᒥ ᑕᑯᓚᐅᕐᐳᒍ 36%-ᒥ ᒥᒃᓕᒋᐊᕐᓯᒪᔪᒥ ᐃᓄᐃᑦ ᓇᒥᓂᖏᓐᓂ.

2012/13-ᒥ 2014/15-ᒧ ᑕᑯᓯᒪᔪᒍ ᑕᒪᐃᓐᓂ ᒥᒃᓕᒋᐊᕐᓯᒪᔪᓂ ᐆᒃᑐᕈᑎᐅᓯᒪᔪᓂ ᐃᓄᐃᑦ ᓇᒥᓂᖏᓐᓂᑦ ᐃᒪᓐ 45% ᐊᒻᒪ ᐊᖏᒡᓕᒋᐊᕐᓂᕐᒥᑦ ᐃᓄᐃᑦ ᓇᒥᓂᖏᑕᖏᓐᓂ ᐃᒪᓐ 9%. 2012/13 ᓯᕗᓂᐊᓂ ᑕᑯᓚᐅᕐᐳᒍ ᐊᕐᕌᒍ ᑎᓴᒪᓂ ᐊᖏᒡᓕᒋᐊᕐᓯᒪᔪᓂ ᐃᓄᐃᑦ ᓇᒥᓂᖅ ᐃᓚᐅᑲᑕᖕᓂᖏᑦᑎᒍᑦ.

ᐊᖏᓂᖏ ᐆᒃᑐᕈᑎᒋᔭᐅᔪᑦ ᐃᓄᐃᑦ ᓇᒥᓂᖏᑕᖏᓐᓂ ᐱᕈᖅᐸᓕᓚᐅᕐᑐᑦ 2007/08-ᒥ 2012/13-ᒧ. 2013/14-ᒥ ᒥᒃᓕᒋᐊᕐᓯᒪᔪᒥ ᑕᑯᐳᒍ (16%) ᓯᕗᓪᓕᖅᐸᒥ ᐊᕐᕌᒍ 7-ᓂ. 2013/14-ᒥ 2014/15-ᒥ ᑕᑯᓯᒪᔪᒍᑦ 29%-ᒥ ᐱᕈᖅᐸᓪᓕᓂᐅᔪᒥᑦ.

2008/09-ᒥ 2010/11-ᒧ, ᐊᕐᕌᒍ ᐱᖓᓱ ᐊᐅᓚᓂᐅᔪᑦ ᓴᕿᑎᑦᑎᓯᒪᔪᑦ ᒫᓂ 75% ᐆᒃᑐᕈᑎᐅᓯᒪᔪᓂ ᐱᔭᐅᔪᓂ ᐃᓄᐃᑦ ᓇᒥᓂᖏᑕᖏᓐᓂᑦ ᐊᒻᒪ 25% ᐃᓄᐃᑦ ᓇᒥᓂ ᖃᖅᓱᑎᒃ. 2012/13-ᒥ ᑕᑯᓯᒪᔪᒍ ᐊᓯᖓᕐᓯᒪᔪᓂᑦ ᒪᑯᐊ ᐃᓄᐃᑦ ᓇᒥᓂᖏᑦᑕ ᐆᒃᑐᕈᑎᒋᔭᖏ 19%-ᖓᓚᐅᕐᐳᑦ. 2013/14-ᒥ ᐊᒻᒪ 2014/15-ᒥ, ᐊᖏᓂᖏᑦᑎᒍᑦ ᐃᓄᐃᑦ ᓇᒥᓂᖏᑦ ᖁᕝᕙᐊᒃᑲᓐᓂᖅᐳᖅ.

6. ᐃᓄᖕᓂᑦ ᓴᓇᑎᑦᑎᓂᖅ

**ᐅᓄ ᐊᑖᓃᑦᑐᖅ ᓇᓗᓇᐃᒃᑯᑎ *"ᓄᓇᕗᑦ ᒐᕙᒪᖕᒐᑦ ᖃᐅᔨᓴᕐᓂᖕᒐ ᐃᓄᐃᑦ ᓴᓇᑎᑕᐅᓂᖏᓐᓂᑦ - ᒥᑭᑦᑐᓂᑦ ᓴᓇᓂᐅᔪᖅ ᐅᕙᓘᓐᓃᑦ ᓱᕋᒃᓯᒪᔪᓕᕆᓂᕐᒧᑦ"* ᓇᐃᓈᖅᓯᒪᔪᒃᑯᑦ ᐅᓂᒃᑳᖅᑐᖅ ᐃᓚᐅᓂᖏᓐᓂᑦ ᐃᓄᐃᑦ ᓴᓇᑎᑕᐅᔪᓂᑦ ᓴᓇᓂᕐᒧᑦ ᐊᒻᒪ ᓱᕋᒃᓯᒪᔪᓕᕆᓂᕐᒧᑦ ᐱᓕᕆᑦᑎᓂᐅᔪᓂᑦ $100,000 ᐊᑖᓂᑦ. ᑖᓐᓇ ᐱᓕᕆᑦᑎᓂᐅᑉ ᖃᓄᐃᑦᑑᓂᖕᒐ ᑕᐃᔭᐅᕙᓐᓂᖅᓴᐅᖕᒥᔪᖅ ᐆᒥᑭᑦᑐᑦ ᐱᓕᕆᐊᒃᓴᑦ ᐅᕙᓘᓐᓃᑦ ᐆᐊᐅᓚᑦᑎᓂᖅ ᐊᒻᒪ ᓱᕋᒃᓯᒪᔪᓕᕆᓂᕐᒧᑦ ᐱᓕᕆᑦᑎᓂᐅᔪᓂᑦ.

	2014/15			2013/14			2012/13		
	ᕿᑎᐊᖅ ᐱᔭᕇᓕᒃ	ᕿᑎᐊᖅ ᐊᑭᑦᑐᕋᐅᑎ	ᕿᑎᐊᖅ ᐱᔭᐅᔪᖅ	ᕿᑎᐊᖅ ᐱᔭᕇᓕᒃ	ᕿᑎᐊᖅ ᐊᑭᑦᑐᕋᐅᑎ	ᕿᑎᐊᖅ ᐱᔭᐅᔪᖅ	ᕿᑎᐊᖅ ᐱᔭᕇᓕᒃ	ᕿᑎᐊᖅ ᐊᑭᑦᑐᕋᐅᑎ	ᕿᑎᐊᖅ ᐱᔭᐅᔪᖅ
ᓄᓇᕗᓕᒫᒥ	36%	46%	39%	45%	55%	56%	46%	60%	62%
ᕿᑭᖅᑖᓗᒃ	25	31	33	25	31	33	25	38	42
ᕿᑎᕐᒥᐅᑦ	30	47	47	22	28	23	33	42	44
ᑭᕙᓪᓕᖅ	43	55	42	59	72	73	55	69	71

ᐊᑭᒋᑎᑕᐅᔪᑦ ᒥᑭᑦᑐᓄᑦ ᓴᓇᓂᓄ ᓄᓇᕗᓕᒫᒥ ᐊᕐᕌᒍᓕᖅᑐᓂᑦ ᐱᖓᓱᓂ ᓇᓗᓇᐃᕐᓯᓯᒪᔾᖅ ᐱᓕᕆᐊᖃᖅᑐᑦ ᐃᒪᓐᓇᐅᓂᕐᓴᐅᖃᑦᑕᕐᓂᕐᖏᓐᓂ ᐊᓂᒍᕐᓯᓂᕐᓴᐅᔪᓐᓇᕐᑐᑦ ᒥᑭᓛᒃᑯ ᐱᔭᐅᔭᕆᐊᓕᖕᓂ, ᑕᒪᐃᓐᓂ ᐊᑭᑦᑐᕋᐅᑎᓂᒃᑯ, ᐊᒻᒪ ᐱᓕᕆᑎᑕᐅᓂᖏᑦᑎᒍᑦ.

ᐅᓄ ᐊᑖᓃᑦᑐᖅ ᓇᓗᓇᐃᒃᑯᑎ *"ᓄᓇᕗᑦ ᒐᕙᒪᖕᒐᑦ ᖃᐅᔨᓴᕐᓂᖕᒐ ᐃᓄᐃᑦ ᓴᓇᑎᑕᐅᓂᖏᓐᓂᑦ - ᐊᖏᔪᓂ ᓴᓇᓂᐅᔪᓄᑦ"* **ᓇᐃᓈᖅᓯᒪᔪᒃᑯᑦ ᐅᓂᒃᑳᖅᑐᖅ ᐃᓚᐅᓂᖏᓐᓂᑦ ᐃᓄᐃᑦ ᓴᓇᑎᑕᐅᔪᓂᑦ ᓴᓇᓂᕐᒧᑦ ᐱᓕᕆᑦᑎᓂᐅᔪᓄᑦ ᐅᖓᑖᓃᑦᑐᓂ $100,000. ᑖᓐᓇ ᐱᓕᕆᑦᑎᓂᐅᑉ ᖃᓄᐃᑦᑑᓂᖕᒐ ᑕᐃᔭᐅᕙᓐᓂᖅᓴᐅᖕᒥᔪᖅ 'ᐊᖏᔪᑦ ᐱᓕᕆᐊᒃᓴᑦ' ᐅᕙᓘᓐᓃᑦ 'ᑮᓇᐅᔭᖅᑐᔪᑦ ᐱᓕᕆᐊᒃᓴᑦ' ᐱᓕᕆᑦᑎᓂᐅᔪᓂᑦ.**

	2014/15			2013/14			2012/13		
	ᕿᑎᐊᖅ ᐱᔭᕇᓕᒃ	ᕿᑎᐊᖅ ᐊᑭᑦᑐᕋᐅᑎ	ᕿᑎᐊᖅ ᐱᔭᐅᔪᖅ	ᕿᑎᐊᖅ ᐱᔭᕇᓕᒃ	ᕿᑎᐊᖅ ᐊᑭᑦᑐᕋᐅᑎ	ᕿᑎᐊᖅ ᐱᔭᐅᔪᖅ	ᕿᑎᐊᖅ ᐱᔭᕇᓕᒃ	ᕿᑎᐊᖅ ᐊᑭᑦᑐᕋᐅᑎ	ᕿᑎᐊᖅ ᐱᔭᐅᔪᖅ
ᓄᓇᕗᓕᒫᒥ	23%	23%	28%	30%	33%	34%	35%	38%	39%
ᕿᑭᖅᑖᓗᒃ	10	10	18	28	26	32	20	22	24
ᕿᑎᕐᒥᐅᑦ	27	23	37	30	49	41	33	34	34
ᑭᕙᓪᓕᖅ	30	30	30	33	38	36	44	49	51

ᐊᖏᔪᓄᑦ ᐃᓕᕆᐊᒃᓴᓄᑦ ᐊᑐᕐᑕᐅᓂᖅᓴᐅᕙᒃᑐᑎᒍᑦ ᐊᑭᓕᐅᑎᐅᔪᖅ ᐊᔾᔨᒌᑲᑕᖏᑦᑐᑦ ᐊᕐᕋᒍᓂ ᐱᖓᓱᓂ. ᐊᑐᕐᑕᐅᓂᖅᓴᐅᕙᒃᑐᑎᒍᑦ ᐳᓴᕐᑎ ᓄᓇᕗᑦ ᓇᒥᓂᖏᓐᓄ ᐱᓕᕆᑦᑎᓂᐅᔪᑦ ᐊᒻᒪᑦᑕᐅᖅ ᐊᔾᔨᒌᑲᑕᖏᑦᑐᑦ.

ᐊᕐᕋᒍᓄᑦ 2012/13 ᐊᒻᒪ 2013/14 ᐱᓕᕆᔨᐅᕙᒃᑐᑦ ᐱᓕᕆᑦᑎᔾᔪᑎᓂᑦ ᐃᒪᓐᓇᐅᒃᒍᔪᑦ ᐊᑭᑭᓛᓇᓴᐅᔪᓂᑦ ᐅᖓᑖᒍᖅᑎᑦᑎᔪᓐᓇᖅᓄᑎᒃ, ᑕᒪᐃᓐᓂ ᐊᑭᒃᑐᕋᐅᑎᒍᑎᒋᔭᖏᑦᑎᒍᑦ ᐊᒻᒪ ᐱᓕᕆᐊᖃᖅᓂᕐᒧᑦ. ᐅᓇ ᑕᐃᒪᐃᑉᐸᓪᓕᐊᓂᐅᔪᖅ ᑕᐃᒪᐃᒃᑭᕗᖅ 2014/15-ᒧᑦ ᑭᓯᐊᓂ ᕿᕙᓪᓕᕐᒧᑦ ᐅᓂᒃᑲᐅᓯᖏᑦᑎᒍᑦ ᐳᓴᕐᑎᑎᒍᑦ ᒪᓕᒃᑕᐅᓴᐊᓕᖕᓂᑦ, ᐊᑭᑦᑐᕋᐅᑎᖃᑦᑕᖅᐳᑦ ᒪᓕᒃᓯᒪᓪᓗᑎᒃ ᓇᓕᒧᑏᖅᑐᑎᒃᑯᑦ.

ᑕᒪᐃᓐᓂ ᒥᑭᑦᑐᑦ ᓴᓇᓴᐊᓕᖕᓄᑦ ᐊᒻᒪ ᐊᖏᔪᑦ ᓴᓇᓴᐊᓕᖕᓄᑦ, ᓇᒥᓂᖅᑐᑦ ᖁᑦᑎᖕᓂᕐᓴᓂ ᐊᑭᑦᑐᕋᐅᑎᒍᑎᖅᑕᖅᑕᖅᓯᒪᔪᑦ ᐱᔭᐅᔪᒪᓯᒪᔪᓂᑦ.

ᐊᑖᓂ ᓇᓗᓇᐃᒃᑯᑎ ᓇᐃᓈᕐᓯᒪᔪᒃᑯᑦ *ᐃᓚᒍᑎᒃᓴᑦᓛᓇᑦ ᐊᑭᓕᖅᑕᐅᓂᖏᓐᓂ ᐊᒻᒪ ᐊᑭᓕᐅᑎᐅᒃᑲᓐᓂᓇᐊᓕᖕᓂ ᖃᐅᔨᓴᖅᑕᐅᓂᒃᑯ ᐊᖏᔪᓂ ᓴᓇᓂᒃᓴᓂᒃ ᐊᒻᒪ ᒥᑭᑦᑐᓂᑦ ᓴᓇᓂᕐᓂ ᐊᒻᒪ ᓱᕋᒃᓯᒪᔪᓕᕆᓂᕐᒧᑦ ᐱᔾᑦᑎᕋᐅᑎᓄᑦ.*

	2014/15		2013/14		2012/13	
	ᐃᓚᒍᑎᒃᓴᑦ	ᐊᑭᓕᐅᑎᒃᑲᓐᓂᖅ	ᐃᓚᒍᑎᒃᓴᑦ	ᐊᑭᓕᐅᑎᒃᑲᓐᓂᖅ	ᐃᓚᒍᑎᒃᓴᑦ	ᐊᑭᓕᐅᑎᒃᑲᓐᓂᖅ
ᓄᓇᕗᓕᒫᒥᑦ	$402,810	$ 26,968	$ 330,370	$154,166	$1,158,710	$153,763
ᕿᑭᖅᑖᓗᒃ	$160,488	$ 7,376	$ 148,808	$127,443	$ 965,415	$ 57,274
ᕿᑎᕐᒥᐅᑦ	$242,322	$ 19,592	$ 52,065	-	$ 37,620	-
ᑭᕙᓪᓕᖅ	-	-	$ 129,497	$ 26,723	$ 155,675	$ 96,489

ᐃᓚᒍᑎᒃᓴᑦ ᐊᑭᓕᖅᑕᐅᖃᑦᑕᖅᑐᑦ ᐅᕙᓘᓐᓃᑦ ᐊᑭᓕᐅᑎᒃᑲᓐᓂᖅ ᐊᑭᓕᖅᑎᑕᐅᓪᓗᑎᒃ ᓇᒥᓂᖅᑐᐃᑦ ᖁᖏᐅᑎᑦᓯᒪᒍᑎ ᐅᕙᓘᓐᓃᑦ ᐃᓄᐃᑦ ᐃᖃᓇᐃᓴᕐᖃᖅᑐᓂ ᒪᓕᒃᓯᒪᖏᒃᑯᑎᒃ.

ᖁᓛᓂ ᓇᐃᓴᐅᑏ ᓴᕿᑎᑦᑎᓯᒪᔪᑦ ᐃᓚᒍᑎᒃᓴᖅᑖᓇᓴᐅᔪᓂ ᐊᒻᒪ ᐊᑭᓕᐅᑎᒃᑲᓐᓂᐅᓴᕐᓇᐊᓕᖕᓂ ᐊᑭᓕᖅᑕᐅᓯᒪᔪᓂ ᐅᕙᓘᓐᓃᑦ ᓄᐊᑕᐅᓯᒪᔪᓂ ᐊᕐᕋᒍᑕᒫᒪ. ᐊᕐᕋᒍ 2012/13-ᒥ 2014/15-ᒧᑦ ᑲᑎᓯᒪᓪᓗᑎᒃ ᐃᓚᒍᑎᒃᓴᑦ ᖁᖏᐅᑎᓯᒪᓂᖏᓐᓂᑦ ᐊᑭᓕᐅᑎᒃᑲᓐᓂᕐᓂᑦ.

7. ᓄᓇᕗᒻᒥ ᓇᒥᓂᖃᖅᑐᓂᑦ ᐃᑲᔫᑎᒃᑯᑦ ᐋᕿᒋᐊᕐᓂᐅᔪᑦ

ᐊᑖᓂ ᑎᑎᖅᑐᒐᖅ *“ᓄᓇᕗᑦ ᒐᕙᒪᒃᑯᑦ ᑐᓂᓯᖃᑦᑕᕐᓂᖏᑦ ᓄᓇᕗᒻᒥ ᓇᒥᓂᖃᖅᑐᓂ ᐊᑐᐊᒐᖅᑎᒍ ᑐᓂᔭᐅᔪᑦ ᐱᓕᕆᑎᑦᑎᓂᐅᔪᑦ - ᐊᑭᖏᑦᑎᒍᑦ”*, ᓇᐃᓈᕐᓯᒪᔪᒃᑐ ᓇᓗᓇᐃᔭᐃᓯᒪᔪᖅ ᑐᓂᓯᓂᐅᔪᑦ ᐱᓕᕆᑎᑦᑎᔾᔪᑎᓂ ᐱᔭᐅᔪᓂᑦ ᐃᓚᐅᖏᓗᑎᒃ ᐱᖑᑎᑦ ᐊᒻᒪ ᐊᑕᐅᓯᑐᐊᕐᒥ ᐱᑖᕐᕕᐅᕙᒃᑐᑦ ᐱᓕᕆᑎᑕᐅᔾᔪᑎᖏᑦ.

ᓄᓇᕗᑦ ᒐᕙᒪᖓ
ᑐᓂᓯᖃᑦᑕᕐᓂᖅ ᓄᓇᕗᒻᒥ ᓇᒥᓂᖃᖅᑐᓂ ᐃᑲᔫᑎ ᐊᑐᐊᒐᖅᑎᒍᑦ ᐱᓕᕆᑎᑦᑎᓂᐅᔪᑦ
- ᐊᑭᖏᑦᑎᒍᑦ
2014/15



• ᑎᑎᕋᓯᒪᔪᖅᑐᑦ ᖃᐅᔨᓴᕈᑕᐅᓂᑯᐃᑦ, ᓄᓇᕗᒻᒥ

ᑐᓂᓯᖃᑦᑕᕐᓂᖅ ᓄᓇᕗᒻᒥ ᓇᒥᓂᖃᖅᑐᓂ ᐃᑲᔫᑎ ᐊᑐᐊᒐᖅᑎᒍᑦ ᐱᓕᕆᑎᑦᑎᓂᐅᔪᓂᑦ - ᐊᑭᖏᑦᑎᒍᑦ

ᐱᓕᕆᑎᑦᑎᓂᐅᔪᑦ ᐃᓚᐅᖏᓗᑎᒃ ᐱᖑᑎᑦ ᐊᒻᒪ ᐊᑕᐅᓯᑐᐊᕐᒥ ᐱᑖᕐᕕᐅᕙᒃᑐᑦ	2014/15		2013/14		2012/13	
ᐃᓄᐃᑦ	$5,662,775	100%	$36,260	100%	$146,849	100%
ᑲᑎᓗᑎ	$5,662,775	100%	$36,260	100%	$146,849	100%

ᐅᓇ ᖃᐅᔨᓴᕐᓂᐅᔪᖅ ᐊᑭᖏᑦᑎᒍᑦ ᐱᓕᕆᑎᑦᑎᓂᐅᔪᑦ ᐃᓚᐅᖏᓗᑎᒃ ᐱᖑᑎᑦ ᐊᒻᒪ ᐊᑕᐅᓯᑐᐊᕐᒥ ᐱᑖᕐᕕᐅᕙᒃᑐᑦ ᑐᓂᔭᐅᓯᒪᔪᑦ ᓇᒥᓂᖃᖅᑐᓄ ᑖᒃᑯᐊᓗ ᓇᒥᓂᖃᖅᑐᐃᑦ ᓵᓚᖃᕈᓐᓇᕋᔭᓚᐅᖏᓗᑎᒃ ᐊᕿᒋᐊᕈᑎᑕᖃᖏᒃᑯᓂ ᐊᑭᑦᑐᕋᐅᑎᒍᑎᓄᑦ.

2014/15-ᒥ, ᐱᓕᕆᑎᑦᑎᓂᐅᔪᓂᑦ ᐃᓚᐅᖏᓗᑎᒃ ᐱᖑᑎᑖᕈᑏᑦ, $5,662,775 ᑲᑎᓯᒪᔪᓗᑎᒃ ᐱᓕᕆᑎᑦᑎᓂᐅᔪᑦ ᐊᑭᖏᑦᑎᒍᑦ ᐊᒃᑐᐃᓂᖃᓚᐅᖅᐳᑦ ᓄᓇᕗᒻᒥ ᓇᒥᓂᖃᖅᑐᓂᑦ ᐃᑲᔫᑎ ᐊᑐᐊᒐᕐᒧᑦ ᑐᒃᓯᕋᐅᑎᐅᔪᓄᑦ. ᐅᓇ ᓴᕿᑎᑦᑎᓯᒪᔪᖅ 11-ᓂ ᐱᓕᕆᑎᑦᑎᓂᐅᓂᑯᓂᑦ. ᑕᕝᕙᖓᑦ 11-ᓂ, 7 ᖃᖓᑕᓲᒥ ᐊᑐᖅᑐᐊᕐᓂᕐᒨᖓᓚᐅᕐᐳᑦ.

ᐅᓇ ᑐᓴᒃᓴᖅ ᒪᓕᒃᓯᒪᔪᖅ ᑕᒪᐃᓐᓂ ᐱᓕᕆᑎᑦᑎᓂᐅᔪᓂᑦ, ᐃᓚᐅᖏᓗᑎᒃ ᓂᐅᕕᒋᓇᐅᑏᑦ ᐊᒻᒪ ᐊᑕᐅᓯᑐᐊᕐᒥ ᐱᑖᕐᕕᐅᕙᒃᑐᑦ. ᓄᓇᕗᒻᒥ ᓇᒥᓂᖃᖅᑐᓂ ᐃᑲᔫᑎᓂ ᐋᕿᒋᐊᕈᑏᑦ ᐃᓚᐅᑎᑕᐅᖃᑦᑕᖅᑐᑦ ᖃᐅᔨᒐᓱᒃᓗᑎ ᐊᑭᒃᓱᕆᑦ ᐅᕝᕙᓘᓐᓂᓐ ᐱᐅᓛᖅ ᑐᒃᓯᕋᐅᓯᐊᖑᔪᑦ ᑐᓂᔭᐅᔪᓇᕐᓛᓗᒋ ᐱᓕᕆᑎᑦᑎᓂᕐᒥ. ᐱᓕᕆᑎᑦᑎᓂᐅᔪᑦ ᑐᓂᔭᐅᔪᑦ “ᒪᓕᒃᓗᑎᒃ ᓄᓇᕗᒻᒥ ᓇᒥᓂᖃᖅᑐᓂ ᐊᑐᐊᒐᕐᓂ ᐋᕿᒋᐊᕈᑎᓂᑦ” ᐱᓕᕆᑎᑦᑎᓂᐅᕗᖅ ᐊᓯᖏᓐᓄᒐᖅ ᐱᓕᕈᕝᕙᓐ ᑐᓂᔭᐅᒐᔭᖅᑐᓂᑦ, ᑭᓯᐊᓂ ᓄᓇᕗᒻᒥ ᓇᒥᓂᖃᖅᑐᓂ ᐊᑐᐊᒐᕐᓂ ᐋᕿᒋᐊᕈᑏᑦ ᐊᓯᖑᖅᑎᑦᑎᔾᔪᑎᐅᖓᑦ ᐊᑭᑭᓛᓂ ᐊᑭᑦᑐᕋᐅᑎᒍᑎᓂ, ᐅᕝᕙᓘᓐᓂᑦ ᖁᑦᑎᓛᓂ ᑐᒃᓯᕋᐅᓯᐊᕐᓂᑦ.

ᐊᕐᕌᒍᓂ 8-ᓂ ᐃᖏᕐᕋᓂᐅᔪᑦ ᖃᐅᔨᓴᕐᓂᒃᑯ ᓇᓗᓇᐃᕐᓯᒐᔭᖅᑐᖅ ᐃᓄᐃᑦ ᓇᒥᓂᖏ ᑐᓂᔭᐅᓂᖅᓴᐅᖃᑦᑕᕐᓂᖏᓐᓂᑦ ᐊᖏᓂᖅᓴᓂ ᐱᓕᕆᑎᑦᑎᓂᐅᔪᓂ ᐅᑯᓇᖕᒐᐅᖓᓂ ᓄᓇᕗᑦ ᓇᒥᓂᖏᓐᓂ. ᓄᓇᕗᑦ ᓇᒥᓂᖏᑦ ᐊᑎᓕᐅᖅᑕᐅᓯᒪᖏᔪᑦ ᐃᓄᐃᑦ ᓇᒥᓂᖏᑦᑎᑐᑦ ᑐᓂᔭᐅᓂᖅᓴᐅᖃᑦᑕᖅᐳᑦ ᐊᖏᓂᖅᓴᓂᑦ ᐋᕿᒋᐊᕈᑎᒃᓴᓕᖕᓂᑦ.

ᐊᑎᓕᐅᖅᑕᐅᓯᒪᖏᑦᑐᑦ (ᐊᓯᖏᑦ) ᓇᒥᓂᓇᔭᐅᔪᑦ ᓄᓇᕗᒻᒥ ᓇᒥᓂᖃᖅᑐᓂ ᐃᑲᔫᑎᑎᒍᑦ ᐊᑭᖏ ᐋᕿᒋᐊᖅᑕᐅᔪᓐᓇᒥᔪᑦ ᐃᓄᐃᑦ ᐊᒻᒪ ᓄᓇᕗᑦ ᓇᒥᓂᖏ ᐃᓚᐅᑎᑕᐅᓯᒪᒍᑎ ᐊᑭᑦᑐᕋᐅᑎᒍᑎᖏᓐᓂ ᐊᑐᕐᓗᑎᒃ ᓇᓗᓇᐃᖅᑕᐅᓯᒪᔪᓂ ᐃᓄᐃᑦ, ᓄᓇᕗᑦ ᐊᒻᒪ ᓄᓇᓕᖕᓂ ᐱᓕᕋᖃᖅᐸᒃᑐᓂᑦ ᐊᒻᒪ ᐱᖑᑎᖃᖅᑎᐅᔪᓂᑦ, ᐊᒻᒪᓗ ᐃᓄᖕᓂ ᐊᒻᒪ ᓄᓇᕗᒻᒥᐅᓂ ᐃᖃᓇᐃᔭᖅᑎᑦᑎᓂᐊᕈᑎᒃ.

ᐅᓄᓂᖏᑦ ᐱᓕᕆᑎᑦᑎᓂᐅᔪᑦ ᑐᓂᔭᐅᓯᒪᔪᑦ ᐱᔾᔪᑎᒋᓪᓗᒍ ᐅᓇ ᓄᓇᕗᒻᒥ ᓇᒥᓂᖃᖅᑐᓂ ᐃᑲᔫᑎ ᕿᒋᐊᕈᑎ ᓱᓕ ᐊᑦᑎᒃᑐᒥᑉᐳᑦ. ᑭᓯᐊᓂᓕ, ᑕᒪᓐᓇ ᐅᖃᐅᓯᖃᖏᒻᒪᑦ ᐱᖑᑎᑖᕈᑎᓄᑦ ᐱᓕᕆᑎᑦᑎᓂᐅᔪᓂᑦ, ᑖᒃᑯᐊᓗ ᐃᓄᐃᑦ ᓇᒥᓂᖏᓐᓄᑦ ᓵᓚᒃᓴᕈᑕᐅᓂᖅᓴᐅᕙᒃᓗᑎᒃ.

ᑕᒪᒃᑮᓯᒪᓂᖅᓴᒥ ᖃᐅᔨᓴᕈᑎᐅᔪᓂᑦ ᐱᓕᕆᑎᑦᑎᔾᔪᑎᓂ ᑐᓂᓯᓂᖅᒧ ᒪᓕᒃᓯᒪᔪᓂ ᓄᓇᕗᒻᒥ ᓇᒥᓂᖃᖅᑐᓂ ᐃᑲᔫᑎ ᐊᑐᐊᒐᖅᓂ, ᐅᓇ ᑕᑯᒋᐊᕐᓗᒍ “ᑕᒪᐃᓐᓂ ᕿᒥᕐᕈᓂᖅ” ᐱᒋᐊᕐᕕᖓᓂ ᐆᒪ ᐅᓂᒃᑳᓕᐊᖑᔫᑉ.

ᖃᐅᔨᒪᒋᑦᑎ: ᐱᒋᐊᖅᓱᓂ ᒪᐃ 2006, ᓄᓇᕗᒻᒥ ᓇᒥᓂᖃᖅᑐᓂ ᐃᒃᓱᑎ ᐊᑐᐊᒐᖅ ᐱᕕᖃᖅᑎᑦᑎᕗᖅ ᐊᓯᖏᑦ ᓇᒥᓂᖏᖕᓂ ᐊᑭᑦᑐᕋᐅᑎᔪᓂ ᐱᔪᖕᓇᖅᑎᑕᐅᑦᓗᑎ ᓄᓇᓕᖕᓂ ᐊᕿᒋᐊᕈᑎᓂ ᓄᓇᓕᖕᓂ ᐊᑭᑦᑐᕋᐅᑎᔪᖃᖏᒃᑯᓂ ᐅᕝᕙᓘᓐᓂᑦ ᑭᐅᔪᖃᖏᒃᑯᓂ ᐱᓕᕆᑦᑎᔾᔪᑎᒃᓴᒧᑦ. ᐊᑭᑦᑐᕋᐅᑎᔪᖅ ᓄᓇᓕᖕᓂᖕᒐᕆᖃᖏᑦᑐᖅ ᐱᕐᑯᑎᑦ, ᐱᔨᑦᑎᕋᐅᑎᑦᓗ ᐅᕝᕙᓘᓐᓂ ᓴᓇᓂᐅᔪᑦ ᐱᔭᐅᔭᕆᐊᓕᖕᓂ, ᑭᓯᐊᓂ ᓄᓇᕗᒻᒥ ᓇᒥᓂᖃᖅᑐᓂᒃ ᐅᕝᕙᓘᓐᓂ ᓄᓇᕗᑦ ᑐᙵᕕᒃᑯᓐᓄ ᓴᓗᓴᐃᑦᑕᐅᓯᒪᔭᕆᐊᖃᖅᑐᑦ ᐊᒻᒪᓗ ᓄᓇᕗᒻᒥᐅᑕᓴᐅᓗᑎᒃ ᑖᓐᓇ ᐊᕿᒋᐊᕈᑎ ᐊᑐᖅᑕᐅᓂᐊᕈᒪᒍᓂ. ᑕᑯᒋᐊᕐᓗᒍ ᓄᓇᕗᒻᒥ ᓇᒥᓂᖃᖅᑐᓂ ᐃᒃᓱᑎ ᐊᑐᐊᒐᖅ ᐃᓚᖓ 11.1 (g).

8. ᐊᕐᕌᒍ ᖃᖏᖅᑐᒧᑦ ᐊᔾᔨᒌᖕᓂᖏᓐᓂᖏᑦ ᖃᐅᔨᓴᕐᓂᖅ

ᐊᑖᓂ ᑎᑎᖅᑐᒐᖅ *“ᓄᓇᕗᑦ ᒐᕙᒪᒃᑯ ᐊᔾᔨᒌᖕᓂᖏᓐᓂᑦ ᖃᐅᔨᓴᕐᓂᖕᒐ ᐊᕐᕌᓂᐅᓚᐅᕐᑐᒥᑦ ᐱᓕᕆᑦᑎᓂᐅᔪᑦ ᐊᑭᖏᑦᑎᒍᑦ”* ᓇᐅᓈᕐᓯᒪᔪᒃᑯ ᑕᒪᑐᒪᓂ ᐊᕐᕌᒍᒥ ᖃᓄᖅ ᐊᔾᔨᒌᖏᓐᓂᖃᕆᐊᒃᓴᖏᓐᓂ ᐊᕐᕌᓂᐅᓚᐅᕐᑐᒥᑦ ᐊᑭᖏᑦᑎᒍᑦ (ᑕᐅᓴᖏᓐᓂᑦ).

ᓄᓇᕗᑦ ᒐᕙᖔ
ᐊᔾᔨᒌᖏᓐᓂᖏᓐᓂᑦ ᖃᐅᔨᓴᕐᓂ ᐊᕐᕌᓂᐅᓚᐅᕐᑐᒥ ᐱᓕᕆᑦᑎᓂᐅ ᐊᑭᖔᒍᑦ
2014/15

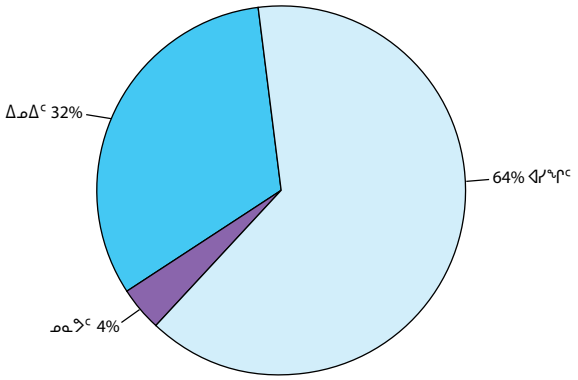

	2014/15		2013/14	
ᐃᓄᐃᑦ	$ 92,682	32%	$140,119	40%
ᓄᓇᕗᑦ	11,487	4	36,187	10
ᐊᓯᖏᑦ	184,775	64	175,683	50
ᑲᑎᕝᕕᑎᒃ	$288,944	100%	$351,989	100%

ᐊᑭᖏᑦᑎᒍᑦ ᑕᒪᐃᓐᓂ ᐱᓕᕆᑦᑎᓂᐅᔪᑦ ᒥᒃᓵᒋᐊᕐᕌᔪᓚᐅᕐᐳᑦ ᒥᑭᓐᓂᔅᓴᒥ 18% ᐊᕐᕌᒍᒧ 2014/15.

ᐊᑭᖏᑦᑎᒍᑦ ᐱᓕᕆᑦᑎᓂᐅᔪᑦ ᐃᓄᐃᑦ ᓇᒥᓂᖏᓐ ᒥᒃᓵᒋᐊᖅᐳᑦ 34%-ᒥ

ᐊᑭᖏᑦᑎᒍᑦ ᐱᓕᕆᑦᑎᓂᐅᔪᑦ ᓄᓇᕗᑦ ᓇᒥᓂᖏᓐ ᐊᖏᓕᒋᐊᖅᐳᑦ 68%-ᒥ; ᐊᒻᒪ

ᐊᑭᖏᑦᑎᒍᑦ ᐱᓕᕆᑦᑎᓂᐅᔪᑦ ᐊᓯᖏᑦ ᓇᒥᓂᖏᓐ ᒥᒃᓵᒋᐊᖅᐳᑦ 5%-ᒥ.

ᖃᐅᔨᒪᔭᕆᐊᖃᖅᑐᓯ ᐅᑯᐊ ᐃᓄᐃᑦ ᐊᒻᒪ ᓄᓇᕗᑦ ᓇᒥᓂᖏ ᓇᓗᓇᐃᖃᑦᑕᕆᐊᖃᕐᓂᖏᓐᓂ ᐊᕐᕌᒍᑕᒦᓐ. ᓇᓗᓇᐃᒃᑯᓐᓂᖏᒃᑯᔅᓯ ᐊᕐᕌᒍᒥ ᓇᓕᐊᓐᓂᑐᐃᓐᓇ ᐊᓯᐅᔨᑐᐃᓐᓇᕆᐊᖃᕐᔅᓯ ᖃᓄᐃᑦᑑᓂᔅᓯᓐ ᐊᒻᒪ ᐋᖅᑭᕆᐊᕈᑎᓂ ᐊᑐᖅᑎᑕᐅᔪᓐᓂᕐᓗᓯ. ᓄᓇᕗᒻᒥ ᓇᒥᓂᖃᖅᑐᓂ ᐃᑲᔫᑎ ᐊᒻᒪ ᐃᓄᐃᑦ ᓇᒥᓂᖏ ᓇᓗᓇᐃᕐᑕᐅᓯᒪᔪ ᖃᐅᑕᒫᓐ ᐋᖅᑭᕆᐊᖅᑕᐅᖃᑦᑕᕐᒪᑕ, ᐊᒻᒪ ᐱᓕᕆᔨᐅᔪᖅ ᓇᓗᓇᐃᖅᑕᐅᕙᓪᓗᑎᒃ ᐱᒡᒍᔭᐅᑎᓂᐅᑉ ᐃᓱᐊᓂᑦ (ᐅᕝᕙᓘᓐᓂ ᐱᓕᕆᑦᑎᓂᖅ ᑐᓂᔭᐅᒍᓂ ᐊᑕᐅᓯᑐᐊᕐᒥ ᐱᑖᕐᕕᓕᕆᓂᒃᑯᑦ). ᐅᓇ ᐃᓚᒋᔭᐅᒻᒪᕆᔭᖅ ᑐᓂᔭᐅᕙᒃᑐᓄᑦ ᐃᓄᐃᑦ ᐊᒻᒪ ᓄᓇᕗᑦ ᓇᒥᓂᖏᑦᑕ ᐊᓯᖏᒍᖅᐸᓪᓕᐊᕙᖕᓂᖏᓐᓄᑦ ᐊᕐᕌᒍᑕᒦᓐ.

ᐊᑖᓂ ᑎᑎᖅᑐᒐᖅ "ᓄᓇᕗᑦ ᒐᕙᒪᒃᑯ ᐊᔾᔨᒌᖕᓂᖏᓐᓂᑦ ᖃᐅᔨᓴᕐᓂᖕᒐ ᐊᕐᕌᓂᐅᓚᐅᕐᑐᒥᑦ ᐱᓕᕆᑦᑎᓂᐅᔪᑦ ᐊᖏᓂᖏᑦᑎᒍᑦ" ᓇᐅᓈᕐᓯᒪᔪᒃᑯ ᑕᒪᑐᒪᓂ ᐊᕐᕌᒍᒥ ᖃᓄᖅ ᐊᔾᔨᒋᖏᓐᓂᖃᕆᐊᒃᓴᖏᓐᓂ ᐊᕐᕌᓂᐅᓚᐅᕐᑐᒥᑦ ᐊᖏᓂᖏᑦᑎᒍᑦ.

ᓄᓇᕗᑦ ᒐᕙᖕᒐ
ᐊᔾᔨᒌᖏᓐᓂᖏᓐᓂᑦ ᖃᐅᔨᓴᕐᓂ ᐊᕐᕌᓂᐅᓚᐅᕐᑐᒥ ᐱᓕᕆᑦᑎᓂᐅ ᐊᖏᓂᖕᒐᑦᑎᒍᑦ
2014/15

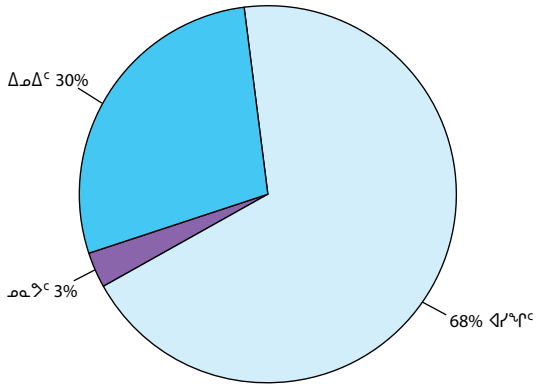

	2014/15		2013/14	
ᐃᓄᐃᑦ	567	30%	563	29%
ᓄᓇᕗᑦ	65	3	58	3
ᐊᓯᖏᑦ	1,370	68	1,288	67
ᑲᑎᕝᕕᑎᒃ	2,002	101%	1,909	99%

ᑲᑎᓕᕆᔨᕝᕕᑎᒃ ᐊᖏᓂᖏᑦᑎᒍᑦ ᐱᓕᕆᑦᑎᓂᐅᔪᑦ ᐊᖏᒡᓕᒋᐊᕐᕉᑦ 4.9%-ᒥ 2014/15-ᒥ.

ᐊᖏᓂᖏᑦᑎᒍᑦ ᐱᓕᕆᑦᑎᓂᐅᔪᑦ ᐃᓄᐃᑦ ᓇᒥᓂᖏᓐᓄᑦ ᐊᖏᒡᓕᒋᐊᖅᐳᖅ 1%-ᒥ.

ᐊᖏᓂᖏᑦᑎᒍᑦ ᐱᓕᕆᑦᑎᓂᐅᔪᑦ ᓄᓇᕗᑦ ᓇᒥᓂᖏᓐᓄᑦ ᐊᖏᒡᓕᒋᐊᖅᐳᖅ 12%-ᒥ;

ᐊᖏᓂᖏᑦᑎᒍᑦ ᐱᓕᕆᑦᑎᓂᐅᔪᑦ ᐊᓯᖏᑦ ᓇᒥᓂᖏᓐᓄᑦ ᐊᖏᒡᓕᒋᐊᖅᐳᑦ 6%-ᒥ.

ᐃᓚᒍᑎ A

ᑕᐃᒍᓲᑦ ᐊᒻᒪ ᐅᖃᐅᓲᑦ ᑐᑭᖏᑦ ᐊᒻᒪ ᓇᐃᓈᕐᓯᒪᔾᔪᑎᑦ ᑐᑭᖏᑦ ᑕᐃᒍᓲᑦ ᐊᒻᒪ ᓇᐃᓪᓕᑎᖅᓯᒪᔪᑦ

ᑕᐃᒍᓲᑦ

“ᐱᓕᕆᑎᑦᑎᔾᔪᑎᑦ”: ᐅᖃᐅᓯᖃᖅᑐᖅ ᖃᓄᖅ ᐱᓕᕆᑎᑦᑎᓂᐅᔪᖅ ᑐᓂᔭᐅᕙᖕᒐᖔᑕ. ᐱᓗᐊᖅᑐᓂᑦ ᐱᖓᓲᔪᑦ ᐊᑐᖅᑕᐅᕙᒃᑐᑦ ᑐᓂᓯᓂᕐᒥᑦ ᐱᓕᕆᑎᑦᓯᓂᐅᔪᓂᑦ ᓄᓇᕗᑦ ᒐᕙᒪᖔᓂᑦ; ᐱᔪᒪᓂᒃᑯᑦ ᐊᑭᒃᑐᕋᐅᑎᓂᑦ, ᐱᔪᒪᓂᒃᑯᑦ ᑐᒃᓯᕋᐅᑎᓂᑦ ᐊᒻᒪ ᐊᑕᐅᓯᑐᐊᕐᒧᑦ ᑐᓂᓯᓂᒃᑯᑦ. ᑐᓂᓯᓂᐅᕙᖕᒥᔪᖅ ᐱᓕᕆᑎᑦᓯᓂᐅᔪᒥᑦ ᐊᐃᕙᖃᑎᒌᖕᓂᒃᑯᑦ, ᑭᓯᐊᓂᑦ, ᑭᓯᒥᑦ ᒥᓂᔅᑕᐅᔪᑦ ᑐᓂᓯᔪᖕᓇᖅᑐᑦ ᐅᕙᓘᓐᓂᑦ ᐊᖏᑭᖕᓇᖅᑐᑦ ᐊᑭᑦᑐᕋᐅᑎᑎᑦᓯᖏᓪᓗᑎᑦ ᐊᑭᑦᑐᕋᐅᑎᑎᑦᓯᓂᖅ ᐊᑐᐃᓐᓇᐅᔪᖕᓇᖅᑎᓪᓗᒍ.

“ᐱᖑᑎᑦ”: ᑐᑭᓕᒃ ᐱᓕᕆᑎᑦᓯᓂᐅᔪᑦ ᓂᐅᕕᕐᓂᕐᒧᑦ ᐱᖑᑎᓂᑦ ᐅᕙᓘᓐᓂᑦ “ᓂᐅᕕᕐᓂᕐᒧᑦ”. ᐱᖑᑎᑖᕐᓂᕐᒧᑦ ᐱᓕᕆᑎᑦᑎᓂᐅᔪᑦ ᑐᓂᔭᐅᓗᐊᖅᐸᒃᑐᑦ ᓄᓇᓕᓐᓂᑦ ᒐᕙᒪᒃᑯᓐᓂᓪᓗ ᐱᔭᑦᓯᕋᖅᑎᒃᑯᑦ ᓂᐅᕕᕐᓂᓕᕆᔨᒃᑯᓐᓂᑦ ᑭᒡᒐᖅᑐᐃᓪᓗᑎᑦ ᓄᓇᕗᑦ ᒐᕙᒪᖔᑦᑕ ᐱᓕᕆᐊᖏᓐᓂᑦ.

“ᐃᓄᐃᑦ” ᐅᕝᕙᓘᓐᓂᑦ “ᐃᓄᐃᑦ ᓇᖕᒥᓂᕆᔭᖏᑦ”: ᑐᑭᓕᒃ ᓇᖕᒥᓂᕆᔭᐅᔪᖅ 51%-ᖕᒐ ᓇᖕᒥᓂᕆᔭᐅᔪᖅ ᐃᓄᖕᒧᑦ ᐊᒻᒪ ᐃᓚᒋᔭᐅᔪᖅ ᓄᓇᕗᑦ ᑐᙵᕕᒃᑯᑦ ᐃᓄᐃᑦ ᓇᖕᒥᓂᕆᔭᖏᑦ ᑎᑎᕋᖅᓯᒪᓂᖏᓐᓂᑦ ᐱᓕᕆᑎᑦᓯᓂᐅᔪᖅ ᑐᓂᔭᐅᑎᓪᓗᓂ.

“ᐊᖏᔪᑦ ᐱᓕᕆᑎᑦᓯᓂᐅᔪᑦ”: ᐱᖑᑎᑖᕐᓂᕐᒧᑦ ᐱᓕᕆᑎᑦᑎᓂᐅᔪᑦ ᐊᑭᖃᖅᑐᑦ $5,000-ᓂᑦ ᐊᒻᒪ ᐅᖓᑖᓂᑦ, ᐊᒻᒪ ᑕᒪᐃᓐᓂᑦ ᐊᓯᖏᑦ ᐱᓕᕆᑎᑦᓯᓂᐅᔪᑦ ᖃᓄᐃᑦᑑᓂᖏᑦ ᐊᑭᖃᖅᑐᑦ $25,000-ᓂᑦ ᐊᒻᒪ ᐅᖓᑖᓂᑦ.

“ᓄᓇᓕᖕᒥᐅ”: ᑐᑭᓕᒃ ᐃᓄᐃᑦ ᓇᖕᒥᓂᕆᔭᖕᒐᑦ ᐅᕝᕙᓘᓐᓂᑦ ᓄᓇᕗᒥᐅᑦ ᓇᖕᒥᓂᕆᔭᖕᒐᑦ ᓇᖕᒥᓂᖕᒐ ᓄᓇᓕᖕᒦᒃᑯᓂᑦ ᑕᐃᑲᓂ ᐱᓕᕆᐊᖃᖅ ᐅᕝᕙᓘᓐᓂᑦ ᐱᖑᑎᑖᕐᓂᖅ ᐱᔭᕆᐊᖃᖅᑐᒥᑦ.

“ᓄᓇᕗᑦ”: ᑐᑭᓕᒃ ᓇᖕᒥᓂᕆᔭᐅᔪᖅ ᓄᓇᕗᒻᒥᑦᑐᖅ ᐊᒻᒪ 51%-ᖕᒐ ᓇᖕᒥᓂᕆᔭᐅᓪᓗᓂ ᓄᓇᕗᒻᒥᐅᑕᕐᒧᑦ ᐊᒻᒪ ᐃᓚᒋᔭᐅᓪᓗᓂ ᓄᓇᕗ ᒐᕙᒪᖔᑕ ᐊᑎᓕᐅᖅᓯᒪᔪᖑᑎᖏᓐᓂᑦ ᐊᖏᖅᑕᐅᓯᒪᔪᑦ ᓄᓇᕗᒻᒥᐅ ᓇᖕᒥᓂᕆᔭᖕᒐᐅᓂᕐᖅᑕᐅᓪᓗᓂ ᐱᓕᕆᑎᑦᓯᓂᐅᔪᖅ ᑐᓂᔭᐅᑎᓪᓗᓂ.

“ᐊᓯᖏᑦ”: ᑐᑭᖃᖅᑐᖅ ᓇᖕᒥᓂᕆᔭᐅᔪᑦ, ᑭᒃᑯᑐᐃᓐᓇᑦ ᐅᕝᕙᓘᓐᓂᑦ ᑎᒥᐅᔪᑦ ᐊᑎᓕᐅᖅᓯᒪᖕᒋᑦᑐᑦ ᓄᓇᕗᑦ ᑐᙵᕕᒃᑯᓐᓂᑦ ᐅᕝᕙᓘᓐᓂᑦ ᓄᓇᕗᑦ ᒐᕙᒪᖔᓂᑦ ᐱᓕᕆᑎᑦᓯᓂᐅᔪᖅ ᑐᓂᔭᐅᑎᓪᓗᓂ.

“ᒥᑭᑦᑐᑦ ᐱᓕᕆᑎᑦᓯᓂᐅᔪᑦ”: ᐃᓚᖃᖅᑐᖅ ᐱᓕᕆᑎᑦᓯᓂᐅᔪᑦ ᑐᓂᔭᐅᓂᐅᔪᑦ ᐊᑭᖃᖅᑐᑦ ᐊᑯᓐᖓᓂᑦ $5,000 ᐊᒻᒪ $25,000, ᐊᒻᒪ ᐃᓚᖃᖕᒋᑦᑐᖅ ᓄᓇᕗᒻᒥᑦ ᐱᓕᕆᑎᑦᑎᓂᕐᒧᑦ ᐊᖓᔪᕐᕐᖅ (LCA) ᐱᓕᕆᑎᑦᓯᓂᐅᔪᑦ.

“ᐊᑕᐅᓯᑐᐊᕐᒧᑦ ᑐᓂᓯᓂᐅᔪᖅ”: ᑐᑭᓕᒃ ᑐᓂᓯᓂᐅᔪᖅ ᐱᓕᕆᑎᑦᑎᓂᐅᔪᒥᑦ ᐱᔪᒪᓂᖃᖕᒋᑐᒥᑦ ᐊᑭᑦᑐᕋᐅᑎᑎᑦᓯᖁᔨᓂᕐᒥᑦ ᐅᕝᕙᓘᓐᓂᑦ ᑐᒃᓯᕋᐅᑎᓂᑦ; ᐊᔾᔨᐅᖏᑦᑐᒥᑦ ᒪᓕᒋᐊᓕᖕᒥᑦ ᐊᑐᕆᐊᓕᒃ.

ᓇᐃᒡᓕᑎᖅᓯᒪᔪᑦ ᑐᑭᖏᑦ

ᐱᓕᕆᕝᕕᑦ

CGS	ᓄᓇᓕᖕᓂᑦ ᒐᕙᒪᒃᑯᖕᓂᓪᓗ ᐱᔾᔪᑦᔪᕐᕋᖅᑎᒃᑯᑦ
CH	ᐃᓕᕐᑯᓯᓕᕆᔨᒃᑯᑦ
EDT	ᐱᕙᓪᓕᐊᔪᓕᕆᔨᒃᑯᑦ ᐃᖏᕐᕋᔾᔪᓕᕆᔨᒃᑯᓪᓗ
EDU	ᐃᓕᖕᓂᐊᕐᓂᓕᕆᔨᒃᑯᑦ
EIA	ᒐᕙᒪᓕᕆᔨᒃᑯᑦ
ENV	ᐊᕙᑎᓕᕆᔨᒃᑯᑦ
FIN	ᑮᓇᐅᔭᓕᕆᔨᒃᑯᑦ
HR	ᐃᖃᓇᐃᔭᖅᑐᓕᕆᔨᒃᑯᑦ
HLTH	ᐋᖕᓂᐊᖃᕐᓇᖏᑦᑐᓕᕆᔨᒃᑯᑦ ᐃᓄᓕᕆᔨᒃᑯᓪᓗ
JUS	ᒪᓕᒐᓕᕆᔨᒃᑯᑦ

ᐱᓕᕆᑎᑦᓯᓂᐅᔪᑦ ᖃᓄᐃᑦᑑᓂᖏᑦ

AC	ᖃᖓᑕᓲᒃᑰᖅᑎᑦᑎᓂᖅ
AE	ᑎᑎᕋᐅᔭᕐᓂᖅ/ᓴᓇᔭᕆᐊᓕᓕᕆᓂᖅ
CON	ᓴᓇᓂᖅ
CS	ᖃᐅᔨᒋᐊᕐᓂᕐᒥᑦ ᐱᔾᔪᑦᔪᕐᕋᐅᑎᑦ
MC	ᒥᑭᑦᑐᑦ ᓴᓇᓂᐅᔪᑦ ᐅᓐᓕᓗᖕᓂᑦ ᐋᕿᒃᓯᒪᓂᕐᒧᑦ ᐱᔾᔪᑦᔪᕐᕋᐅᑎᑦ
PO	ᓂᐅᕕᕐᓂᕐᒧᑦ
SC	ᐱᔾᔪᑦᔪᕐᕋᐅᑎᓄᑦ ᐱᓕᕆᑎᑦᓯᓂᐅᔪᑦ

ᐱᓕᕆᑎᑦᓯᔾᔪᑎᑦ

IRFP	ᐱᕐᑯᔨᓂᖅ ᐱᔪᒪᓂᖅ ᑐᒃᓯᕐᕋᐅᑎᓂᑦ
IT	ᐱᕐᑯᔨᓂᖅ ᐊᑭᑦᑐᕐᕋᐅᑎᓂᕐᒥᑦ
PRFP	ᑭᒃᑯᓕᒫᓂᑦ ᐱᔪᒪᓂᖅ ᑐᒃᓯᕐᕋᐅᑎᓂᑦ
PT	ᑭᒃᑯᓕᒫᓂᑦ ᐊᑭᑦᑐᕐᕋᐅᑎᑎᑦᓯᓂᖅ
SA	ᐊᑕᐅᓯᑐᐊᕐᒧᑦ ᑐᓂᓯᓂᖅ ᐃᒡᓗᕐᔪᐊᕐᓂᑦ ᑎᑎᕋᐅᔭᕐᓂᖅ/ᓴᓇᔭᕆᐊᓕᓕᕆᓂᖅ
SE	ᐊᑕᐅᓯᑐᐊᕐᒧᑦ ᑐᓂᓯᓂᖅ ᑐᐊᕕᕐᓇᖅᑐᖅ
SS	ᐊᑕᐅᓯᑐᐊᕐᒧᑦ ᑐᓂᓯᓂᖅ
SV	ᐊᑕᐅᓯᑐᐊᖅ ᐱᕐᓱᑎᑖᖅᑎᑦᓯᔾᔪᑦ ᐅᓐᓕᓗᖕᓂᑦ ᓂᐅᕕᖅᑎ